NASIS

Nebraska Annual Social Indicators Survey





Bureau of Sociological ResearchDepartment of Sociology

P.O. Box 886102 • Lincoln, NE 68588-6102 402-472-3672 (local) • 800-480-4549 (toll free) bosr@unl.edu • http://bosr.unl.edu/NASIS

2014-2015 Nebraska Annual Social Indicators Survey

Bureau of Sociological Research

University of Nebraska-Lincoln

Project & Administrative Staff

Dr. Jolene Smyth, Director

Lindsey Witt-Swanson, Assistant Director

Ricky Hull, Project Manager

Julia Black, Project Manager

Kim Meiergerd, Project Manager

Quan Zhou, Project Manager

Joan Larson, Project Associate

Debra Predmore, Office Assistant

1

Contents

Introduction	3
Mode Selection	3
Design and Item Selection	3
Sampling Design	4
Experimental Design Treatment	4
Data Collection Process	4
Response Rate	5
Data-Entry Training, Supervision, and Quality Control	5
Processing of Completed Surveys	5
Data Cleaning	5
NASIS Sample Weights	6
Design Effects	6
Questions	6
Estimate of Sampling Error	9
Appendices	10
Appendix A: Cover Letters	10
First Mailing Cover Letter	10
Second Mailing Cover Letter	11
Appendix B: Survey Instrument (printed in black & white only)	12
Appendix C: Future Interest Research Form	24
Appendix D: Reminder Postcard	25
Appendix E: Experimental Designs	26
Appendix F: County Codes (All begin with "31")	27
Appendix G: 2014-2015 NASIS Variables and Descriptions	28
Appendix H: AAPOR Transparency Initiative Immediate Disclosure Items	35

2014-2015 NASIS METHODOLOGY REPORT

Introduction

This report presents a detailed account of the design and fielding of the 2014-2015 Nebraska Annual Social Indicators Survey (NASIS). Users of the 2014-2015 NASIS data will find it an important reference source for answers to questions about methodology.

The Nebraska Annual Social Indicators Survey was conceived as a vehicle both for producing current, topical information about Nebraskans (ages 19 and older) and also for monitoring change in quality of life. As in earlier surveys, NASIS 2014-2015 was a joint effort of the Department of Sociology at the University of Nebraska-Lincoln (UNL) and a variety of University and public agencies. While the final responsibility for the design and fielding of the survey rests with the Bureau of Sociological Research (BOSR), both the costs of the survey and its planning have been shared with the Department of Sociology at UNL as well as the researchers involved, which typically includes several state agencies, private non-profit agencies, and other university departments. Additional information concerning who funded specific questions in the 2014-2015 NASIS can be obtained by contacting BOSR.

Mode Selection

Historically, NASIS was administered as a telephone interview with adults (ages 19 and older) in households in Nebraska with a landline telephone. Due to rising costs associated with declining response rates for telephone surveys, the 2009-2010 NASIS was administered as a mail survey to Nebraska households. Each NASIS since, including the 2014-2015 NASIS, has been administered as a mail survey as well. BOSR has used the mail mode in other survey projects, where it has been an efficient and cost-effective method of data collection.

Design and Item Selection

Each Nebraska Annual Social Indicators Survey is designed to meet the data needs of a diverse group of researchers including UNL faculty and state agencies. In order to meet these needs, the instrument involves multiple stages of development. First, a set of "core" questions is developed. The majority of core items is repeated each year and cover basic demographic information, quality-of-life topics, and general sociological indicators. The core items are intended both to maintain continuity with previous years of NASIS and to provide information on issues of current importance and interest.

The next step in the development of the instrument is to incorporate a second set of questions to meet the data needs of the agencies and organizations purchasing space on the current survey. Interested public agencies and faculty members initially submit questions to be included in the survey. Aside from the core questions, all of those submitting questions are "buyers" (i.e., they contribute toward the cost of the survey in proportion to their data needs). As the questions from each buyer are submitted, they are formatted to fit in a mail survey. NASIS provides a cost-effective vehicle for collecting information about Nebraskans as clients purchase only the space needed to administer their items and are provided the use of the core items as part of their participation in NASIS.

After all buyer and core questions are developed, a draft mail survey is designed. A copy of the final, formatted mail survey can be found in Appendix B.

Sampling Design

In order to meet the research needs of several clients and increase the sample coverage, the sampling design of the 2014-2015 NASIS mail survey used a postal delivery sequence based sample of household addresses (ABS). The sample includes addresses for individuals and households who have an address according to the US Postal Service. Advantages to this type of sampling design include the ability to mail to all sampled addresses as well as very high coverage (98% for the United States (O'Muircheartaigh, 2012)). To maintain a probability sample, the adult (age 19 or older) in the household with the next birthday after July 1, 2015 was asked to complete the survey.

The sampling design for NASIS has adapted to changes in the survey field over time. Traditionally, the NASIS sample was drawn from a population of non-institutionalized persons in households with telephones who resided in the State of Nebraska during the survey period. Persons under 19 years of age, persons in custodial institutions, in group living quarters, on military bases, reservations, and transient visitors to the state were excluded from the sampling universe. Since its inception in 1977, NASIS used Random Digit Dialing (RDD) procedures to select survey respondents. In 2006, NASIS respondents were drawn from a directory-listed sample of telephone numbers—a change prompted by challenges in sampling related to the proliferation of cell-phone-only adults and increased costs of RDD on the scale of NASIS. In NASIS 2008-2009, the sample design consisted of three segments: (1) a traditional directory listed sample; (2) a sample of participants of the 2007 NASIS (i.e., panel); and (3) an oversample of four counties (Colfax, Dawson, Hall, and Scotts Bluff) in Nebraska with high proportions of Hispanic/Latino residents. In 2009-2010 and 2010-2011, the sampling design utilized was a directory listed address sample. An ABS sample has been used since NASIS 2011-2012.

The sample for the 2014-2015 NASIS was purchased from Survey Sampling International, LLC (SSI). A total 3,500 cases were provided to BOSR by SSI on August 6, 2015. These addresses were drawn throughout Nebraska with equal probability of selection. Known vacant addresses were excluded from the sampling frame. PO Boxes were only included in the sampling frame if there were the only delivery point for an address.

Experimental Design Treatment

BOSR added two experiments to the 2014-2015 NASIS survey to test response order effect and the effect of hand written versus printed signature on cover letters. Three questions were chosen to test the effects of stem and response option reversals. Additionally, the households in the sample were divided into two different groups to test the effect of a hand written versus printed signature on cover letters. The sample was randomly assigned to receive one of four question treatments and then within each treatment, half were assigned to receive the handwritten signature and half were assigned to receive the printed signature (see Appendix E).

Additional information concerning the methodological experiments included in the 2014-2015 NASIS can be obtained by contacting BOSR.

Data Collection Process

Data were collected between August 12, 2015 and October 20, 2015. Each survey packet contained a cover letter (Appendix A), survey booklet (Appendix B), a future research interest card (Appendix C), cash incentive of \$1, and large postage-paid business reply envelope. The survey contained 108 questions in 12 pages. A reminder postcard (Appendix D) was sent to all

non-responders in all treatment groups about one week after the group's initial mailing (August 18, 2015). In addition to the reminder postcard, a second survey packet (contents discussed above omitting the \$1 incentive) was sent to all remaining non-responders on September 2, 2015. All materials were in English. A total of 1143 completed/partially completed surveys were received and processed by BOSR through October 20, 2015.

Response Rate

A total of 1143 adults returned the 2014-2015 NASIS mail survey. The response rate of 32.7% was calculated using the American Association for Public Opinion Research's (AAPOR) standard definition for Response Rate 2, which divides total completed and partially completed surveys by the total sample size. Of the 3,500 addresses sampled, 8.5% (n=297) were undeliverable addresses, and 57.8% (n=2022) were unknown/non-response. Refusals (e.g., blank survey returned; letter, phone call, or e-mail stating refusal to participate) and refused mail were obtained from 1.0% (n=35) of the sample.

Data-Entry Training, Supervision, and Quality Control

Data entry was completed by professional data-entry staff. Many of the data-entry workers had previous experience in data entry using Epi Info 6 on other mail survey projects. The data-entry staff was supervised by permanent BOSR project staff.

Data entry was completed in two steps. First, one data-entry worker would enter responses from a single survey. Second, another data-entry worker would re-key the survey and be alerted to any discrepancies with the first entry. Supervisory staff members were available to answer questions about discrepancies or illegible responses. The data-entry staff is paid by the hour, not by the number of surveys entered. This method of payment is used so that we can ensure the high quality of the data collected by our staff.

Processing of Completed Surveys

The data were collected from August 12, 2015 to October 20, 2015. Completed surveys were returned by a total of 1143 respondents. As previously mentioned, surveys were data-entered using Epi Info 6 software with data saved on a networked file server. Each day, automatic backups were made of all directories containing information relevant to the survey. Some openended information, such as the county codes, were assigned numeric codes by the BOSR staff and also merged with the remainder of the data. The county codes are listed in Appendix F.

Data Cleaning

The data are recorded and stored on a secure server located within the Sociology Department at UNL. The Statistical Package for the Social Sciences (SPSS) software package was used to process and document the dataset. The first step in data cleaning was to run frequency distributions on each of the variables in the survey. The second step was to generate variable and value labels (attempts were made to match the variable names and values for core items that appeared in previous NASIS administration periods). The final step in data cleaning was to recode all open-ended "other" responses on core variables and check for out-of-range values on all survey items. Recoding was done to correct for the most obvious errors/inconsistencies in the data.

Since the data collected contains information specific to the topic, additional decisions related to cleaning and recoding of the data will be left to the client to ensure final data quality. It should be noted, too, that due to the nature of mail surveys, respondents do not always follow the

instructions for skip patterns within the survey. Inconsistencies, which are common in mail surveys, will still exist in the data due to item non-response.

The cleaned, coded data were stored in an SPSS system file. A list of all variables in the archive file and the variable names used in the SPSS system file for each variable are included in Appendix G. Datasets for users involving subsets of items in the file were generated by selecting the appropriate items from this main file.

The most economical and flexible manner to use the NASIS data is by using the SPSS for Windows software program. It is also possible to produce a dataset for SAS, among other possible data formats. Any additional needs or questions concerning the NASIS dataset should be directed to the Bureau of Sociological Research.

NASIS Sample Weights

The data were weighted in three ways to account for the within household probability of selection, nonresponse, and population characteristics. First, data were weighted by the number of adults living in the household (Hwat) in order to adjust for within-household selection probability. Then, the data were weighted for nonresponse by state region (reg_wt). Please refer to Figure 1 for a description of the regions. Lastly, poststratification weights were applied based on age (age_grp2), gender (sexr) and state region (reg_wt) in order for the data to more closely resemble the population. Tables 1 and 2 display 2010 Census population data and NASIS weighted and unweighted frequencies both with and without the design effect taken into account. The final weight in the dataset is called Pweight.

Design Effects

Since the 2014-2015 NASIS used simple random sampling, there is no loss in precision due to the sampling design. The design effect due to weighting adjustments is 1.44, which represents the loss in statistical efficiency that results from unequal weights¹. Appropriate adjustments need to be incorporated into statistical tests when using NASIS 2014-2015 data. See Estimate of Sampling Error section starting on page 9.

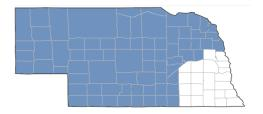
Questions

Any questions regarding this report or the data collected can be directed to the Bureau of Sociological Research at the University of Nebraska-Lincoln by calling (402) 472-3672 or by sending an e-mail to bosr@unl.edu.

Bureau of Sociological Research 2014-2015 NASIS Methodology Report

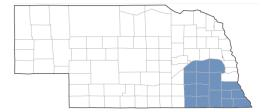
The formula used is: $1 + cv^2(w) = \frac{n(\sum_{i=1}^{n} w_i^2)}{(\sum_{i=1}^{n} w_i)^2}$

Figure 1 Definitions of Regions



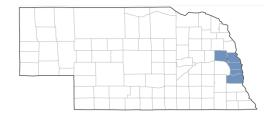
Central and West

Ochti ai ai	14 11000	
Adams	Dundy	Loup
Antelope	Franklin	McPherson
Arthur	Frontier	Madison
Banner	Furnas	Merrick
Blaine	Garden	Morrill
Boone	Garfield	Nance
Box Butte	Gosper	Nuckolls
Boyd	Grant	Perkins
Brown	Greeley	Phelps
Buffalo	Hall	Pierce
Burt	Hamilton	Platte
Cedar	Harlan	Red Willow
Chase	Hayes	Rock
Cherry	Hitchcock	Scotts Bluff
Cheyenne	Holt	Sheridan
Clay	Hooker	Sherman
Colfax	Howard	Sioux
Cuming	Kearney	Stanton
Custer	Keith	Thomas
Dakota	Keya Paha	Thurston
Dawes	Kimball	Valley
Dawson	Knox	Wayne
Deuel	Lincoln	Webster
Dixon	Logan	



Southeast Butler

Butler	Nemaha	Saline
Fillmore	Otoe	Saunders
Gage	Pawnee	Seward
Jefferson	Polk	Thayer
Johnson	Richardson	York
Lancaster		



Midland

Cass Dodge Douglas Sarpy Washington

TABLE 1
REPRESENTATIVENESS OF 2014-2015 NASIS SAMPLE BY REGION OF STATE (Percentage Distribution by Region)

REGION	BASED ON 2010 CENSUS ESTIMATES	NASIS, UNWEIGHTED	NASIS, WEIGHTED BY PWEIGHT
Central and West	34.2%	33.1%	34.2%
Midland (Omaha Area)	39.9%	39.6%	39.9%
Southeast	25.9%	27.3%	25.9%
TOTAL	100%	100%	100%

TABLE 2
REPRESENTATIVENESS OF 2014-2015 NASIS SAMPLE BY AGE AND SEX
(Percentage Distribution in Age and Sex Categories)

CATEGORY	BASED ON 2010 CENSUS ESTIMATE	NASIS, UNWEIGHTED	NASIS, WEIGHTED BY PWEIGHT
AGE:			
19 - 49	56.0%	35.7%	56.1%
50 - 64	25.6%	33.3%	25.4%
65+	18.4%	31.0%	18.5%
SEX:			
Males	49.1%	40.2%	49.0%
Females	50.9%	59.8%	51.0%
TOTAL	100%	100%	100%

Estimate of Sampling Error

The 2014-2015 NASIS sample is a simple random sample of households in the state. Because the data were weighted to account for within household selection, nonresponse, and population characteristics, the estimates of the sampling error are not straightforward. Table 3 presents margins of sampling error for some of the most likely sample sizes *not* taking the design effect from weighting into account. Exact margins of error for alternative specifications of sample size and reported percentages can be easily computed by using the following formula for the 95% confidence level:

Margin of error = 1.96 * square root (p(1-p)/n)
p = the expected proportion selecting the answer
n = number of responses

TABLE 3
APPROXIMATE MARGINS OF ERROR OF PERCENTAGES BY SELECTED SAMPLE SIZE
NOT ACCOUNTING FOR DESIGN EFFECT (Expressed in Percentages)*

	Full	75%	50%	33.3%	25%	10%
	Sample	Sample	Sample	Sample	Sample	Sample
Reported Percentage	N=1143	N=857	N=571	N=381	N=286	N=114
50	2.90%	3.35%	4.10%	5.02%	5.79%	9.18%
40 or 60	2.84%	3.28%	4.02%	4.92%	5.68%	8.99%
30 or 70	2.66%	3.07%	3.76%	4.60%	5.31%	8.41%
20 or 80	2.32%	2.68%	3.28%	4.02%	4.64%	7.34%
10 or 90	1.74%	2.01%	2.46%	3.01%	3.48%	5.51%
5 or 95	1.26%	1.46%	1.79%	2.19%	2.53%	4.00%

When accounting for design effects due to weighting, the adjusted sampling error will be increased as is shown when comparing Table 3 to Table 4 where the design effect is incorporated:

Margin of error = square root (deff) * 1.96 * square root (p(1-p)/n) deff = design effects p = the expected proportion selecting the answer n = number of responses

TABLE 4
APPROXIMATE MARGINS OF ERROR OF PERCENTAGES BY SELECTED SAMPLE SIZE
ACCOUNTING FOR THE DESIGN EFFECT (Expressed in Percentages)*

	Full	75%	50%	33.3%	25%	10%
	Sample	Sample	Sample	Sample	Sample	Sample
Reported Percentage	N=1143	N=857	N=571	N=381	N=286	N=114
50	3.48%	4.02%	4.92%	6.02%	6.95%	11.01%
40 or 60	3.41%	3.94%	4.82%	5.90%	6.81%	10.79%
30 or 70	3.19%	3.68%	4.51%	5.52%	6.37%	10.09%
20 or 80	2.78%	3.21%	3.94%	4.82%	5.56%	8.81%
10 or 90	2.09%	2.41%	2.95%	3.61%	4.17%	6.61%
5 or 95	1.52%	1.75%	2.15%	2.63%	3.03%	4.80%

^{* 95%} confidence interval states that in 95 out of 100 samples drawn using the same sample size and design, the interval will contain the population value.

Appendices Appendix A: Cover Letters

First Mailing Cover Letter



BUREAU OF SOCIOLOGICAL RESEARCH

Date

Nebraska Resident «Street» «Apt» «City», «STATE_ABBR» «ZIP»-«ZIP4»

Dear Nebraska Resident,

I am writing to ask for your help getting responses to the enclosed Nebraska Annual Social Indicators Survey. Researchers at UNL and the state have pooled resources to do this survey of Nebraskans. Working together helps us do our research with limited resources. It also reduces the number of surveys we ask people to do.

We rely on the kindness of people like you to make the survey work. Please have the adult age 19 or older in your household who will have the next birthday after July 1st 2015 do the survey. This will help us make sure we hear from all different types of Nebraskans.

The results will help researchers working in a variety of fields including:

- Nebraska state government agencies
- Non-profit organizations
- Academic institutions

The survey should only take about 10-15 minutes to complete. Your participation is voluntary and all responses will be kept confidential.

I am happy to answer any questions you have about this survey. I can be reached by telephone at 1-800-480-4549 or by email at bosn@unl.edu. This study has been reviewed and approved by the UNL Institutional Review Board (IRB# 20150615349EX). If you have questions about your rights as a participant, you may contact them at 402-472-6965.

We have enclosed a small token of appreciation to thank you for your help. We truly appreciate it.

Sincerely,

Jolene Smyth

Director, Bureau of Sociological Research University of Nebraska-Lincoln

301 Benton Hall / P.O. Box 886102 / Lincoln, NE 68588-6102 / (402)472-3672 / 1-800-480-4549 / bosr@unl.edu



BUREAU OF SOCIOLOGICAL RESEARCH

Date

Nebraska Resident «Addy1» «Addy2» «City», «STATE_ABBR» «ZIP»-«ZIP4»

Dear Nebraska Resident,

A few weeks ago we sent a letter asking a member of your household to complete the 2015 Nebraska Annual Social Indicators Survey (NASIS). We are writing again because we have not yet received your household's response.

The NASIS has been conducted for 35 years. In that time, it has been used to better serve the people of Nebraska. It has also contributed to important advances in many areas of research. Results have been presented at national conferences and published in scientific journal articles. Some have even been covered in the national news. A lot of good has come from NASIS over the years.

We hope to continue this tradition of excellent research and service. But the success of the 2015 NASIS depends on the kindness and generosity of people like you. It is only by hearing from nearly everyone in the sample that we can be sure the results truly represent the people of Nebraska. We hope the adult age 19 or older in your household who will have the next birthday after July 1st 2015 will complete the questionnaire soon.

The survey should only take 10-15 minutes to complete. Your participation is voluntary, but will help out a great deal. All responses will be kept completely confidential.

You can reach me at 1-800-480-4589 or by email at bosn@unl.edu with any questions. I am happy to answer them. If you have questions about your rights as a participant in this or any study conducted at UNL, you may contact the UNL Institutional Review Board at 402-472-6965. This study has been reviewed and approved by them (IRB# 20150615349EX).

Thank you for helping us make the 2015 NASIS a success.

Sincerely,

Jolene Smyth

Director, Bureau of Sociological Research

University of Nebraska-Lincoln

301 Benton Hall / P.O. Box 886102 / Lincoln, NE 68588-6102 / (402)472-3672 / 1-800-480-4549 / bosr@unl.edu

«Sample_ID»

NASIS 2015

Nebraska Annual Social Indicators Survey

Bureau of Sociological Research University of Nebraska-Lincoln











We need your help to learn about how Nebraskans think, feel, and live.

Researchers from the University of Nebraska and across the state are counting on your help to learn about a variety of issues. Your responses will help shape program and policy development in Nebraska now and into the future.

Life in Nebraska	7. Have you experienced water shortages or water use restrictions in the last 4 years?
1. Overall, how satisfied or dissatisfied are you with living in Nebraska? Very satisfied Somewhat satisfied Neutral	Yes, including major damage to my property or major harm Yes, but with no major damage to my property or major harm No
Somewhat dissatisfied Very dissatisfied Very dissatisfied 2. All in all, do you think things in Nebraska are generally headed in the right direction or the wrong direction? Right direction Wrong direction Unsure	8. Have you experienced problems with flooding from a stream or river in the last 4 years? Yes, including major damage to my property or major harm Yes, but with no major damage to my property or major harm No
3. All in all, do you think things in the country as a whole are generally headed in the right direction or wrong direction? O Right direction O Wrong direction O Unsure	9. How confident are you that your region is prepared to handle an extended drought? Extremely confident Confident Somewhat confident Not very confident Not at all confident Don't know
Nebraska Department of Natural Resources	10. How confident are you that your region is
4. How urgent are water quantity issues in Nebraska? Extremely urgent Urgent Somewhat urgent Not very urgent Not at all urgent Don't know 5. How familiar or unfamiliar are you with the	prepared to handle a flood? Extremely confident Confident Somewhat confident Not very confident Not at all confident Don't know 11. How satisfied or dissatisfied are you with the way regional planning balances water supplies and
Nebraska Department of Natural Resources? Very familiar Somewhat familiar Neither familiar nor unfamiliar Somewhat unfamiliar Very unfamiliar	uses? Very satisfied Somewhat satisfied Neither satisfied nor dissatisfied Somewhat dissatisfied Very dissatisfied
6. How much do you agree or disagree with the following statement: I have confidence in the Nebraska Department of Natural Resources to responsibly manage Nebraska's water. Strongly agree Agree Neither agree nor disagree Disagree Strongly disagree Don't know	Don't know 12. How familiar or unfamiliar are you with Nebraska's locally-driven, state-supported water planning process led by local Natural Resources Districts and the Nebraska Department of Natural Resources? Very familiar Somewhat familiar Neither familiar nor unfamiliar Somewhat unfamiliar Very unfamiliar

13. How interested are you in learning more about Nebraska's water planning process led by your local Natural Resources District and the Nebraska Department of Natural Resources? Extremely interested Interested Somewhat interested Not very interested Not at all interested	18. How would you describe the opportunities for positive community involvement available to youth in your community? Very adequate opportunities Somewhat adequate opportunities Somewhat inadequate opportunities Very inadequate opportunities Don't know 19. How many youths in your community participate
4-H, Youth and Community For the next set of questions, please think about the youth who live in your community.	in positive community involvement? A great deal Some Few
14. Overall, how committed are youth in your community to making positive community contributions? Very committed Somewhat committed Slightly committed Not at all committed	O Very few O Don't know 20. How familiar or unfamiliar are you with your local 4-H program? O Very familiar O Somewhat familiar
Don't know 15. Overall, how committed are youth in your community to creating positive futures for themselves?	 Somewhat unfamiliar Very unfamiliar How involved is your local 4-H program in partnerships with other youth programs and
Very committed Somewhat committed Slightly committed Not at all committed Don't know	educational services in your community? O Very involved O Somewhat involved O Not very involved O Not at all involved O Don't know
16. How many youths in your community have positive role models in their lives? A great deal Some Few Very few Don't know 17. Who are the role models youth have in your	22. How valuable do you believe the 4-H program is for youths in your community? Very valuable Somewhat valuable Not very valuable Not at all valuable Don't Know
community? (Check all that apply) Parents	23. Are any of the following programs available in your community for youth?
Family members other than parents Teachers/coaches	Yes No Don't Know
Club leaders	a. Athletic Programs O O
Police officers	b. After-school clubs O O O c. Youth O O
	d. Other, specify:

24. In your opinion, how important is it to have the following	ng programs av	ailable for you	th?	
	Not at all	Not very	Somewhat	Very
	important	important	important	important
a. Athletic Programs	0	0	0	0
b. After-school clubs	0	0	0	0
c. Youth clubs/organizations	Ö	Ö	Ö	Ō
d. Other, specify:	0	0	0	0
	24 140			
Science Opinions		best describes	the <u>measles</u> va the result?	ccine, what
25. How curious are you about the world?			ects the child's l	
Very curious	O TI	he vaccine harn	ns the child's he	alth
O Somewhat curious			n't make much	difference to
A little curious	th	ne child's health	1	
Not curious at all	O D	on't know		
26. How much do you think you are a science kind of	22 41141			
26. How much do you think you are a science kind of person?			how much do y you consult for	
I am totally a science kind of person	_	care needs?	you consult for	moscor your
I am somewhat of a science kind of person	O I1	trust my doctor	a lot	
I am a little bit of a science kind of person	Ŏ I1	trust my doctor	some	
I am not a science kind of person at all		trust my doctor		
	O 10	do not trust my	doctor at all	
27. How much do you like science?	0.1	do not have a re	andar dastar	
O I like it a lot	0 10	uo not nave a re	egular doctor	
O I like it some	33. How m	uch do vou wo	rry about gettin	g a "life
O I like it a little	threate	ning" disease t	hat can spread	?
O I do not like it at all	_	worry a lot	•	
28. How much does science help you make decisions	O 11	worry some		
that affect your body?	O 11	worry a little		
O Alot	0 10	do not worry at	all	
O Some	3/ Howin	nterested are v	ou in learning n	nore about
O A little		crobes and hum		nore about
○ Not at all	_	ery interested		
O Don't know	O \$6	omewhat intere	ested	
O Bon Chilon	O A	little interested	d	
Mandana and Harabib	O N	ot at all interes	ted	
Vaccines and Health	ar			
29. How important do you think it is that children be			ou in learning m d foods and hun	
vaccinated?		ery interested	a roous and num	nan neath.
O Very important		omewhat inter	ested	
Somewhat important	_	little interested		
A little important		ot at all interes		
Not at all important				
30. If all children were to receive vaccines, what			ou in learning m	ore about
option best describes the result?		es and human h	ealth?	
Fewer people will get sick	O V	ery interested		
O The same number of people will get sick		omewhat intere		
O More people will get sick	_	little interested		
	O N	ot at all interes	ted	
O Don't know				

Chil	ldca	are in Your Community						
37. I	0	ou currently have a child or children in a child care pro Yes → Go to Question #38 No → Go to Question #40	gram?					
		No 7 do to Question #40						
		tatements below are about child care in your commu	nity. Plea	se indicat	e whether	r or not e	ach of thei	n is
τ	rue	for you.			No	Somew	hat	Yes
	a.	I have had difficulty finding the child care I want.			O	O	/IIGL	Ö
	b.	There are good choices for child care where I live.			0	0		0
		In my neighborhood, child care is hard to find.			0	0		0
		When I selected this program, I had more than one op			Ö	0		0
		In choosing child care, I have felt I had to take whatev		_	0	0		Ó
		For my child care arrangement, transportation is a big My child care is too far from home.	problem	1.	000	0		0
		Getting to work is a long commute.			ŏ	8		0
		I have difficulty paying for child care .			ŏ	ŏ		ŏ
		I would be willing to pay more than I do for the care I	have.		0	8		0
		The cost of child care prevents me from getting the ki		t.	0	0		0
20 V	Nou	vould like to learn about your view of your child care p	vooram	Diazea la	tus know	how ofte	an vour chi	ld'e
		ram does the following. (<i>Please check one response p</i>			Lus Kilow	now one	en your cin	iu s
					Some-			Not
	-	My child's caregiver/teacher is happy to see my	Never	Rarely	times	Often	Always	Sure
		child.	0	0	0	0	0	0
	D.	The caregiver/teacher is warm and affectionate toward my child.	0	0	0	0	0	0
	C.	My child gets a lot of individual attention.	0	0	0	0	0	0
	d.	There are lots of creative activities going on in the classroom.	0	0	0	0	0	0
	e.	It is an interesting place for my child.	0	0	0	0	0	0
	f.	There are plenty of toys, books, pictures, and music for my child in the classroom.	0	0	0	0	0	0
	g.	My child's caregiver/teacher knows a lot about children.	0	0	0	0	0	0
	h.	My child's caregiver/teacher and I share information.	0	0	0	0	0	0
	i.	I feel welcomed by my child's caregiver/teacher.	0	0	0	0	0	0
	j.	I am free to drop in the classroom whenever I want.	0	0	0	0	0	0
	k.	My child feels safe and secure.	0	0	0	0	0	0
	I.	My child is happy in this program.	0	0	0	0	0	0
		There are too many children being cared for at the same time.	0	0	0	0	0	0
	n.	My child's caregiver/teacher needs more help with the children in the classroom.	0	0	0	0	0	0
	0.	The children seem out of control.	0	0	0	0	0	0
	p.	The program's facilities are not clean.	0	0	0	0	0	0

	40 H
Gay and Lesbian Issues	48. How well do you think the Supreme Court's decision reflects what the majority of Nebraskans
40. How would you describe your feelings toward gay	think about same-sex marriage?
men and lesbians?	O Very well
O Very favorable	O Well
O Favorable	O Not well
Neither favorable nor unfavorable	○ Not at all
O Unfavorable	
O Very unfavorable	49. Do you favor or oppose laws that allow business
O 12.7 2212.2	owners to deny services to gay men or lesbians
41. Do you favor or oppose allowing gay and lesbian	based on the owner's religious beliefs?
couples to legally marry?	O Favor
O Favor	○ Oppose
Favor civil unions only	FO Why do you force or among love that allow
Oppose	50. Why do you favor or oppose laws that allow
.	business owners to deny services to gay men or
42. Do you favor or oppose allowing gay and lesbian	lesbians based on the owner's religious beliefs?
couples to adopt children?	
O Favor	
Oppose	
43. Do you favor or oppose laws to protect gay men	
and lesbians from housing discrimination?	
O Favor	
O Oppose	
44. Do you favor or oppose laws to protect gay men	
and lesbians from job discrimination?	Criminal Justice System
O Favor	SAR ALLE A CALL AND INC.
O Oppose	51. Do you think the rate of crime in the <u>United States</u>
	seems to be increasing, about the same, or decreasing?
45. How often would you say you talk to your family	O Increasing
members, relatives, neighbors, coworkers, or close	O About the same
friends about gay and lesbian issues?	O Decreasing
O Very often	O Decreasing
O Often O Sometimes	52. Do you think the rate of crime in your area seems
- Joineannes	to be increasing, about the same, or decreasing?
O Never	O Increasing
45 11	About the same
46. Have you heard or read about the June 2015	O Decreasing
Supreme Court ruling concerning same-sex	
marriage? O Yes	53. How angry do you feel when you think about
O No	crime in this country?
○ No	O Very angry
47. In June 2015, the Supreme Court ruled that gay	O Fairly angry
and lesbian couples can legally marry in all states.	O Somewhat angry
How well do you think the Supreme Court's	O Not at all angry
decision reflects what the majority of <u>Americans</u>	54. How angry do you feel when you think about
think about same-sex marriage?	crime in your community?
Very well	O Very angry
O Well	O Fairly angry
O Not well	O Somewhat angry
O Not at all	O Not at all angry
HOUGE OIL	-

55. F	low	confident are you that:								
			Not a confi			what ident		stly ident		ery ident
	a. The criminal justice system can reduce crime		C)	(0		0)
	b.	The criminal justice system can reduce drug use	C)	()	()	(5
	C.	The police can protect you from violent crimes like assault	C)	()
	d.	The police can protect you from property crimes like theft	C)	()	()	(
56. H	low	fair is the justice system in its:								
			Not a			what ir	Most	ly fair	Ven	y fair
	a.	Treatment of people accused of committing crime	C)	()	()	()
	b.	Treatment of people victimized by crime	C)	()	()	()
	C.	Use of prison sentences for people found guilty of committing a crime	C)	(()	()
	d.	Use of the death penalty	C)	0		()	0	
57. H	low	often do you personally worry about:								
			Ne	ver	Ra	rely	Some	times		nost /ays
		Walking alone at night	0		0		0		0	
		Being the victim of identity theft	0		O		0		0	
		Your residence being broken into	0		0		0		0	
		Getting robbed	C)))	()
		Being raped or sexually attacked	C)	o o		o o		0	
		Getting murdered	C		0		0		0	
	g.	Someone in my family becoming a victim of a crime	C)	()	()	()
58. We are interested in knowing how often people read the			newsna	ner and	lwatch	differe	ent kind	ls of TV	nrogra	ms
		many days in an average week do you:	icwspa	per and	waten	unicit	ene kine	13 UI I V	progra	1113.
		,, ,	0							7
			days	1	2	3	4	5	6	days
	a.	Read a print newspaper	0	0	0	0	0	0	0	0
	b.	Read or watch news on the internet	0	0	0	0	0	0	0	0
	c.	Listen to news on the radio	0	0	0	0	0	0	0	0
	d.	Watch local TV news	0	0	0	0	0	0	0	0
	e.	Watch national network TV news on ABC, CBS, or NBC	0	0	0	0	0	0	0	0
	f.	Watch national cable TV news, like CNN, FOX, or MSNBC	0	0	0	0	0	0	0	0
	g.	Watch a non-fictional program about crime, like those on A&E or the Discovery Channel	0	0	0	0	0	0	0	0
	h.	Watch a reality program about crime, like COPS or America's Most Wanted	0	0	0	0	0	0	0	0
	i.	Watch a fictional program about crime, like Law & Order or NCIS	0	0	0	0	0	0	0	0

59. How reliable is:						
			Not all all reliable	Somewhat reliable	Mostly reliable	Very reliable
a. The media as a source of info	rmation a	bout crime	0	0	0	0
b. The government as a source of crime	of informa	tion about	0	0	0	0
On the policy of policy o	ibility of p		hich do you thi	nk is the best p	enalty for mu	urder?
About Your Household				r spouse or par t-time, go to so		
61. Please indicate if each of the follow is true or false.	ing state	ments False	Wo	g else? (Check rking full-time rking part-time	(35 hours or n	nore)
a. There are 25 or more books in your home right now. b. There is a variety of magazines and other reading materials in your home.	0	0	vac Une Ret In s	a job, but not ation, strike) employed, laid aired chool eping house		
62. Have you or has anyone in your ho attended the University of Nebrask Yes No No 63. Have you, or has a person close to victim of any crime in the last 12 m	ka-Lincoln you, been	?	Oth	abled er, specify: yourself, how in your housel adults (age 19	nold?	nge 19 and
victini di any crime in the last 12 m	Yes	No	ш	addits (age 15	una oraci y	
a. You	0	0		y children ages		
b. A person close to you	0	0	a. 5 an	ite "0" if none. d younger live i		\Box
64. What is your current marital or rela	ationship		household? b. 6 to 12 live in your household?			
Married Married, living apart Not married, but living with a	partner		c. 13 to	o 18 live in your	household?	
(cohabiting) Never married Divorced			68. Were you foreign o		ska, another s	state, or a
○ Widowed ○ Separated	iestion # 6	Ь		ther state eign country		

69. Are you still living in the same residence as you were 2 years ago? Yes No 70. Do you live on a farm, in open country but not on a farm, or in a town or city?	75. During the past 12 months, how much difficulty have you had paying your bills? A great deal of difficulty Quite a bit of difficulty Some difficulty A little difficulty No difficulty at all
Farm Open country, but not a farm Town or city 71. How many years have you lived in this Nebraska county? (Please enter "0" if less than 1 year.) year(s)	76. Think again over the past 12 months. Generally, at the end of each month did you end up with:
72. Do you or some member of your household own your home outright, buying it, or renting? Own outright Buying (paying a mortgage) Renting Provided as part of job/wages Other, specify:	77. Overall, how satisfied or dissatisfied are you with your current financial situation? Very satisfied Satisfied Neutral Dissatisfied Very dissatisfied
73. Which of the following comes closest to the kind of housing unit you now live in? Detached single family house Mobile home Townhouse/Condominium Apartment/Duplex Other, specify:	78. What about your financial prospects? Do you feel that you are better off this year than you were two years ago at this time, about the same, or worse off? Better Same Worse The following statements concern your family's financial situation. For each statement, please indicate
Finances	how much you agree or disagree.
74. Please indicate the category that describes your total family income in the last 12 months. Under \$5,000 \$5,000 to \$9,999 \$10,000 to \$14,999 \$15,000 to \$19,999 \$20,000 to \$24,999 \$25,000 to \$29,999 \$30,000 to \$39,999 \$40,000 to \$49,999 \$50,000 to \$59,999 \$50,000 to \$74,999 \$75,000 to \$99,999 \$100,000 or more	79. My family has enough money to afford the kind of home we need. Strongly agree Agree Disagree Strongly disagree Don't know 80. We have enough money to afford the kind of clothing we need. Strongly agree Agree Disagree Strongly disagree Strongly disagree Don't know

01 We have enough money to offerd the kind of food	
We have enough money to afford the kind of food we need.	About Yourself
O Strongly agree	
O Agree	84. Are you:
O Disagree	O Male
 Strongly disagree 	○ Female
O Don't know	85. Do you think of yourself as: Heterosexual/straight
82. We have enough money to afford the kind of	O Homosexual/gay or lesbian
medical care we need.	○ Bisexual
○ Strongly agree	 Something else
O Agree	○ Not sure
O Disagree	
 Strongly disagree 	86. As far as you know, are any of your immediate
O Don't know	family members, relatives, neighbors, co-workers,
O DON'T KNOW	or close friends, gay, lesbian, or bisexual? Yes
- 1- "	O No
Personal Feelings	0 110
83. Now we have some statements about how you	87. Do you consider yourself to be Hispanic or
might have felt during the past week. Below,	Latino/a?
please indicate the number of days in the past	○ Yes
week, including today, that:	○ No
a. You felt sad. days (0-7)	88. What race or races do you consider yourself to be?
a. Tou lett sau.	(Check all that apply)
b. You felt hopeful about the future. days (0-7)	White (Caucasian)
	Black or African American
c. You felt you were as good as other people days (0-7)	Asian
other people.	American Indian or Alaska Native
d. You felt bothered by things that usually don't bother you.	Native Hawaiian or Other Pacific Islander
	Other specify:
e. You felt lonely. days (0-7)	
f. You had trouble keeping your days (0-7)	
mind on what you were doing.	89. Would you say that your overall health and well-
g. You felt that everything you did was an effort. days (0-7)	being is excellent, good, fair or poor?
was allellort.	○ Excellent ○ Good
h. You felt fearful. days (0-7)	O Fair
	O Poor
i. You talked less than usual. days (0-7)	O 1001
j. You felt depressed. days (0-7)	90. Do you smoke cigarettes? Yes
k. You did not feel like eating; your	○ No
appetite was poor.	01 Wish accorded to the Fundish language becomes the
You felt that you could not shake	91. With regard to the English language, how well do you understand it when it is spoken to you?
off the blues even with the help of days (0-7)	O Very well
family or friends.	O Well
m. Your sleep was restless. days (0-7)	O Not well
	O Not at all
n. You could not get "going." days (0-7)	

92. With regard to the English language, how well do	98. In general, how would you describe your political
you read it?	views?
O Very well	O Very liberal
O Well	O Liberal
O Not well	O Middle-of-the-road
○ Not at all	O Conservative
93. With regard to the English language, how well do	Other, specify:
you write it?	
O Very well	99. In general, what do you consider yourself
O Well	politically?
Not well Not at all	O Democrat
O NOCAL AII	Republican Independent
94. What is the highest degree you have attained?	Other, specify:
O No diploma	O other, specify.
○ High School Diploma/GED	
 Some college, but no degree 	100. Who did you vote for in the 2012 Presidential
 Technical/Associate/Junior College (2 yr, LPN) 	Election?
 Bachelor's Degree (4 yr, BA, BS, RN) 	O Obama
 Graduate Degree (Masters, PhD, Law, 	O Romney
Medicine)	O Other, Specify:
95. Do you typically work full-time, part-time, go to school, keep house, or something else? (Check all	O Did not vote
that apply)	101. Do you consider yourself to be Protestant,
Working full-time (35 hours or more)	Catholic, Jewish, Muslim, or something else?
■ Working part-time	O Protestant
Have a job, but not at work (due to illness,	Catholic
vacation, strike)	O Jewish
Unemployed, laid off, looking for	O Muslim Go to
work	O None (no religion) #103
Retired	Other, specify:
In school Go to	
Keeping house #98	
Disabled	102. Within the Protestant faith, do you consider
Other, specify:	yourself to be:
	O Evangelical
	O Fundamentalist Protestant
96. How satisfied or dissatisfied are you with your	O Mainline Protestant
iob?	O Liberal Protestant
O Very satisfied	O Other, Specify:
O Satisfied	
○ Neutral	103. Would you describe yourself as a born-again
O Dissatisfied	Christian?
Very dissatisfied	O Yes
	O No
97. During the average week, how many hours do you	
usually work, NOT including the time to you travel	
to and from work? (In the box below, write the	
total hours worked including any second jobs.)	
average total hours per week	

104. How often do you attend religious services? Several times a week Once a week Nearly every week About once a month Several times a year About once a year Less than once a year Never	108. Please use the space below to provide any comments or feedback.
105. In general, how much do your religious or spiritual beliefs influence your daily life? Very much Quite a bit Some A little None Doesn't apply, not religious or spiritual	
106. In what year were you born? 1 9 107. What is your current zip code?	

Thank you!

That completes our questions. We greatly appreciate the time you have taken to complete this survey. For your convenience, please use the postage-paid return envelope included in your survey packet to return your questionnaire to the Bureau of Sociological Research.

Questions or requests from this survey can be directed to:
Bureau of Sociological Research
University of Nebraska-Lincoln
301 Benton Hall
PO Box 886102
Lincoln, NE 68588-6102

Phone: 1-800-480-4549 (toll free) E-mail: bosr@unl.edu

Appendix C: Future Interest Research Form

Front:



Future Research Interest

NASIS 2015 Nebraska Annual Social Indicators Survey We are in the process of putting together a list of people who are willing to be contacted in the future to be a part of other social research projects. Would you be interested in being contacted with more information?

Would you be willing to be contacted again by researchers at the University of Nebraska-Lincoln to participate in future research? ○ Yes ○ No → Flip over for return instructions	3. What is your telephone number, including area code, that would be the best number for us to call? Phone: () O N/A, no phone at this time
Great! Please tell us a little about yourself, so we know who to ask for and how best to contact you in the future. Be assured that your contact information will not be disclosed nor used for any purpose other than to contact you about future research studies.	4. What is your email address?@
2. What is your name?	What is the best way to contact you about future research studies?
First name:	O Mail
Last name:	O Phone

Back:

Thank you!

Please use the small, postage-paid envelope enclosed in your survey packet to return this card to the Bureau of Sociological Research (BOSR) separately from your survey.

Any questions or inquires about NASIS 2015 or future research can be directed to:

Bureau of Sociological Research University of Nebraska-Lincoln

P.O. Box 886102, Lincoln, NE 68588-6102

Phone: 402-472-3672, Toll-free: 1-800-480-4549 E-mail: bosr@unl.edu, Web: http://bosr.unl.edu

Appendix D: Reminder Postcard

Back:

August 18, 2015

Dear Nebraska Resident,

Last week we sent your household a survey about issues important to our state. The survey will help researchers at UNL and the state better understand the views, experiences, and needs of Nebraskans. If you have already completed it, please accept our sincere thanks. If not, we hope this postcard will serve as a reminder to have the adult age 19 or older in your household who will have the next birthday after July 1st 2015 complete the survey today.

If you need another survey, please call 1-800-480-4549 and we will send one immediately. Your participation is voluntary, but will help out a great deal. Your responses will be kept completely confidential.

Thank you for your time.

Sincerely, Jolene Smyth Director, Bureau of Sociological Research University of Nebraska-Lincoln

Front:



DEPARTMENT OF SOCIOLOGY Bureau of Sociological Research

301 Benton Hall P.O. Box 886102 Lincoln, NE 68588-6102

RETURN SERVICE REQUESTED

NON PROFIT US POSTAGE PAID UNL

Appendix E: Experimental Designs

	Question stem	Response options
Version 1	how satisfied or dissatisfied are you with	Very satisfied Somewhat satisfied Neutral Somewhat dissatisfied Very dissatisfied
Version 2	how satisfied or dissatisfied are you with	Very dissatisfied Somewhat dissatisfied Neutral Somewhat satisfied Very satisfied
Version 3	how dissatisfied or satisfied are you with	Very dissatisfied Somewhat dissatisfied Neutral Somewhat satisfied Very satisfied
Version 4	how dissatisfied or satisfied are you with	Very satisfied Somewhat satisfied Neutral Somewhat dissatisfied Very dissatisfied

Appendix F: County Codes (All begin with "31")

001	Adams	079	Hall	157	Scotts Bluff
003	Antelope	081	Hamilton	159	Seward
005	Arthur	083	Harlan	161	Sheridan
007	Banner	085	Hayes	163	Sherman
009	Blaine	087	Hitchcock	165	Sioux
011	Boone	089	Holt	167	Stanton
013	Box Butte	091	Hooker	169	Thayer
015	Boyd	093	Howard	171	Thomas
017	Brown	095	Jefferson	173	Thurston
019	Buffalo	097	Johnson	175	Valley
021	Burt	099	Kearney	177	Washington
023	Butler	101	Keith	179	Wayne
025	Cass	103	Keya Paha	181	Webster
027	Cedar	105	Kimball	183	Wheeler
029	Chase	107	Knox	185	York
031	Cherry	109	Lancaster		
033	Cheyenne	111	Lincoln		
035	Clay	113	Logan		
037	Colfax	115	Loup		
039	Cuming	117	McPherson		
041	Custer	119	Madison		
043	Dakota	121	Merrick		
045	Dawes	123	Morrill		
047	Dawson	125	Nance		
049	Deuel	127	Nemaha		
051	Dixon	129	Nuckolls		
053	Dodge	131	Otoe		
055	Douglas	133	Pawnee		
057	Dundy	135	Perkins		
059	Fillmore	137	Phelps		
061	Franklin	139	Pierce		
063	Frontier	141	Platte		
065	Furnas	143	Polk		
067	Gage	145	Red Willow		
069	Garden	147	Richardson		
071	Garfield	149	Rock		
073	Gosper	151	Saline		
075	Grant	153	Sarpy		
077	Greeley	155	Saunders		
D	- (C! - 1! 1 D 1				

Appendix G: 2014-2015 NASIS Variables and Descriptions

Variable	Description (Label)
ID	Survey ID
NElive	How satisfied with living in Nebraska
NEdir	Things in Nebraska are generally headed in the right direction or the wrong direction
USdir	Things in the country as a whole are generally headed in the right direction or wrong direction
NDNR3_14	How urgent are water quantity issues in Nebraska
NDNR1	How familiar or unfamiliar with the Nebraska Department of Natural Resources
NDNR2_15	Have confidence in the Nebraska Department of Natural Resources to responsibly manage water
NDNR4_14	Experienced water shortages or water use restrictions in the last 4 years
NDNR5	Experienced problems with flooding from a stream or river in the last 4 years
NDNR10	Have confident the region is prepared to handle an extended drought
NDNR11	Have confident the region is prepared to handle a flood
NDNR12	How satisfied with the way regional planning balances water supplies and uses
NDNR13	How familiar or unfamiliar with Nebraska's locally-driven, state-supported water planning process led by local Natural resources Districts and the Nebraska Department of Natural Resources How interested in learning more about Nebraska's water planning process led by your local Natural Resources District and the Nebraska Department of
NDNR14	Natural Resources
youth1	How committed are youth in your community to making positive community contributions
youth2	How committed are youth in your community to creating positive futures for themselves
youth3	How many youths in your community have positive role models in their lives
youth4_A	Who are the role models youth have in your community - Parents
youth4_B	Who are the role models youth have in your community - Family members other than parents
youth4_C	Who are the role models youth have in your community - Teachers/coaches
youth4_D	Who are the role models youth have in your community - Club leaders
youth4_E	Who are the role models youth have in your community - Police officers
youth5	How would describe the opportunities for positive community involvement available to youth in your community
youth6	How many youths in your community participate in positive community involvement
youth7	How familiar or unfamiliar with your local 4-H program
youth8	How involved is your local 4-H program in partnerships with other youth programs and educational services in your community
youth9	How valuable the 4-H program is for youths in your community
youth10_A	Any of the following programs available in your community for youths -

	Athletic Programs
	Any of the following programs available in your community for youths - After-
youth10_B	school clubs
	Any of the following programs available in your community for youths - Youth
youth10_C	clubs/organizations
youth10_D	Any of the following programs available in your community for youths - Other
	Any of the following programs available in your community for youths - Other
youth10_OT	specify How important is it to have the following programs available for youth - Athletic
youth11_A	Programs
youtill_/\	How important is it to have the following programs available for youth - After-
youth11_B	school clubs
	How important is it to have the following programs available for youth - Youth
youth11_C	clubs/organizations
youth11_D	How important is it to have the following programs available for youth - Other
	How important is it to have the following programs available for youth - Other
youth11_OT	specify
Sci1	How curious about the world
Sci2	How much do you think you are a science kind of person
Sci3	How much do you like science
Sci4	How much does science help you make decisions that affect your body
Vacc5	How important it is that children be vaccinated
Vacc1	If all children to receive vaccines, what option best describes the result
	When a child receives the measles vaccine, what option best describes the
Vacc2	result
	How much trust your regular doctor whom you consult for most of your health
Vacc6	care needs
Vacc7	How much worry about getting a life threatening disease that can spread
Vacc8	How interested in learning more about gut microbes and human health
	How interested in learning more about genetically engineered foods and
Vacc9	human health
Vacc10	How interested in learning more about vaccines and human health
Chidcare1	Currently have a child or children in a child care program
Objete and O	Indicate whether or not each of the statements below is true for you - I have
Chidcare2	had difficulty finding the child care I want Indicate whether or not each of the statements below is true for you - There
Chidcare3	are good choices for child care where I live
Ciliacarco	Indicate whether or not each of the statements below is true for you - In my
Chidcare4	neighborhood, child care is hard to find
	Indicate whether or not each of the statements below is true for you - When I
Chidcare5	selected this program, I had more than one option
0111	Indicate whether or not each of the statements below is true for you - In
Chidcare6	choosing child care, I have felt I had to take whatever I could get
Chidoses	Indicate whether or not each of the statements below is true for you - For my
Chidcare?	child care arrangement, transportation is a big problem
Chidcare8	Indicate whether or not each of the statements below is true for you - My child

	care is too far from home
	Indicate whether or not each of the statements below is true for you - Getting
Chidcare9	to work is a long commute
	Indicate whether or not each of the statements below is true for you - I have
Chidcare10	difficulty paying for child care
	Indicate whether or not each of the statements below is true for you - I would
Chidcare11	be willing to pay more than I do for the care I have
	Indicate whether or not each of the statements below is true for you - The
Chidcare12	cost of child care prevents me from getting the kind I want
01:1	How often your child's program does the following - My child's
Chidcare13	caregiver/teacher is happy to see my child
Chidcare14	How often your child's program does the following - The caregiver/teacher is
Chiddale 14	warm and affectionate toward my child How often your child's program does the following - My child gets a lot of
Chidcare15	individual attention
Chiacale 15	How often your child's program does the following - There are lots of creative
Chidcare16	activities going on in the classroom
	How often your child's program does the following - It is an interesting place
Chidcare17	for my child
	How often your child's program does the following - There are plenty of toys,
Chidcare18	books, pictures, and music for my child in the classroom
	How often your child's program does the following - My child's
Chidcare19	caregiver/teacher knows a lot about children
	How often your child's program does the following - My child's
Chidcare20	caregiver/teacher and I share information
Chidooxo 24	How often your child's program does the following - I feel welcomed by my
Chidcare21	child's caregiver/teacher How often your child's program does the following - I am free to drop in the
Chidcare22	classroom whenever I want
OfficialCZZ	How often your child's program does the following - My child feels safe and
Chidcare23	secure
	How often your child's program does the following - My child is happy in this
Chidcare24	program
	How often your child's program does the following - There are too many
Chidcare25	children being cared for at the same time
	How often your child's program does the following - My child's
Chidcare26	caregiver/teacher needs more help with the children in the classroom
01:1 07	How often your child's program does the following - The children seem out of
Chidcare27	control
Chidcare28	How often your child's program does the following - The program's facilities are not clean
gays	How would describe your feelings toward gay men and lesbians
gaymarry	Favor or oppose allowing gay and lesbian couples to legally marry
gayadopt	Favor or oppose allowing gay and lesbian couples to adopt children
	Favor or oppose laws to protect gay men and lesbians from housing
gayhomes	discrimination
gayjobs	Favor or oppose laws to protect gay men and lesbians from job discrimination
gay1	How often you talk to your family members, relatives, neighbors, coworkers, or

	close friends about gay and lesbian issues
	Heard or read about the June 2015 Supreme Court ruling concerning same-
gay2	sex marriage
	How well the Supreme Court's decision reflects what the majority of
gay3	Americans think about same-sex marriage
	How well the Supreme Court's decision reflects what the majority of
gay4	Nebraskans think about same-sex marriage Favor or oppose laws that allow business owners to deny services to gay men
gay5	or lesbians based on the owner's religious beliefs
9-17-5	Why favor or oppose laws that allow business owners to deny services to gay
gay6	men or lesbians based on the owner's religious beliefs
	The rate of crime in the United States seems to be increasing, about the
crime1	same, or decreasing
crime2	The rate of crime in your area seems to be increasing, about the same, or decreasing
	
crime3	How angry when you think about crime in this country
	How angry when you think about crime in your community
crime5	How confident that - The criminal justice system can reduce crime
crime6	How confident that - The criminal justice system can reduce drug use How confident that - The police can protect you from violent crimes like
crime7	assault
crime8	How confident that - The police can protect you from property crimes like theft
CHITICO	How fair the justice system in its - Treatment of people accused of committing
crime9	crime
crime10	How fair the justice system in its - Treatment of people victimized by crime
	How fair the justice system in its - Use of prison sentences for people found
crime11	guilty of committing a crime
crime12	How fair the justice system in its - Use of the death penalty
crime13	How often personally worry about - Walking alone at night
crime14	How often personally worry about - Being the victim of identity theft
crime15	How often personally worry about - Your residence being broken into
crime16	How often personally worry about - Getting robbed
crime17	How often personally worry about - Being raped or sexually attacked
crime18	How often personally worry about - Getting murdered
	How often personally worry about - Someone in my family becoming a victim
crime19	of a crime
crime20	How many days in an average week do you - Read a print newspaper
crime21	How many days in an average week do you - Read or watch news on the internet
crime22	How many days in an average week do you - Listen to news on the radio
crime23	How many days in an average week do you - Watch local TV news How many days in an average week do you - Watch national network TV
crime24	news on ABC, CBS, or NBS
	How many days in an average week do you - Watch national cable TV news,
crime25	like CNN, FOX, or MSNBC

crime26	How many days in an average week do you - Watch a non-fictional program about crime, like those on A&E or the Discovery Channel
	How many days in an average week do you - Watch a reality program about
crime27	crime, like COPS or America's Most Wanted
crime28	How many days in an average week do you - Watch a fictional program about crime, like Law & Order or NCIS
crime29	How reliable is - The media as a source of information about crime
crime30	How reliable is - The government as a source of information about crime
crime31	If you could choose, which do you think is the best penalty for murder
lit1	Indicate if each of the following statements is true or false - There are 25 or more books in your home right now
lit2	Indicate if each of the following statements is true or false - There is a variety of magazines and other reading materials in your home
unlattend	Have you or has anyone in your household ever attended the University of Nebraska-Lincoln
crvict	Have you, or has a person close to you, been a victim of any crime in the last 12 months - You
pvict	Have you, or has a person close to you, been a victim of any crime in the last 12 months - A person close to you
marr	Current marital or relationship status
Semp1	Spouse or partner employment - Working full-time (35 hours or more)
Semp2	Spouse or partner employment - Working part-time
Semp3	Spouse or partner employment - Has a job, but not at work (due to illness, vacation, strike)
Semp4	Spouse or partner employment - Unemployed, laid off, looking for work
Semp5	Spouse or partner employment - Retired
Semp6	Spouse or partner employment - In school
Semp7	Spouse or partner employment - Keeping house
Semp8	Spouse or partner employment - Disabled
Semp9	Spouse or partner employment - Other
Semp_ot	Spouse or partner employment - Other specify
adults	Number of adults age 19 and older
kids0to5	How many children ages: 5 and younger live in your household?
kids6to12	How many children ages: 6 to 12 live in your household?
kids13up	How many children ages: 13 to 18 live in your household?
born1	Born in Nebraska, another state, or a foreign country
resi	Living in the same residence as 2 years ago
rurb	Live on a farm in open country but not a farm or in a town or city
live10m	Years lived in this Nebraska county
ohom	Own home outright, buying it, or renting
ohom_ot	Own home outright, buying it, or renting Other specify
home	Kind of housing unit now live in
home_ot	Kind of housing unit now live in Other specify
income	Describe total family income in the last 12 months.
111001110	1 December total raining moorne in the last 12 months.

fish At the end of each month did you end up with fina How satisfied with current financial situation pros Financial prospects - this year vs two years ago at this time fish Have enough money to afford home fish Have enough money to afford home fish Have enough money to afford douthing fish have enough money to afford medical care fish Have enough money to afford food fish Have enough money to afford medical care fish Have enough money to afford medical care fish Have enough money to afford home fi	fs5	How much difficulty paying bills
fina How satisfied with current financial situation pros Financial prospects - this year vs two years ago at this time fs1 Have enough money to afford home fs2 Have enough money to afford clothing fs3 have enough money to afford food fs4 Have enough money to afford medical care sad In the past week felt sad hope In the past week felt bopeful about the future good In the past week felt bothered by things that usually don't bother lonely In the past week felt bothered by things that usually don't bother lonely In the past week felt lonely mind In the past week felt that everything did was an effort fearful In the past week felt fearful talk In the past week felt depressed eat In the past week felt depressed eat In the past week sould not shake off the blues sleep In the past week sould not get going sexr Gender sexorien Sexual orientation Any of immediate family members, relatives, neighbors, co-workers, or close- friends are gay, lesbian, or bisexual hisp1 Hispanic or Latino/a race_1 Race - White (Caucasian) race_2 Race - Black or African American race_3 Race - Asian race_4 Race - American Indian or Alaska Native race_5 Race - Native Hawaiian or Other Pacific Islander race_6 Race - Other race_1 How well understand English lit1 How well understand English lit3 How well understand English lit4 How well understand English lit5 How well understanded		<u> </u>
Financial prospects - this year vs two years ago at this time fs1 Have enough money to afford home fs2 Have enough money to afford clothing fs3 have enough money to afford medical care sad In the past week felt sad hope In the past week felt sopod as other people bother In the past week felt bothered by things that usually don't bother lonely In the past week felt tonely mind In the past week felt tonely mind In the past week felt thous to was an effort fearful In the past week felt the teverything did was an effort fearful In the past week felt depressed eat In the past week felt depressed eat In the past week selt depressed eat In the past week selt that everything blues lin the past week selt the past week off the blues sleep In the past week selp was restless going In the past week could not get going sexr Gender sexorien Sexual orientation Any of immediate family members, relatives, neighbors, co-workers, or close- friends are gay, lesbian, or bisexual hisp1 Hispanic or Latino/a race_1 Race - White (Caucasian) race_2 Race - Black or African American race_3 Race - American Indian or Alaska Native race_6 Race - Other race_1 How well understand English lit1 How well read English lit4 How well understand English lit5 How well write English lit6 Highest degree attained		
Have enough money to afford home fs2		
fs2 Have enough money to afford clothing fs3 have enough money to afford food fs4 Have enough money to afford food fs4 Have enough money to afford medical care sad In the past week felt sad hope In the past week felt hopeful about the future good In the past week felt bothered by things that usually don't bother lonely In the past week felt lonely mind In the past week felt lonely mind In the past week felt that everything did was an effort fearful In the past week felt that everything did was an effort fearful In the past week felt depressed lat the past week felt depressed eat In the past week felt depressed lat the past week could not shake off the blues sleep In the past week sleep was restless going In the past week could not get going sexr Gender sexorien Sexual orientation Any of immediate family members, relatives, neighbors, co-workers, or close- friends are gay, lesbian, or bisexual hisp1 Hispanic or Latino/a race_1 Race - White (Caucasian) race_2 Race - Black or African American race_3 Race - Asian race_4 Race - American Indian or Alaska Native race_5 Race - Native Hawaiian or Other Pacific Islander race_6 Race - Other race_0 Race - Other Specify scwell Overall health and well-being smoke Smoke cigarettes lit3 How well understand English lit4 How well write English lit5 How well write English lit6 How well write English lit7 Highest degree attained	•	
fs3 have enough money to afford food fs4 Have enough money to afford medical care sad In the past week felt sad hope In the past week felt sad hope In the past week felt sopod as other people bother In the past week felt bothered by things that usually don't bother lonely In the past week felt lonely mind In the past week felt lonely mind In the past week felt that everything did was an effort lan the past week felt that everything did was an effort lan the past week felt that everything did was an effort lan the past week felt depressed lan the past week felt depressed eat In the past week felt depressed eat In the past week could not shake off the blues leep In the past week could not shake off the blues sleep In the past week sleep was restless going In the past week could not get going sexr Gender sexorien Sexual orientation Any of immediate family members, relatives, neighbors, co-workers, or close- friends are gay, lesbian, or bisexual hisp1 Hispanic or Latino/a race_1 Race - White (Caucasian) race_2 Race - Black or African American race_3 Race - American Indian or Alaska Native race_5 Race - American Indian or Alaska Native race_6 Race - Other race_0 Race - Other race_1 Race - Other Specify scwell Overall health and well-being smoke Smoke cigarettes lit3 How well understand English lit4 How well understand English lit5 How well write English lit5 How well write English		
fs4 Have enough money to afford medical care sad In the past week felt sad hope In the past week felt hopeful about the future good In the past week felt as good as other people bother In the past week felt bothered by things that usually don't bother lonely In the past week felt lonely mind In the past week felt tonely mind In the past week felt that everything did was an effort fearful In the past week felt fearful talk In the past week felt depressed eat In the past week felt depressed eat In the past week felt depressed eat In the past week sappetite was poor blues In the past week sould not shake off the blues sleep In the past week sleep was restless going In the past week could not get going sexr Gender sexorien Sexual orientation Any of immediate family members, relatives, neighbors, co-workers, or close- friends are gay, lesbian, or bisexual hisp1 Hispanic or Latino/a race_1 Race - White (Caucasian) race_2 Race - Black or African American race_3 Race - Asian race_4 Race - American Indian or Alaska Native race_5 Race - Native Hawaiian or Other Pacific Islander race_0 t Race - Other race_ot Race - Other specify Swell Overall health and well-being smoke Smoke cigarettes lit3 How well understand English lit4 How well understand English lit5 How well write English lit5 How well write English		
In the past week felt sad hope In the past week felt hopeful about the future good In the past week felt as good as other people bother In the past week felt bothered by things that usually don't bother lonely In the past week felt lonely mind In the past week felt lonely mind In the past week felt touble keeping your mind on what you were doing effort In the past week felt fearful lalk In the past week felt fearful talk In the past week felt depressed eat In the past week felt depressed eat In the past week sappetite was poor blues In the past week sould not shake off the blues sleep In the past week sleep was restless going In the past week could not get going sexr Gender sexorien Sexual orientation Any of immediate family members, relatives, neighbors, co-workers, or close- friends are gay, lesbian, or bisexual hisp1 Hispanic or Latino/a race_1 Race - White (Caucasian) race_2 Race - Black or African American race_3 Race - Asian race_4 Race - American Indian or Alaska Native race_6 Race - Native Hawaiian or Other Pacific Islander race_6 Race - Other race_0t Race - Other Specify scwell Overall health and well-being smoke Smoke cigarettes lit3 How well understand English lit4 How well read English lit5 How well write English lit5 How well write English		<u> </u>
In the past week felt hopeful about the future good In the past week felt as good as other people bother In the past week felt bothered by things that usually don't bother lonely In the past week felt lonely mind In the past week felt lonely mind In the past week felt tonely mind In the past week felt thorely lin the past week felt that everything did was an effort fearful In the past week felt fearful talk In the past week felt depressed lin the past week felt depressed eat In the past week appetite was poor blues In the past week could not shake off the blues sleep In the past week sleep was restless going In the past week could not get going Gender sexorien Sexual orientation Any of immediate family members, relatives, neighbors, co-workers, or close- friends are gay, lesbian, or bisexual hisp1 Hispanic or Latino/a race_1 Race - White (Caucasian) race_2 Race - Black or African American race_3 Race - Asian race_4 Race - American Indian or Alaska Native race_5 Race - Native Hawaiian or Other Pacific Islander race_6 Race - Other race_0t Race - Other specify scwell Overall health and well-being smoke Smoke cigarettes lit3 How well understand English lit4 How well write English lit5 How well write English lit5 How well write English		<u> </u>
In the past week felt as good as other people		·
bother In the past week felt bothered by things that usually don't bother lonely In the past week felt lonely in the past week felt lonely in the past week had trouble keeping your mind on what you were doing effort In the past week felt that everything did was an effort fearful In the past week felt fearful In the past week felt depressed eat In the past week talked less than usual felt In the past week appetite was poor blues In the past week could not shake off the blues sleep In the past week sleep was restless going In the past week could not get going sexr Gender Sexual orientation Any of immediate family members, relatives, neighbors, co-workers, or close-friends are gay, lesbian, or bisexual hisp1 Hispanic or Latino/a race_1 Race - White (Caucasian) race_2 Race - Black or African American race_3 Race - Asian race_4 Race - American Indian or Alaska Native race_5 Race - Native Hawaiian or Other Pacific Islander race_0t Race - Other specify Scwell Overall health and well-being smoke Smoke cigarettes lit3 How well understand English lit4 How well read English lit5 How well write English degree attained	•	<u> </u>
lonely In the past week felt lonely mind In the past week had trouble keeping your mind on what you were doing effort In the past week felt that everything did was an effort fearful In the past week felt fearful talk In the past week talked less than usual felt In the past week felt depressed eat In the past week felt depressed eat In the past week sappetite was poor blues In the past week could not shake off the blues sleep In the past week sleep was restless going In the past week could not get going sexr Gender sexorien Sexual orientation Any of immediate family members, relatives, neighbors, co-workers, or close- friends are gay, lesbian, or bisexual hisp1 Hispanic or Latino/a race_1 Race - White (Caucasian) race_2 Race - Black or African American race_3 Race - Asian race_4 Race - American Indian or Alaska Native race_5 Race - Native Hawaiian or Other Pacific Islander race_6 Race - Other specify scwell Overall health and well-being smoke Smoke cigarettes lit3 How well understand English lit4 How well read English lit5 How well write English lit5 Highest degree attained		<u> </u>
mind In the past week had trouble keeping your mind on what you were doing effort In the past week felt that everything did was an effort In the past week felt that everything did was an effort In the past week felt fearful In the past week felt fearful In the past week talked less than usual felt In the past week felt depressed In the past week appetite was poor In the past week could not shake off the blues In the past week sleep was restless Joing In the past week could not get going Sexr Gender Sexual orientation Any of immediate family members, relatives, neighbors, co-workers, or close-friends are gay, lesbian, or bisexual hisp1 Hispanic or Latino/a race_1 Race - White (Caucasian) race_2 Race - Black or African American race_3 Race - Asian race_4 Race - American Indian or Alaska Native race_5 Race - Native Hawaiian or Other Pacific Islander race_6 Race - Other race_0t Race - Other specify scwell Overall health and well-being smoke Smoke cigarettes lit3 How well understand English lit4 How well write English lit5 How well write English lit5 How well write English Highest degree attained		<u> </u>
effort In the past week felt that everything did was an effort fearful In the past week felt fearful In the past week felt fearful In the past week felt fearful In the past week talked less than usual In the past week felt depressed In the past week appetite was poor In the past week could not shake off the blues In the past week sleep was restless In the past week sleep was restless In the past week could not get going In the past week could not get going Sexr Gender Sexorien Sexual orientation Any of immediate family members, relatives, neighbors, co-workers, or close-friends are gay, lesbian, or bisexual hisp1 Hispanic or Latino/a race_1 Race - White (Caucasian) Race_2 Race - Black or African American Race_3 Race - Asian race_4 Race - American Indian or Alaska Native race_5 Race - Native Hawaiian or Other Pacific Islander race_6 Race - Other race_ot Race - Other specify Scwell Overall health and well-being smoke Smoke cigarettes lit3 How well understand English lit4 How well read English Highest degree attained	-	
fearful In the past week felt fearful talk In the past week talked less than usual felt In the past week felt depressed eat In the past week appetite was poor blues In the past week could not shake off the blues sleep In the past week sleep was restless going In the past week could not get going sexr Gender Sexual orientation Any of immediate family members, relatives, neighbors, co-workers, or close-friends are gay, lesbian, or bisexual hisp1 Hispanic or Latino/a race_1 Race - White (Caucasian) race_2 Race - Black or African American race_3 Race - Asian race_4 Race - American Indian or Alaska Native race_5 Race - Native Hawaiian or Other Pacific Islander race_0t Race - Other specify scwell Overall health and well-being smoke Smoke cigarettes lit3 How well understand English lit4 How well read English Highest degree attained		
talk In the past week talked less than usual felt In the past week felt depressed eat In the past week appetite was poor blues In the past week could not shake off the blues sleep In the past week sleep was restless going In the past week could not get going sexr Gender sexorien Sexual orientation Any of immediate family members, relatives, neighbors, co-workers, or close- friends are gay, lesbian, or bisexual hisp1 Hispanic or Latino/a race_1 Race - White (Caucasian) race_2 Race - Black or African American race_3 Race - Asian race_4 Race - American Indian or Alaska Native race_5 Race - Native Hawaiian or Other Pacific Islander race_6 Race - Other race_ot Race - Other specify scwell Overall health and well-being smoke Smoke cigarettes lit3 How well understand English lit4 How well read English lit5 How well write English lit5 How well write English		, , , , , , , , , , , , , , , , , , , ,
felt In the past week felt depressed eat In the past week appetite was poor blues In the past week could not shake off the blues sleep In the past week sleep was restless going In the past week could not get going sexr Gender sexorien Sexual orientation Any of immediate family members, relatives, neighbors, co-workers, or close-friends are gay, lesbian, or bisexual hisp1 Hispanic or Latino/a race_1 Race - White (Caucasian) race_2 Race - Black or African American race_3 Race - Asian race_4 Race - American Indian or Alaska Native race_5 Race - Native Hawaiian or Other Pacific Islander race_6 Race - Other race_ot Race - Other specify scwell Overall health and well-being smoke Smoke cigarettes lit3 How well understand English lit4 How well read English lit5 How well write English degr Highest degree attained		•
ln the past week appetite was poor blues In the past week could not shake off the blues sleep In the past week sleep was restless going In the past week could not get going sexr Gender sexorien Sexual orientation Any of immediate family members, relatives, neighbors, co-workers, or close-friends are gay, lesbian, or bisexual hisp1 Hispanic or Latino/a race_1 Race - White (Caucasian) race_2 Race - Black or African American race_3 Race - Asian race_4 Race - American Indian or Alaska Native race_5 Race - Native Hawaiian or Other Pacific Islander race_6 Race - Other race_ot Race - Other specify scwell Overall health and well-being smoke Smoke cigarettes lit3 How well understand English lit4 How well read English lit5 How well write English degr Highest degree attained		·
blues In the past week could not shake off the blues sleep In the past week sleep was restless going In the past week could not get going sexr Gender sexorien Sexual orientation Any of immediate family members, relatives, neighbors, co-workers, or close- friends are gay, lesbian, or bisexual hisp1 Hispanic or Latino/a race_1 Race - White (Caucasian) race_2 Race - Black or African American race_3 Race - Asian race_4 Race - American Indian or Alaska Native race_5 Race - Native Hawaiian or Other Pacific Islander race_6 Race - Other race_ot Race - Other Specify scwell Overall health and well-being smoke Smoke cigarettes lit3 How well understand English lit4 How well read English lit5 How well write English degr Highest degree attained	felt	
In the past week sleep was restless		
going In the past week could not get going sexr Gender sexorien Sexual orientation Any of immediate family members, relatives, neighbors, co-workers, or close- friends are gay, lesbian, or bisexual hisp1 Hispanic or Latino/a race_1 Race - White (Caucasian) race_2 Race - Black or African American race_3 Race - Asian race_4 Race - American Indian or Alaska Native race_5 Race - Native Hawaiian or Other Pacific Islander race_6 Race - Other race_ot Race - Other specify scwell Overall health and well-being smoke Smoke cigarettes lit3 How well understand English lit4 How well read English lit5 How well write English degr Highest degree attained	blues	In the past week could not shake off the blues
Sexorien Sexual orientation Any of immediate family members, relatives, neighbors, co-workers, or close- friends are gay, lesbian, or bisexual hisp1 Hispanic or Latino/a race_1 Race - White (Caucasian) race_2 Race - Black or African American race_3 Race - Asian race_4 Race - American Indian or Alaska Native race_5 Race - Native Hawaiian or Other Pacific Islander race_6 Race - Other race_ot Race - Other specify scwell Overall health and well-being smoke Smoke cigarettes lit3 How well understand English lit4 How well read English lit5 How well write English degr Highest degree attained	sleep	In the past week sleep was restless
Sexorien Sexual orientation Any of immediate family members, relatives, neighbors, co-workers, or close-friends are gay, lesbian, or bisexual hisp1 Hispanic or Latino/a race_1 Race - White (Caucasian) race_2 Race - Black or African American race_3 Race - Asian race_4 Race - American Indian or Alaska Native race_5 Race - Native Hawaiian or Other Pacific Islander race_6 Race - Other race_ot Race - Other specify scwell Overall health and well-being smoke Smoke cigarettes lit3 How well understand English lit4 How well read English lit5 How well write English degr Highest degree attained	going	In the past week could not get going
Any of immediate family members, relatives, neighbors, co-workers, or close-friends are gay, lesbian, or bisexual hisp1 Hispanic or Latino/a race_1 Race - White (Caucasian) race_2 Race - Black or African American race_3 Race - Asian race_4 Race - American Indian or Alaska Native race_5 Race - Native Hawaiian or Other Pacific Islander race_6 Race - Other race_ot Race - Other specify scwell Overall health and well-being smoke Smoke cigarettes lit3 How well understand English lit4 How well read English lit5 How well write English degr Highest degree attained	sexr	Gender
lgbfriend friends are gay, lesbian, or bisexual hisp1 Hispanic or Latino/a race_1 Race - White (Caucasian) race_2 Race - Black or African American race_3 Race - Asian race_4 Race - American Indian or Alaska Native race_5 Race - Native Hawaiian or Other Pacific Islander race_6 Race - Other race_ot Race - Other specify scwell Overall health and well-being smoke Smoke cigarettes lit3 How well understand English lit4 How well read English lit5 How well write English degr Highest degree attained	sexorien	
race_1 Race - White (Caucasian) race_2 Race - Black or African American race_3 Race - Asian race_4 Race - American Indian or Alaska Native race_5 Race - Native Hawaiian or Other Pacific Islander race_6 Race - Other race_ot Race - Other specify scwell Overall health and well-being smoke Smoke cigarettes lit3 How well understand English lit4 How well read English lit5 How well write English degr Highest degree attained	Igbfriend	
race_2 Race - Black or African American race_3 Race - Asian race_4 Race - American Indian or Alaska Native race_5 Race - Native Hawaiian or Other Pacific Islander race_6 Race - Other race_ot Race - Other specify scwell Overall health and well-being smoke Smoke cigarettes lit3 How well understand English lit4 How well read English lit5 How well write English degr Highest degree attained	hisp1	Hispanic or Latino/a
race_3 Race - Asian race_4 Race - American Indian or Alaska Native race_5 Race - Native Hawaiian or Other Pacific Islander race_6 Race - Other race_ot Race - Other specify scwell Overall health and well-being smoke Smoke cigarettes lit3 How well understand English lit4 How well read English lit5 How well write English degr Highest degree attained	race_1	Race - White (Caucasian)
race_4 Race - American Indian or Alaska Native race_5 Race - Native Hawaiian or Other Pacific Islander race_6 Race - Other race_ot Race - Other specify scwell Overall health and well-being smoke Smoke cigarettes lit3 How well understand English lit4 How well read English lit5 How well write English degr Highest degree attained	race_2	Race - Black or African American
race_5 Race - Native Hawaiian or Other Pacific Islander race_6 Race - Other race_ot Race - Other specify scwell Overall health and well-being smoke Smoke cigarettes lit3 How well understand English lit4 How well read English lit5 How well write English degr Highest degree attained	race_3	Race - Asian
race_6 Race - Other race_ot Race - Other specify scwell Overall health and well-being smoke Smoke cigarettes lit3 How well understand English lit4 How well read English lit5 How well write English degr Highest degree attained	race_4	Race - American Indian or Alaska Native
race_ot Race - Other specify scwell Overall health and well-being smoke Smoke cigarettes lit3 How well understand English lit4 How well read English lit5 How well write English degr Highest degree attained	race_5	Race - Native Hawaiian or Other Pacific Islander
scwell Overall health and well-being smoke Smoke cigarettes lit3 How well understand English lit4 How well read English lit5 How well write English degr Highest degree attained	race_6	Race - Other
smoke Smoke cigarettes lit3 How well understand English lit4 How well read English lit5 How well write English degr Highest degree attained	race_ot	Race - Other specify
smoke Smoke cigarettes lit3 How well understand English lit4 How well read English lit5 How well write English degr Highest degree attained	scwell	Overall health and well-being
lit3 How well understand English lit4 How well read English lit5 How well write English degr Highest degree attained	smoke	
lit4 How well read English lit5 How well write English degr Highest degree attained	lit3	
lit5 How well write English degr Highest degree attained		-
degr Highest degree attained		
		<u> </u>
	empl1_13	Employment - Working full-time (35 hours or more)

empl3_13 Employment - Has a job, but not at work (due to illness, vacation, strike) empl4_13 Employment - Unemployed, laid off, looking for work empl5_13 Employment - In school empl6_13 Employment - Keeping house empl8_13 Employment - Other empl8_13 Employment - Other empl8_13 Employment - Other specify jsat How satisfied with job whrs How many hours usually work during the average week poli How would you describe your political views? poli How would you describe your political views? poli How would you describe your political views? poli thow do you consider yourself politically? part What do you consider yourself politically? part_ot What do you consider yourself politically? wote12 Who did you vote for in the 2012 Presidential Election? wote12 Who did you vote for in the 2012 Presidential Election - Other specify Do you consider yourself to be Protestant, Catholic, Jewish, Muslim, or something else? Do you consider yourself to be Protestant, Catholic, Jewish, Muslim, or relgaffil to something else - Other specify protfaith Within the Protestant faith, do you consider yourself to be: protfaith_ot Within the Protestant faith, do you consider yourself to be: protfaith_ot Within the Protestant faith, do you consider yourself to be: protfaith_ot Within the Protestant faith, do you consider yourself to be: protfaith to Within the Protestant faith, do you consider yourself to be: protfaith_ot Within the Protestant faith, do you consider yourself to be: protfaith to Within the Protestant faith, do you consider yourself to be: protfaith to Within the Protestant faith, do you consider yourself to be: protfaith_ot Within the Protestant faith, do you consider yourself to be: protfaith_ot Within the Protestant faith, do you consider yourself to be: protfaith_ot Within the Protestant faith, do you consider yourself to be: protfaith_ot Within the Protestant faith, do you consider yourself to be: protfaith_ot Within the Protestant faith, do you consider yourself to be: protfaith_ot Within the Protestant faith, do you consid	empl2_13	Employment - Working part-time
empl4_13 Employment - Unemployed, laid off, looking for work empl5_13 Employment - Retired empl6_13 Employment - In school empl7_13 Employment - Disabled empl8_13 Employment - Disabled empl9_13 Employment - Other empl_ot_13 Employment - Other specify jsat How satisfied with job whrs How any hours usually work during the average week poli How would you describe your political views? poli_ot How would you describe your political views? Other specify part What do you consider yourself politically? part_ot What do you consider yourself politically? Other specify wote12 Who did you vote for in the 2012 Presidential Election? vote12_ot Who did you vote for in the 2012 Presidential Election - Other specify poyou consider yourself to be Protestant, Catholic, Jewish, Muslim, or something else? Do you consider yourself to be Protestant, Catholic, Jewish, Muslim, or something else - Other specify protfaith Within the Protestant faith, do you consider yourself to be: protfaith_ot Within the Protestant faith, do you consider yourself to be: Other specify bornagain Born-again Christian ratt How often attend religious services relginflu How much religious or spiritual beliefs influence daily life agyr In what year were you born zipcod Current zip code Comments Comments agecat Age category racecat Race/ethnic category FIPS FIPS from Sample reg NE DHHS regions [recoded single category as in phone NASIS] Respondent's current employment status [recoded single category as in phone NASIS] Spouse/Partner's current employment status [recoded single category as in phone NASIS] Spouse/Partner's current employment status Marr10m Current marital or relationship status Hweight	•	· · ·
empl5_13	•	
empl6_13	•	
empl7_13		1 7
empl8_13		• •
empl9_13 Employment - Other empl_ot_13 Employment - Other specify jsat How satisfied with job whrs How many hours usually work during the average week poli How would you describe your political views? poli_ot How would you describe your political views? Other specify part What do you consider yourself politically? Other specify vote12 Who did you vote for in the 2012 Presidential Election? vote12_ot Who did you vote for in the 2012 Presidential Election? vote12_ot Who did you vote for in the 2012 Presidential Election? vote12_ot Who did you vote for in the 2012 Presidential Election? vote12_ot Who did you vote for in the 2012 Presidential Election? vote12_ot Who did you vote for in the 2012 Presidential Election? vote12_ot Who did you vote for in the 2012 Presidential Election? vote12_ot Who did you consider yourself to be Protestant, Catholic, Jewish, Muslim, or something else? Do you consider yourself to be Protestant, Catholic, Jewish, Muslim, or something else? Dividing the protestant faith, do you consider yourself to be: protfaith Within the Protestant faith, do you consider yourself to be: Other specify	•	· · ·
empl_ot_13		
Jast		· · ·
whrs How many hours usually work during the average week poli How would you describe your political views? poli_ot How would you describe your political views? Other specify part What do you consider yourself politically? part_ot What do you consider yourself politically? Other specify vote12 Who did you vote for in the 2012 Presidential Election? vote12_ot Who did you vote for in the 2012 Presidential Election - Other specify Do you consider yourself to be Protestant, Catholic, Jewish, Muslim, or something else? Do you consider yourself to be Protestant, Catholic, Jewish, Muslim, or something else - Other specify protfaith Within the Protestant faith, do you consider yourself to be: protfaith_ot Within the Protestant faith, do you consider yourself to be: Other specify bornagain Born-again Christian ratt How often attend religious services relginflu How much religious or spiritual beliefs influence daily life agyr In what year were you born zipcod Current zip code Comments Comments agecat Age category racecat Race/ethnic category FIPS FIPS from Sample reg NE DHHS regions [recoded single category as in phone NASIS] Respondent's current employment status [recoded single category as in phone NASIS] Spouse/Partner's current employment status Marr10m Current marital or relationship status Hweight Household weight		
poli How would you describe your political views? poli_ot How would you describe your political views? Other specify part What do you consider yourself politically? part_ot What do you consider yourself politically? Other specify vote12 Who did you vote for in the 2012 Presidential Election? vote12_ot Who did you vote for in the 2012 Presidential Election - Other specify Do you consider yourself to be Protestant, Catholic, Jewish, Muslim, or something else? Do you consider yourself to be Protestant, Catholic, Jewish, Muslim, or something else - Other specify protfaith Within the Protestant faith, do you consider yourself to be: protfaith_ot Within the Protestant faith, do you consider yourself to be: Other specify bornagain Born-again Christian ratt How often attend religious services relginflu How much religious or spiritual beliefs influence daily life agyr In what year were you born zipcod Current zip code Comments Gomments agecat Age category racecat Race/ethnic category FIPS FIPS from Sample reg NE DHHS regions [recoded single category as in phone NASIS] Respondent's current employment status [recoded single category as in phone NASIS] Spouse/Partner's current employment status Marr10m Current marital or relationship status Hweight Household weight		•
poli_ot How would you describe your political views? Other specify part What do you consider yourself politically? part_ot What do you consider yourself politically? Other specify vote12 Who did you vote for in the 2012 Presidential Election? vote12_ot Who did you vote for in the 2012 Presidential Election - Other specify Do you consider yourself to be Protestant, Catholic, Jewish, Muslim, or relgaffil something else? Do you consider yourself to be Protestant, Catholic, Jewish, Muslim, or something else - Other specify protfaith Within the Protestant faith, do you consider yourself to be: protfaith_ot Within the Protestant faith, do you consider yourself to be: Other specify bornagain Born-again Christian ratt How often attend religious services relginflu How much religious or spiritual beliefs influence daily life agyr In what year were you born zipcod Current zip code Comments Comments agecat Age category racecat Race/ethnic category FIPS FIPS from Sample reg NE DHHS regions [recoded single category as in phone NASIS] Respondent's current employment status [recoded single category as in phone NASIS] Spouse/Partner's current employment status Marr10m Current marital or relationship status Hweight Household weight	poli	
part What do you consider yourself politically? part_ot What do you consider yourself politically? Other specify vote12 Who did you vote for in the 2012 Presidential Election? vote12_ot Who did you vote for in the 2012 Presidential Election - Other specify Do you consider yourself to be Protestant, Catholic, Jewish, Muslim, or something else? Do you consider yourself to be Protestant, Catholic, Jewish, Muslim, or something else - Other specify protfaith Within the Protestant faith, do you consider yourself to be: protfaith_ot Within the Protestant faith, do you consider yourself to be: Other specify bornagain Born-again Christian ratt How often attend religious services relginflu How much religious or spiritual beliefs influence daily life agyr In what year were you born zipcod Current zip code Comments Gomments Age category racecat Race/ethnic category FIPS FIPS from Sample reg NE DHHS regions [recoded single category as in phone NASIS] Respondent's current employment status [recoded single category as in phone NASIS] Spouse/Partner's current employment status [recoded single category as in phone NASIS] Spouse/Partner's current employment status Marr10m Current marital or relationship status Hweight Household weight	'	
vote12 Who did you vote for in the 2012 Presidential Election? vote12_ot Who did you vote for in the 2012 Presidential Election - Other specify Do you consider yourself to be Protestant, Catholic, Jewish, Muslim, or something else? Prelgaffil_ot Do you consider yourself to be Protestant, Catholic, Jewish, Muslim, or something else - Other specify protfaith Within the Protestant faith, do you consider yourself to be: protfaith_ot Within the Protestant faith, do you consider yourself to be: Other specify bornagain Born-again Christian ratt How often attend religious services relginflu How much religious or spiritual beliefs influence daily life agyr In what year were you born zipcod Current zip code Comments Comments agecat Age category racecat Race/ethnic category FIPS FIPS from Sample reg NE DHHS regions [recoded single category as in phone NASIS] Respondent's current employment status EMPL employment status Marr10m Current marital or relationship status Hweight Household weight		
vote12 Who did you vote for in the 2012 Presidential Election? vote12_ot Who did you vote for in the 2012 Presidential Election - Other specify Do you consider yourself to be Protestant, Catholic, Jewish, Muslim, or something else? Prelgaffil_ot Do you consider yourself to be Protestant, Catholic, Jewish, Muslim, or something else - Other specify protfaith Within the Protestant faith, do you consider yourself to be: protfaith_ot Within the Protestant faith, do you consider yourself to be: Other specify bornagain Born-again Christian ratt How often attend religious services relginflu How much religious or spiritual beliefs influence daily life agyr In what year were you born zipcod Current zip code Comments Comments agecat Age category racecat Race/ethnic category FIPS FIPS from Sample reg NE DHHS regions [recoded single category as in phone NASIS] Respondent's current employment status EMPL employment status Marr10m Current marital or relationship status Hweight Household weight	part_ot	What do you consider yourself politically? Other specify
relgaffil Do you consider yourself to be Protestant, Catholic, Jewish, Muslim, or something else? Do you consider yourself to be Protestant, Catholic, Jewish, Muslim, or something else - Other specify protfaith Within the Protestant faith, do you consider yourself to be: protfaith_ot Within the Protestant faith, do you consider yourself to be: Other specify bornagain Born-again Christian ratt How often attend religious services relginflu How much religious or spiritual beliefs influence daily life agyr In what year were you born zipcod Current zip code Comments Comments agecat Age category racecat Race/ethnic category FIPS FIPS from Sample reg NE DHHS regions [recoded single category as in phone NASIS] Respondent's current employment status [recoded single category as in phone NASIS] Spouse/Partner's current employment status Marr10m Current marital or relationship status Hweight Household weight		
relgaffil something else? Do you consider yourself to be Protestant, Catholic, Jewish, Muslim, or something else - Other specify Protfaith Within the Protestant faith, do you consider yourself to be: Protfaith_ot Within the Protestant faith, do you consider yourself to be: Protfaith_ot Within the Protestant faith, do you consider yourself to be: Other specify Born-again Christian ratt How often attend religious services relginflu How much religious or spiritual beliefs influence daily life agyr In what year were you born zipcod Current zip code Comments Comments agecat Age category racecat Race/ethnic category FIPS FIPS from Sample reg NE DHHS regions [recoded single category as in phone NASIS] Respondent's current employment status [recoded single category as in phone NASIS] Spouse/Partner's current employment status Marr10m Current marital or relationship status Hweight Household weight	vote12_ot	Who did you vote for in the 2012 Presidential Election - Other specify
Do you consider yourself to be Protestant, Catholic, Jewish, Muslim, or something else - Other specify protfaith Within the Protestant faith, do you consider yourself to be: protfaith_ot Within the Protestant faith, do you consider yourself to be: Other specify bornagain Born-again Christian ratt How often attend religious services relginflu How much religious or spiritual beliefs influence daily life agyr In what year were you born zipcod Current zip code Comments Comments agecat Age category racecat Race/ethnic category FIPS FIPS from Sample reg NE DHHS regions [recoded single category as in phone NASIS] Respondent's current employment status [recoded single category as in phone NASIS] Spouse/Partner's current employment status Marr10m Current marital or relationship status Hweight Household weight	relgaffil	
relgaffil_ot something else - Other specify protfaith Within the Protestant faith, do you consider yourself to be: protfaith_ot Within the Protestant faith, do you consider yourself to be: Other specify bornagain Born-again Christian ratt How often attend religious services relginflu How much religious or spiritual beliefs influence daily life agyr In what year were you born zipcod Current zip code Comments Comments agecat Age category racecat Race/ethnic category FIPS FIPS from Sample reg NE DHHS regions [recoded single category as in phone NASIS] Respondent's current employment status [recoded single category as in phone NASIS] Spouse/Partner's current employment status Marr10m Current marital or relationship status Hweight Household weight	. o.ga	
protfaith_ot Within the Protestant faith, do you consider yourself to be: Other specify bornagain Born-again Christian ratt How often attend religious services relginflu How much religious or spiritual beliefs influence daily life agyr In what year were you born zipcod Current zip code Comments Comments agecat Age category racecat Race/ethnic category FIPS FIPS from Sample reg NE DHHS regions [recoded single category as in phone NASIS] Respondent's current employment status [recoded single category as in phone NASIS] Spouse/Partner's current employment status Marr10m Current marital or relationship status Hweight Household weight	relgaffil_ot	
bornagain Born-again Christian ratt How often attend religious services relginflu How much religious or spiritual beliefs influence daily life agyr In what year were you born zipcod Current zip code Comments Comments agecat Age category racecat Race/ethnic category FIPS FIPS from Sample reg NE DHHS regions [recoded single category as in phone NASIS] Respondent's current employment status [recoded single category as in phone NASIS] Spouse/Partner's current employment status Marr10m Current marital or relationship status Hweight Household weight	protfaith	Within the Protestant faith, do you consider yourself to be:
ratt How often attend religious services relginflu How much religious or spiritual beliefs influence daily life agyr In what year were you born zipcod Current zip code Comments Comments agecat Age category racecat Race/ethnic category FIPS FIPS from Sample reg NE DHHS regions [recoded single category as in phone NASIS] Respondent's current employment status [recoded single category as in phone NASIS] Spouse/Partner's current employment status Marr10m Current marital or relationship status Hweight Household weight	protfaith_ot	Within the Protestant faith, do you consider yourself to be: Other specify
relginflu How much religious or spiritual beliefs influence daily life agyr In what year were you born zipcod Current zip code Comments Comments agecat Age category racecat Race/ethnic category FIPS FIPS from Sample reg NE DHHS regions [recoded single category as in phone NASIS] Respondent's current employment status [recoded single category as in phone NASIS] Spouse/Partner's current employment status SEMP Employment status Marr10m Current marital or relationship status Hweight Household weight	bornagain	Born-again Christian
agyr In what year were you born zipcod Current zip code Comments Comments agecat Age category racecat Race/ethnic category FIPS FIPS from Sample reg NE DHHS regions [recoded single category as in phone NASIS] Respondent's current employment status [recoded single category as in phone NASIS] Spouse/Partner's current employment status Marr10m Current marital or relationship status Hweight Household weight	ratt	How often attend religious services
zipcod Current zip code Comments Comments agecat Age category racecat Race/ethnic category FIPS FIPS from Sample reg NE DHHS regions [recoded single category as in phone NASIS] Respondent's current employment status [recoded single category as in phone NASIS] Spouse/Partner's current employment status Marr10m Current marital or relationship status Hweight Household weight	relginflu	How much religious or spiritual beliefs influence daily life
Comments agecat Age category racecat Race/ethnic category FIPS FIPS from Sample reg NE DHHS regions [recoded single category as in phone NASIS] Respondent's current employment status [recoded single category as in phone NASIS] Spouse/Partner's current employment status SEMP Employment status Marr10m Current marital or relationship status Hweight Household weight	agyr	In what year were you born
agecat Age category racecat Race/ethnic category FIPS FIPS from Sample reg NE DHHS regions [recoded single category as in phone NASIS] Respondent's current employment status [recoded single category as in phone NASIS] Spouse/Partner's current employment status SEMP employment status Marr10m Current marital or relationship status Hweight Household weight	zipcod	Current zip code
racecat Race/ethnic category FIPS FIPS from Sample reg NE DHHS regions [recoded single category as in phone NASIS] Respondent's current employment status [recoded single category as in phone NASIS] Spouse/Partner's current employment status SEMP Current marital or relationship status Hweight Household weight	Comments	Comments
FIPS FIPS from Sample reg NE DHHS regions [recoded single category as in phone NASIS] Respondent's current employment status [recoded single category as in phone NASIS] Spouse/Partner's current employment status SEMP employment status Marr10m Current marital or relationship status Hweight Household weight	agecat	Age category
reg NE DHHS regions [recoded single category as in phone NASIS] Respondent's current employment status [recoded single category as in phone NASIS] Spouse/Partner's current employment status SEMP employment status Marr10m Current marital or relationship status Hweight Household weight	racecat	Race/ethnic category
[recoded single category as in phone NASIS] Respondent's current employment status [recoded single category as in phone NASIS] Spouse/Partner's current employment status Marr10m Current marital or relationship status Hweight Household weight	FIPS	FIPS from Sample
EMPL employment status [recoded single category as in phone NASIS] Spouse/Partner's current employment status Marr10m Current marital or relationship status Hweight Household weight	reg	
SEMP employment status Marr10m Current marital or relationship status Hweight Household weight	EMPL	employment status
Hweight Household weight	SEMP	
Hweight Household weight	Marr10m	1 ,
	T T	<u> </u>

Appendix H: AAPOR Transparency Initiative Immediate Disclosure Items

- 1. Who sponsored the research study: **Introduction**
- 2. Who conducted the research study: Introduction
- 3. If who conducted the study is different from the sponsor, the original sources of funding will also be disclosed: **Introduction**
- 4. The exact wording and presentation of questions and response options whose results are reported. This includes preceding interviewer or respondent instructions and any preceding questions that might reasonably be expected to influence responses to the reported results: **Appendix B**
- 5. A definition of the population under study and its geographic location: **Introduction**
- 6. Dates of data collection: Data Collection Process
- 7. A description of the sampling frame(s) and its coverage of the target population, including mention of any segment of the target population that is not covered by the design. This many include, for example, exclusion of Alaska and Hawaii in U.S. surveys; exclusion of specific provinces or rural areas in international surveys; and exclusion of non-panel members in panel surveys. If possible the estimated size of non-covered segments will be provided. If a size estimate cannot be provided, this will be explained. If no frame or list was utilized, this will be indicated: Sampling Design
- 8. The name of the sample supplier, if the sampling frame and/or the sample itself was provided by a third party: **Sampling Design**
- 9. The methods used to recruit the panel or participants, if the sample was drawn from a pre-recruited panel or pool of respondents: **Not applicable to project**
- 10. A description of the sample design, giving a clear indication of the method by which the respondents were selected, recruited, intercepted or otherwise contacted or encountered, along with any eligibility requirements and/or oversampling. If quotas were used, the variables defining the quotas will be reported. If a within-household selection procedure was used, this will be described. The description of the sampling frame and sample design will include sufficient detail to determine whether the respondents were selected using probability or non-probability methods: Sampling Design
- 11. Method(s) and mode(s) used to administer the survey (e.g., CATI, CAPI, ACASI, IVR, mail survey, web survey) and the language(s) offered: **Mode Selection/Data Collection Process**
- 12. Sample sizes (by sampling frame if more than on was used) and a discussion of the precision of the findings. For probability samples, the estimates of sampling error will be reported, and the discussion will state whether or not the reported margins of sampling error or statistical analyses have been adjusted for the design effect due to weighting, clustering, or other factors. Disclosure requirements for non-probability samples are different because the precision of estimates from such samples is a model-based measure (rather than the average deviation from the population value over all possible samples). Reports of non-probability samples will only provide measures of precision if they are accompanied by a detailed description of how the underlying model was specified, its assumptions validated and the measure(s) calculated. To avoid confusion,

- it is best to avoid using the term "margin of error" or "margin of sampling error" in conjunction with non-probability samples: **Design Effects/ Estimate of Sampling Error**
- 13. A description of how the weights were calculated, including the variables used and the sources of weighting parameters, if weighted estimates are reported: NASIS Sample Weights
- 14. If the results reported are based on multiple samples or multiple modes, the preceding items will be disclosed for each: **Not applicable to project**
- 15. Contact for obtaining more information about the study: Questions