

# 2020 Winter NASIS Methodology Report

Prepared September 2020



Bureau of Sociological Research
Department of Sociology
PO Box 880325 • Lincoln, NE 68588-0325
402-472-3672 (local) • 800-480-4549 (toll free)
bosr@unl.edu • http://bosr.unl.edu/NASIS

# 2020 Winter NASIS (Nebraska Annual Social Indicators Survey)

# **Bureau of Sociological Research**

University of Nebraska-Lincoln

# **Project & Administrative Staff**

Dr. Kristen Olson, Director

Lindsey Witt-Swanson, Associate Director

Amanda Ganshert, Senior Project Manager

Kim Meiergerd, Senior Project Manager

Shanshan Deng, Project Manager II

Mekenzie Kerr, Project Manager II

Robyn Benes Project Manager I

Sean Lamer, Project Manager I

Grace Stallworth, Project Manager I

Monica Yapp, Project Manager I

Jake Connelly, Project Associate

Deb Predmore, Accounting Associate

Bernice Slagle, Office Assistant

# Contents

Introduction	4
Mode Selection	4
Design and Item Selection	4
Sampling Design	5
Experimental Design Treatment	5
Data Collection Process	6
Response Rate	6
Data-Entry Training, Supervision, and Quality Control	6
Processing of Completed Surveys	7
Data Cleaning	7
NASIS Sample Weights	7
Design Effects	1
Questions	2
Appendices	8
Appendix A: Cover Letters, FAQs, and postcards	8
Condition 1	8
Condition 2	15
Condition 3	22
Condition 4	29
Condition 5	36
Appendix B: Survey Instrument	43
Paper (Printed in black & white only)	43
Web	55
Appendix C: NebrASKa Voices Enrollment Card	102
Appendix D: NebrASKa Voices FAQ	103
Appendix E: County Codes (All begin with "31")	105
Appendix F: 2020 Winter NASIS Variables and Descriptions	106
Appendix G: Estimate of Sampling Error	121
Appendix H: AAPOR Transparency Initiative Immediate Disclosure Items	122

# 2020 WINTER NASIS ADMINISTRATION METHODOLOGY REPORT

#### Introduction

This report presents a detailed account of the design and fielding of the 2020 Winter Nebraska Annual Social Indicators Survey (2020 Winter NASIS). Users of the 2020 Winter NASIS data will find it an important reference source for answers to questions about methodology.

The Nebraska Annual Social Indicators Survey was conceived as a vehicle both for producing current, topical information about Nebraskans (age 19 and older) and also for monitoring change in quality of life. As in earlier surveys, 2020 Winter NASIS was a joint effort of the Department of Sociology at the University of Nebraska-Lincoln (UNL) and a variety of University and public agencies. While the final responsibility for the design and fielding of the survey rests with the Bureau of Sociological Research (BOSR), both the costs of the survey and its planning have been shared with the Department of Sociology at UNL as well as the researchers involved, which typically include several state agencies, private non-profit agencies, and other University departments. Additional information concerning who funded specific questions in 2020 Winter NASIS can be obtained by contacting BOSR.

## **Mode Selection**

Historically, NASIS was administered as a telephone interview with adults (age 19 and older) in households in Nebraska with a landline telephone. Due to rising costs associated with declining response rates for telephone surveys, the 2009-2010 NASIS was administered as a mail survey to Nebraska households. Each NASIS since, including 2020 Winter NASIS, has been administered as a mail survey as well. BOSR has used the mail mode in other survey projects, where it has been an efficient and cost-effective method of data collection. In this administration, a web component was also offered to some participants (see Experimental Design Treatment for details).

# **Design and Item Selection**

Each Nebraska Annual Social Indicators Survey is designed to meet the data needs of a diverse group of researchers including UNL faculty and state agencies. In order to meet these needs, the instrument involves multiple stages of development. First, a set of "core" questions is developed. The majority of core items is repeated each year and covers basic demographic information, quality-of-life topics, and general sociological indicators. The core items are intended both to maintain continuity with previous years of NASIS and to provide information on issues of current importance and interest.

The next step in the development of the instrument is to incorporate a second set of questions to meet the data needs of the agencies and organizations purchasing space on the current survey. Interested public agencies and faculty members initially submit questions to be included in the survey. Aside from the core questions, all of those submitting questions are "buyers" (i.e., they contribute toward the cost of the survey in proportion to their data needs). As the questions from each buyer, or client, are submitted, they are formatted to fit in a mail survey. NASIS provides a cost-effective vehicle for collecting information about Nebraskans as clients purchase only the space needed to administer their items and are provided the use of the core items as part of their participation in NASIS.

With the growing interests of clients, NASIS had reached its full capacity of an annual omnibus survey. In order to serve as many researchers as needed, keep respondent burden at a reasonable level, and reduce costs, in November 2017, BOSR administered a clients survey to its past NASIS clients as well as those who had expressed interest in this survey before in an

effort to identify those core items which were less important to researchers as potential candidate items to be trimmed from the core items pool. Based on the results of this web survey and internal reviews, core items were reduced in 2018. BOSR still offers researchers the option to add previous core items back into NASIS as needed as part of their purchased space.

The 2020 Winter NASIS consisted of the core items retained after the review in 2018 and clients' questions covering several issues of interest. A copy of the final, formatted mail survey can be found in Appendix B.

# Sampling Design

In order to meet the research needs of clients and increase the sample coverage, the sampling design of 2020 Winter NASIS mail survey used a postal delivery sequence based sample of household addresses (ABS). The sample included addresses for individuals and households who have an address according to the US Postal Service. Advantages to this type of sampling design include the ability to mail to all sampled addresses as well as a very high coverage (98% for the United States (O'Muircheartaigh, 2012)). To maintain a probability sample, the adult (age 19 or older) in the household with the next birthday after January 1, 2020 was asked to complete the survey.

The sampling design for NASIS has adapted to changes in the survey field over time. Traditionally, the NASIS sample was drawn from a population of non-institutionalized persons in households with telephones who resided in the State of Nebraska during the survey period. Persons under 19 years of age, persons in custodial institutions, in group living quarters, on military bases or reservations, and transient visitors to the state were excluded from the sampling universe. Since its inception in 1977, NASIS used Random Digit Dialing (RDD) procedures to select survey respondents. In 2006, NASIS respondents were drawn from a directory-listed sample of telephone numbers - a change prompted by challenges in sampling related to the proliferation of cell-phone-only adults and increased costs of RDD on the scale of NASIS. In NASIS 2008-2009, the sample design consisted of three segments: (1) a traditional directory listed sample; (2) a sample of participants of the NASIS 2007 (i.e., panel); and (3) an oversample of four counties (Colfax, Dawson, Hall, and Scotts Bluff) in Nebraska with high proportions of Hispanic/Latino residents. In 2009-2010 and 2010-2011, the sampling design utilized was a directory listed address sample. An ABS sample has been used since NASIS 2011-2012.

The sample for 2020 Winter NASIS was purchased from Dynata. A total of 6,000 cases were provided to BOSR by Dynata on January 23, 2020. These addresses were drawn throughout Nebraska with equal probability of selection. Known vacant addresses were excluded from the sampling frame. PO Boxes were only included in the sampling frame if those were the only delivery point for an address.

# **Experimental Design Treatment**

The 2020 Winter NASIS included a single experiment. All sample members were randomly assigned to one of five conditions. The experiment was a push to web design to try to get respondents to complete the questionnaire online. Condition 1 invited respondents to take the survey online only by providing a link in the first letter, postcard, and two additional reminders. Condition 2 invited respondents to take the survey via a paper questionnaire only with a postcard reminder and then two follow-up paper surveys with reminders. Condition 3 offered respondents the choice of taking the survey online or completing the paper questionnaire in each contact with an invitation, a postcard reminder and then two follow-up surveys with reminders. Conditions 4 and 5 invited respondents to take the survey by providing a link in a

letter. Nonrespondents then received a postcard reminder with the link. In Condition 4, the first reminder was a letter with the link, and the second reminder included both the link for the online version of the survey and a paper questionnaire giving them the choice of mode of completion. In Condition 5, both reminders included the link for the online version of the survey and a paper questionnaire again giving them the choice of mode of completion. A variable indicating condition (Condition) and mode of response (Mode) are included in the final dataset.

# **Data Collection Process**

Data were collected between January 30, 2020 and September 1, 2020. The initial survey packet was sent to all sampled addresses on January 30, 2020. In the past a few administrations, BOSR has sent out a future research card along with all other materials in order to give households the chance to be contacted for future research opportunities. Beginning in 2018, this effort has been geared toward building a more robust panel for future research use. In addition to the panelist enrollment card, a separate FAQ sheet which provided detailed answers to the most common concerns respondents are likely to have regarding joining this panel was included in each survey packet. Those who agreed to become a member of the "NebrASKa Voices" panel for future studies were asked to return their completed card separately from the questionnaire using the small, postage-paid envelope BOSR provided to mail it back to BOSR.

In the 2020 winter administration, each survey packet contained a shortened cover letter and FAQ regarding the survey (Appendix A), at least one way to complete the survey (via paper or web - see Appendix B), a panelist enrollment card with NebrASKa Voices FAQ sheet (Appendices C and D), one small postage-paid return envelope and one large postage-paid return envelope if a paper questionnaire was included. The first survey packet also included a \$1 incentive. The first survey packet was sent on January 30, 2020. The survey contained 96 questions in 12 pages when displayed on the paper questionnaire. A reminder postcard (Appendix A) was sent to all sample members about one week after the group's initial mailing (February 10, 2020). In addition to the reminder postcard, a second survey packet (contents discussed above) was sent to all non-responders on February 20, 2020. A third survey packet (contents discussed above) was sent to all remaining non-responders on March 23, 2020. All materials were in English. A total of 1584 completed/partially completed surveys were received and processed by BOSR through September 1, 2020. In late March, BOSR's office was shutdown due to COVID-19 precautions. Working remotely caused delays in mail processing and data entry. Data collection was kept open until data entry was almost completed, thus the extended field period.

# **Response Rate**

A total of 1584 adults returned the 2020 Winter NASIS mail survey. The response rate of 27.9% was calculated using the American Association for Public Opinion Research's (AAPOR) standard definition for Response Rate 2. Of the 6,000 addresses sampled, 5.3% (n=320) were determined to be ineligible (e.g., no such address; vacant), 5.4% (n=326) were undeliverable addresses with unknown eligibility. Refusals (e.g., blank survey returned; letter, phone call, or email stating refusal to participate) and refused mail were obtained from 1.4% (n=84) of the sample.

# **Data-Entry Training, Supervision, and Quality Control**

Data entry was completed by professional data-entry staff. Many of the data-entry workers had previous experience in data entry using Epi Info 6 on other mail survey projects. The data-entry staff was supervised by permanent BOSR project staff.

Data entry was completed in two steps. First, one data-entry worker would enter responses from a single survey. Second, another data-entry worker would re-key the survey and be alerted to any discrepancies with the first entry. Supervisory staff members were available to answer questions about discrepancies or illegible responses. The data-entry staff is paid by the hour, not by the number of surveys entered. This method of payment is used so that we can ensure the high quality of the data collected by our staff.

# **Processing of Completed Surveys**

The data were collected from January 30, 2020 to September 1, 2020. Completed surveys were received from a total of 1584 respondents. As previously mentioned, paper surveys were data-entered using Epi Info 6 software with data saved on a networked file server. Each day, automatic backups were made of all directories containing information relevant to the survey.

For surveys completed via web, respondents entered their responses directly into a computerized instrument, and therefore required no additional data entry or data processing steps. The survey data were recorded in Qualtrics and stored on a secure server located within the Sociology Department at UNL after being exported.

# **Data Cleaning**

The data are recorded and stored on a secure server located within the Sociology Department at UNL. The Statistical Package for the Social Sciences (SPSS) software package was used to process and document the dataset. The first step in data cleaning was to run frequency distributions on each of the variables in the survey. The second step was to generate variable and value labels (attempts were made to match the variable names and values for core items that appeared in previous NASIS administration periods). The final step in data cleaning was to recode all open-ended "other" responses on core variables and check for out-of-range values on all survey items. Recoding was done to correct for the most obvious errors/inconsistencies in the data. Some open-ended information, such as the county codes, were assigned numeric codes by the BOSR staff and also merged with the remainder of the data. The county codes are listed in Appendix E.

Since the data collected contains information specific to the topic, additional decisions related to cleaning and recoding of the data will be left to the client to ensure final data quality. It should be noted, too, that due to the nature of mail surveys, respondents do not always follow the instructions for skip patterns within the survey. Inconsistencies, which are common in mail surveys, will still exist in the data.

The cleaned, coded data were stored in an SPSS system file. A list of all variables in the archive file and the variable names used in the SPSS system file for each variable are included in Appendix F. Datasets for users involving subsets of items in the file were generated by selecting the appropriate items from this main file.

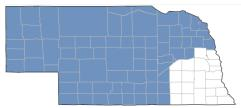
The most economical and flexible manner to use the NASIS data is by using the SPSS for Windows software program. It is also possible to produce a dataset for SAS, among other possible data formats. Any additional needs or questions concerning the NASIS dataset should be directed to the Bureau of Sociological Research.

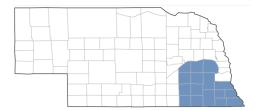
# **NASIS Sample Weights**

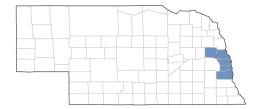
The data were weighted in three ways to account for the within household probability of selection, nonresponse, and population characteristics. First, data were weighted by the number of adults living in the household (Hwat) in order to adjust for within-household selection

probability. Then the data were weighted for nonresponse (NRwt) by state region (reg\_wt). Please refer to Figure 1 for a description of the regions. Third, poststratification weights were applied based on region (reg\_wt), age (age\_grp), and sex (sex) in order for the data to more closely resemble the population (post\_cat). Hotdeck imputation was used to provide complete data on age and sex for weighting. Table 1 shows the poststratification groups and the population counts from the 2018 American Community Survey (ACS) for each group. The ACS age category for early adults includes 18 year olds. However, the age of majority in Nebraska is 19 years old meaning that the given ACS age categories do not perfectly provide the necessary data. As a result, the number of 19 year olds was calculated as 1% of the overall Nebraska population.

Figure 1 Definitions of Regions







## **Central and West**

Adams	Dundy	Loup
Antelope	Franklin	McPherson
Arthur	Frontier	Madison
Banner	Furnas	Merrick
Blaine	Garden	Morrill
Boone	Garfield	Nance
Box Butte	Gosper	Nuckolls
Boyd	Grant	Perkins
Brown	Greeley	Phelps
Buffalo	Hall	Pierce
Burt	Hamilton	Platte
Cedar	Harlan	Red Willow
Chase	Hayes	Rock
Cherry	Hitchcock	Scotts Bluff
Cheyenne	Holt	Sheridan
Clay	Hooker	Sherman
Colfax	Howard	Sioux
Cuming	Kearney	Stanton
Custer	Keith	Thomas
Dakota	Keya Paha	Thurston
Dawes	Kimball	Valley
Dawson	Knox	Wayne
Deuel	Lincoln	Webster
Dixon	Logan	

# **Southeast**

Butler	Nemaha	Saline
Fillmore	Otoe	Saunders
Gage	Pawnee	Seward
Jefferson	Polk	Thayer
Johnson	Richardson	York
Lancaster		

# Midland

Cass Dodge Douglas Sarpy Washington Table 1. Population counts by region, age group, and sex

	Central and West	Midland	Southeast	Total
19-44 Female	176,978	87,136	156,010	420,124
19-44 Male	185,660	90,032	168,824	444,516
45-64 Female	156,704	66,829	111,166	334,699
45-64 Male	159,794	64,959	111,379	336,132
65+ Female	122,256	38,174	77,683	238,113
65+Male	100,982	31,047	62,736	194,765
Total	902,374	378,177	687,798	1,968,349

Tables 2 and 3 display ACS frequencies and its comparison to NASIS weighted and unweighted frequencies. Sampling (Hwat), nonresponse (NRwt), and poststratification (post\_cat) weights were multiplied together and rescaled (Rescale) to create the final weight. The variables used in weighting are available upon request. The final weight in the dataset is called Pwate.

Table 2 Representativeness of 2020 Winter NASIS Sample by Region of State (Percentage

Distribution by Region)

	Based on 2018 ACS	NASIS,	NASIS,
Category	Estimate	Unweighted	Weighted By Pwate
Central and West	45.8%	32.1%	45.8%
Midland (Omaha Area)	19.2%	40.8%	19.2%
Southeast	34.9%	27.1%	34.9%
Total	100%	100%	100%

Table 3 Representativeness of 2020 Winter NASIS Sample by Age and Sex (Percentage Distribution in Age and Sex Categories)\*

Distribution in Age a	ind dex dategories)		
	Based on 2018 ACS	NASIS,	NASIS,
Category	Estimate	Unweighted	Weighted By Pwate
Age Group:		-	-
19 – 44	43.9%	29.1%	43.4%
45 – 64	34.1%	37.1%	34.1%
65+	22.0%	33.8%	22.4%
Sex:			
Males	49.6%	41.1%	49.4%
Females	50.4%	58.9%	50.6%
Total	100%	100%	100%

<sup>\*</sup>Weighted estimates are calculated using imputed variables. The frequencies above are of the variables before impurtation. As a result, the weighted frequencies do not exactly match the 2018 ACS estimates.

# **Design Effects**

Since the 2020 Winter NASIS used simple random sampling, there is no loss in precision due to the sampling design. The design effect due to weighting adjustments is 1.64, which represents the loss in statistical efficiency that results from unequal weights<sup>1</sup>. Appropriate adjustments need

<sup>&</sup>lt;sup>1</sup> The formula used is:  $1 + cv^2(w) = \frac{n(\sum_{i=1}^{n} w_i^2)}{(\sum_{i=1}^{n} w_i)^2}$ 

to be incorporated into statistical tests when using 2020 Winter NASIS data. See Appendix G for more information.

# **Questions**

Any questions regarding this report or the data collected can be directed to the Bureau of Sociological Research at the University of Nebraska-Lincoln by calling (402) 472-3672 or by sending an e-mail to bosr@unl.edu.

# **Appendices**

# Appendix A: Cover Letters, FAQs, and postcards

Condition 1

First Mailing - Cover Letter and FAQ



BUREAU OF SOCIOLOGICAL RESEARCH

Department of Sociology 907 Oldfather Hall P.O. Box 880325 Lincoln, NE 68588-0325 (402) 472-3672 FAX (402) 472-4568 1-800-480-4549 Email: bosn@unl.edu

DATE

[City] Resident «Street» «Apt» «City», «STATE\_ABBR» «ZIP»-«ZIP4»

Dear [City] Resident,

I am writing to ask for your household's help with a survey called the Nebraska Annual Social Indicators Survey, also called the NASIS. The questions on this survey come from multiple researchers and cover a variety of topics. The researchers have pooled their limited resources to be able to do this survey. NASIS results are used by these and other researchers, non-profits, and state agencies. They are also used for student training and for student research papers.

This effort can only be successful with your help. We need the adult (age 19 or over) from your household who has the next birthday after January 1, 2020 to do the survey.

To access this survey online, please go to the link listed below and enter your unique identification number.

Survey Link: Unique Identification Number:

More information about the survey can be found on the enclosed sheet. We have enclosed a small gift of \$1 to thank you for helping with the survey.

Sincerely,

Lindsey Witt-Swanson Associate Director

Bureau of Sociological Research University of Nebraska-Lincoln

Lindey Witt-Swanson

907 Oldfather Hall / P.O. Box 880325 / Lincoln, NE 68588-0325 / (402)472-3672 / 1-800-480-4549 / bosn@unl.edu





Why did this survey come to my house? We sent the survey to a small number of randomly chosen Nebraska addresses. Answers from these households will represent the entire state.

Who should do the survey? The adult age 19 or older in your household who has the next birthday after January 1, 2020. This helps the survey represent all Nebraskans.

What should this person do? Answer the questions online using the provided link and unique identification number. The survey takes around 15 minutes.

Who is asking these questions? Researchers at the UNL Sociology Department, UNL College of Journalism and Mass Communications, UNL School of Natural Resources, NET, 4-H Nebraska, and Nebraska Department of Health and Human Services have pooled their resources to do this survey. This uses limited resources more responsibly and reduces the number of surveys people are asked to do.

Has this study been approved by the University? Yes. The UNL Institutional Review Board approved the survey. (IRB# 20160816236FB).

Is this voluntary? Yes.

Will my answers be kept confidential? Yes. Your answers will be combined with other people's answers in all reports, papers, presentations, and other analyses so nobody can tell who gave which answers. No identifying information will be reported. Thus, there are no known risks to participating.

Who uses this information? The primary users are the researchers who came together to do the survey. We will also share the survey data and analyses with other researchers, state government employees, non-profit organizations, or media. Instructors use the data to teach students, and students use it for research.

Who do I contact if I have questions about the survey? The Bureau of Sociological Research (1-800-480-4549 or email bosr@unl.edu).

Who do I contact if I have questions about my rights as a research participant? The UNL Institutional Review Board. 402-472-6965.

What is the future research card? This card gives you the chance to be contacted for future research opportunities. You can complete this survey whether or not you decide to return the future research card.

907 Oldfather Hall / P.O. Box 880325 / Lincoln, NE 68588-0325 / [402]472-3672 / 1-800-480-4549 / bosr@uni.edu

## Reminder Postcard

#### Front:



DEPARTMENT OF SOCIOLOGY Bureau of Sociological Research

907 Oldfather Hall P.O. Box 880325 Lincoln, NE 68588-0325

RETURN SERVICE REQUESTED

NON PROFIT US POSTAGE PAID UNL

# Back:

## DATE

Dear [City] Resident,

Last week we reached out to you to ask for your household's help with the NASIS. If you have already done it, thank you! If not, please do so. We really need your help. Remember to have the adult (age 19 or older) in your household with the next birthday after January 1, 2020 do the survey so the results will be valid.

To access the survey online, please go to the link listed below and enter your unique identification number:

# Survey Link: Unique Identification Number:

The survey will help researchers better understand the views, experiences, and needs of Nebraskans. Your participation is voluntary, but will help researchers and students a great deal. And your responses will be kept completely confidential.

Thank you for your time.

Lindsey Witt-Swanson Bureau of Sociological Research University of Nebraska-Lincoln



BUREAU OF SOCIOLOGICAL RESEARCH

Department of Sociology 907 Oldfather Hall P.O. Box 880325 Lincoln, NE 68588-0325 (402) 472-3672 FAX (402) 472-4568 1-800-480-4549 Email: bosr@unl.edu

DATE

«City» Resident «Addy1» «Addy2» «City», «STATE\_ABBR» «ZIP»-«ZIP4»

Dear [City] Resident,

A few weeks ago we asked your household to complete the 2020 Nebraska Annual Social Indicators Survey (NASIS). We have not yet received your household's completed survey.

The NASIS has been conducted since 1977. Results have been presented at scientific meetings, published in books and articles, and covered in the news. We hope to continue this tradition. The questions asked on this year's survey will contribute to research, education, and state government decisions. We need the adult (age 19 or over) from your household who has the next birthday after January 1, 2020 to do the survey.

To complete this survey online, please go to the link listed below and enter your unique identification number.

Survey Link: Unique Identification Number:

More information about the survey can be found on the enclosed sheet.

Sincerely,

Lindsey Witt-Swanson Associate Director

Bureau of Sociological Research University of Nebraska-Lincoln

Lindey Witt-Swanson

907 Oldfather Hall / P.O. Box 880325 / Lincoln, NE 68588-0325 / (402)472-3672 / 1-800-480-4549 / bosn@uni.edu





Why did this survey come to my house? We sent the survey to a small number of randomly chosen Nebraska addresses. Answers from these households will represent the entire state.

Who should do the survey? The adult age 19 or older in your household who has the next birthday after January 1, 2020. This helps the survey represent all Nebraskans.

What should this person do? Answer the questions online using the provided link and unique identification number. The survey takes around 15 minutes.

Who is asking these questions? Researchers at the UNL Sociology Department, UNL College of Journalism and Mass Communications, UNL School of Natural Resources, NET, 4-H Nebraska, and Nebraska Department of Health and Human Services have pooled their resources to do this survey. This uses limited resources more responsibly and reduces the number of surveys people are asked to do.

Has this study been approved by the University? Yes. The UNL Institutional Review Board approved the survey. (IRB# 20160816236FB).

Is this voluntary? Yes.

Will my answers be kept confidential? Yes. Your answers will be combined with other people's answers in all reports, papers, presentations, and other analyses so nobody can tell who gave which answers. No identifying information will be reported. Thus, there are no known risks to participating.

Who uses this information? The primary users are the researchers who came together to do the survey. We will also share the survey data and analyses with other researchers, state government employees, non-profit organizations, or media. Instructors use the data to teach students, and students use it for research.

Who do I contact if I have questions about the survey? The Bureau of Sociological Research (1-800-480-4549 or email bosr@unl.edu).

Who do I contact if I have questions about my rights as a research participant? The UNL Institutional Review Board. 402-472-6965.

What is the future research card? This card gives you the chance to be contacted for future research opportunities. You can complete this survey whether or not you decide to return the future research card

907 Oldfather Hall / P.O. Box 880325 / Lincoln, NE 68588-0325 / [402]472-3672 / 1-800-480-4549 / bosr@uni.edu



BUREAU OF SOCIOLOGICAL RESEARCH

Department of Sociology 907 Oldfather Hall P.O. Box 880325 Lincoln, NE 68588-0325 (402) 472-3672 FAX (402) 472-4568 1-800-480-4549 Email: bosn@unl.edu

DATE

«City» Resident «Addy1» «Addy2» «City», «STATE\_ABBR» «ZIP»-«ZIP4»

Dear [City] Resident,

About a month ago we asked your household for help with the 2020 Nebraska Annual Social Indicators Survey (NASIS). We have not yet received your household's completed survey and are writing again to ask for your help.

The NASIS has been conducted for 44 years. Researchers, state agencies, and non-profits have presented findings to professional organizations, government decision-makers, and news reporters and published it in books and articles. We hope to continue providing data for these teams to share with the public. We need the adult (age 19 or over) from your household who has the next birthday after January 1, 2020 to do the survey.

To complete this survey online, please go to the link listed below and enter your unique identification number.

Survey Link: Unique Identification Number:

More information about the survey can be found on the enclosed sheet.

Sincerely,

Lindsey Witt-Swanson Associate Director

Bureau of Sociological Research University of Nebraska-Lincoln

Lindey Witt-Swanson

907 Oldfather Hall / P.O. Box 880325 / Lincoln, NE 68588-0325 / (402)472-3672 / 1-800-480-4549 / bosr@unl.edu





Why did this survey come to my house? We sent the survey to a small number of randomly chosen Nebraska addresses. Answers from these households will represent the entire state.

Who should do the survey? The adult age 19 or older in your household who has the next birthday after January 1, 2020. This helps the survey represent all Nebraskans.

What should this person do? Answer the questions online using the provided link and unique identification number. The survey takes around 15 minutes.

Who is asking these questions? Researchers at the UNL Sociology Department, UNL College of Journalism and Mass Communications, UNL School of Natural Resources, NET, 4-H Nebraska, and Nebraska Department of Health and Human Services have pooled their resources to do this survey. This uses limited resources more responsibly and reduces the number of surveys people are asked to do.

Has this study been approved by the University? Yes. The UNL Institutional Review Board approved the survey. (IRB# 20160816236FB).

Is this voluntary? Yes.

Will my answers be kept confidential? Yes. Your answers will be combined with other people's answers in all reports, papers, presentations, and other analyses so nobody can tell who gave which answers. No identifying information will be reported. Thus, there are no known risks to participating.

Who uses this information? The primary users are the researchers who came together to do the survey. We will also share the survey data and analyses with other researchers, state government employees, non-profit organizations, or media. Instructors use the data to teach students, and students use it for research.

Who do I contact if I have questions about the survey? The Bureau of Sociological Research (1-800-480-4549 or email bosr@unl.edu).

Who do I contact if I have questions about my rights as a research participant? The UNL Institutional Review Board. 402-472-6965.

What is the future research card? This card gives you the chance to be contacted for future research opportunities. You can complete this survey whether or not you decide to return the future research card.

907 Oldfather Hall / P.O. Box 880325 / Lincoln, NE 68588-0325 / [402]472-3672 / 1-800-480-4549 / bosr@uni.edu

# First Mailing - Cover Letter and FAQ



BUREAU OF SOCIOLOGICAL RESEARCH

Department of Sociology 907 Oldfather Hall P.O. Box 880325 Lincoln, NE 68588-0325 (402) 472-4568 FAX (402) 472-4568 1-800-480-4549 Email: bosn@unl.edu

January 31, 2020

«City» Resident «Addy1» «Addy2» «City», «STATE\_ABBR» «ZIP»-«ZIP4»

Dear «City» Resident,

I am writing to ask for your household's help with a survey called the Nebraska Annual Social Indicators Survey, also called the NASIS. The questions on this survey come from multiple researchers and cover a variety of topics. The researchers have pooled their limited resources to be able to do this survey. NASIS results are used by these and other researchers, non-profits, and state agencies. They are also used for student training and for student research papers.

This effort can only be successful with your help. We need the adult (age 19 or over) from your household who has the next birthday after January 1, 2020 to do the survey.

Please complete and return the enclosed paper questionnaire.

More information about the survey can be found on the enclosed sheet. We have enclosed a small gift of \$1 to thank you for helping with the survey.

Sincerely,

Lindsey Witt-Swanson Associate Director

Bureau of Sociological Research University of Nebraska-Lincoln

Linder Witt-Swanson

907 Oldfather Hall / P.O. Box 880325 / Lincoln, NE 68588-0325 / (402)472-3672 / 1-800-480-4549 / bosn@unl.edu

elDa





Why did this survey come to my house? We sent the survey to a small number of randomly chosen Nebraska addresses. Answers from these households will represent the entire state.

Who should do the survey? The adult age 19 or older in your household who has the next birthday after January 1, 2020. This helps the survey represent all Nebraskans.

What should this person do? Answer the questions and return the survey in the return envelope. The survey takes around 15 minutes.

Who is asking these questions? Researchers at the UNL Sociology Department, UNL College of Journalism and Mass Communications, UNL School of Natural Resources, NET, 4-H Nebraska, and Nebraska Department of Health and Human Services have pooled their resources to do this survey. This uses limited resources more responsibly and reduces the number of surveys people are asked to do.

Has this study been approved by the University? Yes. The UNL Institutional Review Board approved the survey. (IRB# 20160816236FB).

Is this voluntary? Yes.

Will my answers be kept confidential? Yes. Your answers will be combined with other people's answers in all reports, papers, presentations, and other analyses so nobody can tell who gave which answers. No identifying information will be reported. Thus, there are no known risks to participating.

Who uses this information? The primary users are the researchers who came together to do the survey. We will also share the survey data and analyses with other researchers, state government employees, non-profit organizations, or media. Instructors use the data to teach students, and students use it for research.

Who do I contact if I have questions about the survey? The Bureau of Sociological Research (1-800-480-4549 or email bosr@unl.edu).

Who do I contact if I have questions about my rights as a research participant? The UNL Institutional Review Board. 402-472-6965.

What is the future research card? This card gives you the chance to be contacted for future research opportunities. You can complete this survey whether or not you decide to return the future research card.

907 Oldfather Hall / P.O. Box 880325 / Lincoln, NE 68588-0325 / (402)472-3672 / 1-800-480-4549 / bosn@unl.edu

# Reminder Postcard

#### Front:



# Back:

## DATE

Dear [City] Resident,

Last week we reached out to you to ask for your household's help with the NASIS. If you have already done it, thank you! If not, please do so. We really need your help. Remember to have the adult (age 19 or older) in your household with the next birthday after January 1, 2020 do the survey so the results will be valid.

Please complete and return the questionnaire we sent your household. If you need another copy, please call 1-800-480-4549.

The survey will help researchers better understand the views, experiences, and needs of Nebraskans. Your participation is voluntary, but will help researchers and students a great deal. And your responses will be kept completely confidential.

Thank you for your time.

Lindsey Witt-Swanson Bureau of Sociological Research University of Nebraska-Lincoln



BUREAU OF SOCIOLOGICAL RESEARCH

Department of Sociology 907 Oldfather Hall P.O. Box 880325 Lincoln, NE 68588-03672 (402) 472-3672 FAX (402) 472-4568 1-800-480-4549 Email: bosn@unl.edu

DATE

«City» Resident «Addy1» «Addy2» «City», «STATE\_ABBR» «ZIP»-«ZIP4»

Dear [City] Resident,

About a month ago we asked your household for help with the 2020 Nebraska Annual Social Indicators Survey (NASIS). We have not yet received your household's completed survey and are writing again to ask for your help.

The NASIS has been conducted for 44 years. Researchers, state agencies, and non-profits have presented findings to professional organizations, government decision-makers, and news reporters and published it in books and articles. We hope to continue providing data for these teams to share with the public. We need the adult (age 19 or over) from your household who has the next birthday after January 1, 2020 to do the survey.

Please complete and return the enclosed paper questionnaire.

More information about the survey can be found on the enclosed sheet.

Sincerely,

Lindsey Witt-Swanson Associate Director

Bureau of Sociological Research University of Nebraska-Lincoln

Linder Witt-Swanson

907 Oldfather Hall / P.O. Box 880325 / Lincoln, NE 68588-0325 / (402)472-3672 / 1-800-480-4549 / bost@unl.edu





Why did this survey come to my house? We sent the survey to a small number of randomly chosen Nebraska addresses. Answers from these households will represent the entire state.

Who should do the survey? The adult age 19 or older in your household who has the next birthday after January 1, 2020. This helps the survey represent all Nebraskans.

What should this person do? Answer the questions and return the survey in the return envelope. The survey takes around 15 minutes.

Who is asking these questions? Researchers at the UNL Sociology Department, UNL College of Journalism and Mass Communications, UNL School of Natural Resources, NET, 4-H Nebraska, and Nebraska Department of Health and Human Services have pooled their resources to do this survey. This uses limited resources more responsibly and reduces the number of surveys people are asked to do.

Has this study been approved by the University? Yes. The UNL Institutional Review Board approved the survey. (IRB# 20160816236FB).

Is this voluntary? Yes.

Will my answers be kept confidential? Yes. Your answers will be combined with other people's answers in all reports, papers, presentations, and other analyses so nobody can tell who gave which answers. No identifying information will be reported. Thus, there are no known risks to participating.

Who uses this information? The primary users are the researchers who came together to do the survey. We will also share the survey data and analyses with other researchers, state government employees, non-profit organizations, or media. Instructors use the data to teach students, and students use it for research.

Who do I contact if I have questions about the survey? The Bureau of Sociological Research (1-800-480-4549 or email bosr@unl.edu).

Who do I contact if I have questions about my rights as a research participant? The UNL Institutional Review Board. 402-472-6965.

What is the future research card? This card gives you the chance to be contacted for future research opportunities. You can complete this survey whether or not you decide to return the future research card.

907 Oldfather Hall / P.O. Box 880325 / Lincoln, NE 68588-0325 / (402)472-3672 / 1-800-480-4549 / bosr@unl.edu



BUREAU OF SOCIOLOGICAL RESEARCH

Department of Sociology 907 Oldfather Hall P.O. Box 880325 Lincoln, NE 68588-0325 (402) 472-3672 FAX (402) 472-4568 1-800-480-4549 Email: bosn@unl.edu

DATE

«City» Resident «Addy1» «Addy2» «City», «STATE\_ABBR» «ZIP»-«ZIP4»

Dear [City] Resident,

A few weeks ago we asked your household to complete the 2020 Nebraska Annual Social Indicators Survey (NASIS). We have not yet received your household's completed survey.

The NASIS has been conducted since 1977. Results have been presented at scientific meetings, published in books and articles, and covered in the news. We hope to continue this tradition. The questions asked on this year's survey will contribute to research, education, and state government decisions. We need the adult (age 19 or over) from your household who has the next birthday after January 1, 2020 to do the survey.

Please complete and return the enclosed paper questionnaire.

More information about the survey can be found on the enclosed sheet.

Sincerely.

Lindsey Witt-Swanson Associate Director

Bureau of Sociological Research University of Nebraska-Lincoln

Lindey Witt-Swanson

907 Oldfather Hall / P.O. Box 880325 / Lincoln, NE 68588-0325 / (402)472-3672 / 1-800-480-4549 / bost@unl.edu





Why did this survey come to my house? We sent the survey to a small number of randomly chosen Nebraska addresses. Answers from these households will represent the entire state.

Who should do the survey? The adult age 19 or older in your household who has the next birthday after January 1, 2020. This helps the survey represent all Nebraskans.

What should this person do? Answer the questions and return the survey in the return envelope. The survey takes around 15 minutes.

Who is asking these questions? Researchers at the UNL Sociology Department, UNL College of Journalism and Mass Communications, UNL School of Natural Resources, NET, 4-H Nebraska, and Nebraska Department of Health and Human Services have pooled their resources to do this survey. This uses limited resources more responsibly and reduces the number of surveys people are asked to do.

Has this study been approved by the University? Yes. The UNL Institutional Review Board approved the survey. (IRB# 20160816236FB).

Is this voluntary? Yes.

Will my answers be kept confidential? Yes. Your answers will be combined with other people's answers in all reports, papers, presentations, and other analyses so nobody can tell who gave which answers. No identifying information will be reported. Thus, there are no known risks to participating.

Who uses this information? The primary users are the researchers who came together to do the survey. We will also share the survey data and analyses with other researchers, state government employees, non-profit organizations, or media. Instructors use the data to teach students, and students use it for research.

Who do I contact if I have questions about the survey? The Bureau of Sociological Research (1-800-480-4549 or email bosr@unl.edu).

Who do I contact if I have questions about my rights as a research participant? The UNL Institutional Review Board. 402-472-6965.

What is the future research card? This card gives you the chance to be contacted for future research opportunities. You can complete this survey whether or not you decide to return the future research card.

907 Oldfather Hall / P.O. Box 880325 / Lincoln, NE 68588-0325 / (402)472-3672 / 1-800-480-4549 / bosr@unl.edu

# First Mailing - Cover Letter and FAQ



BUREAU OF SOCIOLOGICAL RESEARCH

Department of Sociology 907 Oldfather Hall P.O. Box 880325 Lincoln, NE 68588-0325 (402) 472-3672 FAX (402) 472-4568 1-800-480-4549

Email: bosr@unl.edu

DATE

«City» Resident «Addy1» «Addy2» «City», «STATE\_ABBR» «ZIP»-«ZIP4»

Dear «City» Resident,

I am writing to ask for your household's help with a survey called the Nebraska Annual Social Indicators Survey, also called the NASIS. The questions on this survey come from multiple researchers and cover a variety of topics. The researchers have pooled their limited resources to be able to do this survey. NASIS results are used by these and other researchers, non-profits, and state agencies. They are also used for student training and for student research papers.

This effort can only be successful with your help. We need the adult (age 19 or over) from your household who has the next birthday after January 1, 2020 to do the survey.

We have made the survey available online because it allows us to collect the information more quickly and to be more responsible with our research money. However, because some people don't use the internet and it is important that we hear from all households, we've also enclosed a paper copy and a postage-paid return envelope. To access this survey online, please go to the link listed below and enter your unique identification number.

Survey Link: Unique Identification Number:

If you do not want to do the survey online, please complete and return the enclosed paper questionnaire.

More information about the survey can be found on the enclosed sheet. We have enclosed a small gift of \$1 to thank you for helping with the survey.

Sincerely,

Lindsey Witt-Swanson Associate Director

Bureau of Sociological Research University of Nebraska-Lincoln

Linder Witt-Swanson

907 Oldfather Hall / P.O. Box 880325 / Lincoln, NE 68588-0325 / (402)472-3672 / 1-800-480-4549 / bosr@unl.edu





Why did this survey come to my house? We sent the survey to a small number of randomly chosen Nebraska addresses. Answers from these households will represent the entire state.

Who should do the survey? The adult age 19 or older in your household who has the next birthday after January 1, 2020. This helps the survey represent all Nebraskans.

What should this person do? Answer the questions either online using the provided link and unique identification number or by paper and return the survey in the return envelope. The survey takes around 15 minutes.

Who is asking these questions? Researchers at the UNL Sociology Department, UNL College of Journalism and Mass Communications, UNL School of Natural Resources, NET, 4-H Nebraska, and Nebraska Department of Health and Human Services have pooled their resources to do this survey. This uses limited resources more responsibly and reduces the number of surveys people are asked to do.

Has this study been approved by the University? Yes. The UNL Institutional Review Board approved the survey. (IRB# 20160816236FB).

Is this voluntary? Yes.

Will my answers be kept confidential? Yes. Your answers will be combined with other people's answers in all reports, papers, presentations, and other analyses so nobody can tell who gave which answers. No identifying information will be reported. Thus, there are no known risks to participating.

Who uses this information? The primary users are the researchers who came together to do the survey. We will also share the survey data and analyses with other researchers, state government employees, non-profit organizations, or media. Instructors use the data to teach students, and students use it for research.

Who do I contact if I have questions about the survey? The Bureau of Sociological Research (1-800-480-4549 or email bosr@unl.edu).

Who do I contact if I have questions about my rights as a research participant? The UNL Institutional Review Board. 402-472-6965.

What is the future research card? This card gives you the chance to be contacted for future research opportunities. You can complete this survey whether or not you decide to return the future research card.

907 Oldfather Hall / P.O. Box 880325 / Lincoln, NE 68588-0325 / (402)472-3672 / 1-800-480-4549 / bosn@unl.edu

## Reminder Postcard

## Front:



DEPARTMENT OF SOCIOLOGY Bureau of Sociological Research NON PROFIT US POSTAGE PAID UNL

907 Oldfather Hall P.O. Box 880325 Lincoln, NE 68588-0325

RETURN SERVICE REQUESTED

#### Back:

#### DATE

Dear [City] Resident,

Last week we reached out to you to ask for your household's help with the NASIS. If you have already done it, thank you! If not, please do so. We really need your help. Remember to have **the adult (age 19 or older) in your household with the next birthday after January 1, 2020** do the survey so the results will be valid.

To access the survey online, please go to the link listed below and enter your unique identification number:

#### Survey Link: Unique Identification Number:

If you prefer to respond by mail, please complete and return the questionnaire we sent your household. If you need another paper copy, please call 1-800-480-4549.

The survey will help researchers better understand the views, experiences, and needs of Nebraskans. Your participation is voluntary, but will help researchers and students a great deal. And your responses will be kept completely confidential.

Thank you for your time.

Lindsey Witt-Swanson Bureau of Sociological Research University of Nebraska-Lincoln



BUREAU OF SOCIOLOGICAL RESEARCH

Department of Sociology 907 Oldfather Hall P.O. Box 880325 Lincoln, NE 68588-0325 (402) 472-3672 FAX (402) 472-4568 1-800-480-4549 Email: bosr@unl.edu

DATE

«City» Resident «Addy1» «Addy2» «City», «STATE\_ABBR» «ZIP»-«ZIP4»

Dear [City] Resident,

A few weeks ago we asked your household to complete the 2020 Nebraska Annual Social Indicators Survey (NASIS). We have not yet received your household's completed survey.

The NASIS has been conducted since 1977. Results have been presented at scientific meetings, published in books and articles, and covered in the news. We hope to continue this tradition. The questions asked on this year's survey will contribute to research, education, and state government decisions. We need the adult (age 19 or over) from your household who has the next birthday after January 1, 2020 to do the survey.

We have made the survey available online because it allows us to collect the information more quickly and to be more responsible with our research money. However, because some people don't use the internet and it is important that we hear from all households, we've also enclosed a paper copy and a postage-paid return envelope. To complete this survey online, please go to the link listed below and enter your unique identification number.

Survey Link: Unique Identification Number:

If you do not want to do the survey online, please complete and return the enclosed paper questionnaire.

More information about the survey can be found on the enclosed sheet.

Sincerely,

Lindsey Witt-Swanson Associate Director

Bureau of Sociological Research University of Nebraska-Lincoln

Lindey Witt-Swanson

907 Oldfather Hall / P.O. Box 880325 / Lincoln, NE 68588-0325 / (402)472-3672 / 1-800-480-4549 / bosr@unl.edu

eID s





Why did this survey come to my house? We sent the survey to a small number of randomly chosen Nebraska addresses. Answers from these households will represent the entire state.

Who should do the survey? The adult age 19 or older in your household who has the next birthday after January 1, 2020. This helps the survey represent all Nebraskans.

What should this person do? Answer the questions either online using the provided link and unique identification number or by paper and return the survey in the return envelope. The survey takes around 15 minutes.

Who is asking these questions? Researchers at the UNL Sociology Department, UNL College of Journalism and Mass Communications, UNL School of Natural Resources, NET, 4-H Nebraska, and Nebraska Department of Health and Human Services have pooled their resources to do this survey. This uses limited resources more responsibly and reduces the number of surveys people are asked to do.

Has this study been approved by the University? Yes. The UNL Institutional Review Board approved the survey. (IRB# 20160816236FB).

Is this voluntary? Yes.

Will my answers be kept confidential? Yes. Your answers will be combined with other people's answers in all reports, papers, presentations, and other analyses so nobody can tell who gave which answers. No identifying information will be reported. Thus, there are no known risks to participating.

Who uses this information? The primary users are the researchers who came together to do the survey. We will also share the survey data and analyses with other researchers, state government employees, non-profit organizations, or media. Instructors use the data to teach students, and students use it for research.

Who do I contact if I have questions about the survey? The Bureau of Sociological Research (1-800-480-4549 or email bosr@unl.edu).

Who do I contact if I have questions about my rights as a research participant? The UNL Institutional Review Board. 402-472-6965.

What is the future research card? This card gives you the chance to be contacted for future research opportunities. You can complete this survey whether or not you decide to return the future research card.

907 Oldfather Hall / P.O. Box 880325 / Lincoln, NE 68588-0325 / (402)472-3672 / 1-800-480-4549 / bosn@unl.edu



BUREAU OF SOCIOLOGICAL RESEARCH

Department of Sociology 907 Oldfather Hall P.O. Box 880325 Lincoln, NE 68588-0325 (402) 472-3672 FAX (402) 472-4568 1-800-480-4549 Email: bosn@unl.edu

DATE

«City» Resident «Addy1» «Addy2» «City», «STATE\_ABBR» «ZIP»-«ZIP4»

Dear [City] Resident,

About a month ago we asked your household for help with the 2020 Nebraska Annual Social Indicators Survey (NASIS). We have not yet received your household's completed survey and are writing again to ask for your help.

The NASIS has been conducted for 44 years. Researchers, state agencies, and non-profits have presented findings to professional organizations, government decision-makers, and news reporters and published it in books and articles. We hope to continue providing data for these teams to share with the public. We need the adult (age 19 or over) from your household who has the next birthday after January 1, 2020 to do the survey.

We have made the survey available online because it allows us to collect the information more quickly and to be more responsible with our research money. However, because some people don't use the internet and it is important that we hear from all households, we've also enclosed a paper copy and a postage-paid return envelope. To complete this survey online, please go to the link listed below and enter your unique identification number.

Survey Link: Unique Identification Number:

If you do not want to do the survey online, please complete and return the enclosed paper questionnaire.

More information about the survey can be found on the enclosed sheet.

Sincerely,

Lindsey Witt-Swanson Associate Director

Bureau of Sociological Research University of Nebraska-Lincoln

Lindey Witt-Swanson

907 Oldfather Hall / P.O. Box 880325 / Lincoln, NE 68588-0325 / (402)472-3672 / 1-800-480-4549 / bosr@unl.edu

cIDa





Why did this survey come to my house? We sent the survey to a small number of randomly chosen Nebraska addresses. Answers from these households will represent the entire state.

Who should do the survey? The adult age 19 or older in your household who has the next birthday after January 1, 2020. This helps the survey represent all Nebraskans.

What should this person do? Answer the questions either online using the provided link and unique identification number or by paper and return the survey in the return envelope. The survey takes around 15 minutes.

Who is asking these questions? Researchers at the UNL Sociology Department, UNL College of Journalism and Mass Communications, UNL School of Natural Resources, NET, 4-H Nebraska, and Nebraska Department of Health and Human Services have pooled their resources to do this survey. This uses limited resources more responsibly and reduces the number of surveys people are asked to do.

Has this study been approved by the University? Yes. The UNL Institutional Review Board approved the survey. (IRB# 20160816236FB).

Is this voluntary? Yes.

Will my answers be kept confidential? Yes. Your answers will be combined with other people's answers in all reports, papers, presentations, and other analyses so nobody can tell who gave which answers. No identifying information will be reported. Thus, there are no known risks to participating.

Who uses this information? The primary users are the researchers who came together to do the survey. We will also share the survey data and analyses with other researchers, state government employees, non-profit organizations, or media. Instructors use the data to teach students, and students use it for research.

Who do I contact if I have questions about the survey? The Bureau of Sociological Research (1-800-480-4549 or email bosr@unl.edu).

Who do I contact if I have questions about my rights as a research participant? The UNL Institutional Review Board, 402-472-6965.

What is the future research card? This card gives you the chance to be contacted for future research opportunities. You can complete this survey whether or not you decide to return the future research card.

907 Oldfather Hall / P.O. Box 880325 / Lincoln, NE 68588-0325 / (402)472-3672 / 1-800-480-4549 / bost@unl.edu

# Condition 4

# First Mailing - Cover Letter and FAQ



BUREAU OF SOCIOLOGICAL RESEARCH

Department of Sociology 907 Oldfather Hall P.O. Box 880325 Lincoln, NE 68588-0325 (402) 472-3672 FAX (402) 472-4568 1-800-480-4549 Email: bosn@unl.edu

DATE

[City] Resident «Street» «Apt» «City», «STATE\_ABBR» «ZIP»-«ZIP4»

Dear [City] Resident,

I am writing to ask for your household's help with a survey called the Nebraska Annual Social Indicators Survey, also called the NASIS. The questions on this survey come from multiple researchers and cover a variety of topics. The researchers have pooled their limited resources to be able to do this survey. NASIS results are used by these and other researchers, non-profits, and state agencies. They are also used for student training and for student research papers.

This effort can only be successful with your help. We need the adult (age 19 or over) from your household who has the next birthday after January 1, 2020 to do the survey.

To access this survey online, please go to the link listed below and enter your unique identification number.

Survey Link: Unique Identification Number:

More information about the survey can be found on the enclosed sheet. We have enclosed a small gift of \$1 to thank you for helping with the survey.

Sincerely,

Lindsey Witt-Swanson Associate Director

Bureau of Sociological Research University of Nebraska-Lincoln

Linday Witt-Swancon

907 Oldfather Hall / P.O. Box 880325 / Lincoln, NE 68588-0325 / (402)472-3672 / 1-800-480-4549 / bosr@uni.edu





Why did this survey come to my house? We sent the survey to a small number of randomly chosen Nebraska addresses. Answers from these households will represent the entire state.

Who should do the survey? The adult age 19 or older in your household who has the next birthday after January 1, 2020. This helps the survey represent all Nebraskans.

What should this person do? Answer the questions online using the provided link and unique identification number. The survey takes around 15 minutes.

Who is asking these questions? Researchers at the UNL Sociology Department, UNL College of Journalism and Mass Communications, UNL School of Natural Resources, NET, 4-H Nebraska, and Nebraska Department of Health and Human Services have pooled their resources to do this survey. This uses limited resources more responsibly and reduces the number of surveys people are asked to do.

Has this study been approved by the University? Yes. The UNL Institutional Review Board approved the survey. (IRB# 20160816236FB).

Is this voluntary? Yes.

Will my answers be kept confidential? Yes. Your answers will be combined with other people's answers in all reports, papers, presentations, and other analyses so nobody can tell who gave which answers. No identifying information will be reported. Thus, there are no known risks to participating.

Who uses this information? The primary users are the researchers who came together to do the survey. We will also share the survey data and analyses with other researchers, state government employees, non-profit organizations, or media. Instructors use the data to teach students, and students use it for research.

Who do I contact if I have questions about the survey? The Bureau of Sociological Research (1-800-480-4549 or email bosr@unl.edu).

Who do I contact if I have questions about my rights as a research participant? The UNL Institutional Review Board. 402-472-6965.

What is the future research card? This card gives you the chance to be contacted for future research opportunities. You can complete this survey whether or not you decide to return the future research card.

907 Oldfather Hall / P.O. Box 880325 / Lincoln, NE 68588-0325 / [402]472-3672 / 1-800-480-4549 / bosr@uni.edu

## Reminder Postcard

#### Front:



DEPARTMENT OF SOCIOLOGY Bureau of Sociological Research

907 Oldfather Hall P.O. Box 880325 Lincoln, NE 68588-0325

RETURN SERVICE REQUESTED

NON PROFIT US POSTAGE PAID UNL

# Back:

# DATE

Dear [City] Resident,

Last week we reached out to you to ask for your household's help with the NASIS. If you have already done it, thank you! If not, please do so. We really need your help. Remember to have the adult (age 19 or older) in your household with the next birthday after January 1, 2020 do the survey so the results will be valid.

To access the survey online, please go to the link listed below and enter your unique identification number:

## Survey Link: Unique Identification Number:

The survey will help researchers better understand the views, experiences, and needs of Nebraskans. Your participation is voluntary, but will help researchers and students a great deal. And your responses will be kept completely confidential.

Thank you for your time.

Lindsey Witt-Swanson Bureau of Sociological Research University of Nebraska-Lincoln



BUREAU OF SOCIOLOGICAL RESEARCH

Department of Sociology 907 Oldfather Hall P.O. Box 880325 Lincoln, NE 68588-0325 (402) 472-3672 FAX (402) 472-4568 1-800-480-4549 Email: bosr@unl.edu

DATE

«City» Resident «Addy1» «Addy2» «City», «STATE\_ABBR» «ZIP»-«ZIP4»

Dear [City] Resident,

A few weeks ago we asked your household to complete the 2020 Nebraska Annual Social Indicators Survey (NASIS). We have not yet received your household's completed survey.

The NASIS has been conducted since 1977. Results have been presented at scientific meetings, published in books and articles, and covered in the news. We hope to continue this tradition. The questions asked on this year's survey will contribute to research, education, and state government decisions. We need the adult (age 19 or over) from your household who has the next birthday after January 1, 2020 to do the survey.

To complete this survey online, please go to the link listed below and enter your unique identification number.

Survey Link: Unique Identification Number:

More information about the survey can be found on the enclosed sheet.

Sincerely,

Lindsey Witt-Swanson Associate Director

Bureau of Sociological Research University of Nebraska-Lincoln

Lindey Witt-Swanson

907 Oldfather Hall / P.O. Box 880325 / Lincoln, NE 68588-0325 / (402)472-3672 / 1-800-480-4549 / bosn@uni.edu





Why did this survey come to my house? We sent the survey to a small number of randomly chosen Nebraska addresses. Answers from these households will represent the entire state.

Who should do the survey? The adult age 19 or older in your household who has the next birthday after January 1, 2020. This helps the survey represent all Nebraskans.

What should this person do? Answer the questions online using the provided link and unique identification number. The survey takes around 15 minutes.

Who is asking these questions? Researchers at the UNL Sociology Department, UNL College of Journalism and Mass Communications, UNL School of Natural Resources, NET, 4-H Nebraska, and Nebraska Department of Health and Human Services have pooled their resources to do this survey. This uses limited resources more responsibly and reduces the number of surveys people are asked to do.

Has this study been approved by the University? Yes. The UNL Institutional Review Board approved the survey. (IRB# 20160816236FB).

Is this voluntary? Yes.

Will my answers be kept confidential? Yes. Your answers will be combined with other people's answers in all reports, papers, presentations, and other analyses so nobody can tell who gave which answers. No identifying information will be reported. Thus, there are no known risks to participating.

Who uses this information? The primary users are the researchers who came together to do the survey. We will also share the survey data and analyses with other researchers, state government employees, non-profit organizations, or media. Instructors use the data to teach students, and students use it for research.

Who do I contact if I have questions about the survey? The Bureau of Sociological Research (1-800-480-4549 or email bosr@unl.edu).

Who do I contact if I have questions about my rights as a research participant? The UNL Institutional Review Board. 402-472-6965.

What is the future research card? This card gives you the chance to be contacted for future research opportunities. You can complete this survey whether or not you decide to return the future research card

907 Oldfather Hall / P.O. Box 880325 / Lincoln, NE 68588-0325 / [402]472-3672 / 1-800-480-4549 / bosr@uni.edu



BUREAU OF SOCIOLOGICAL RESEARCH

Department of Sociology 907 Oldfather Hall P.O. Box 880325 Lincoln, NE 68588-0325 (402) 472-3672 FAX (402) 472-4568 1-800-480-4549 Email: bosn@unl.edu

DATE

«City» Resident «Addy1» «Addy2» «City», «STATE\_ABBR» «ZIP»-«ZIP4»

Dear [City] Resident,

About a month ago we asked your household for help with the 2020 Nebraska Annual Social Indicators Survey (NASIS). We have not yet received your household's completed survey and are writing again to ask for your help.

The NASIS has been conducted for 44 years. Researchers, state agencies, and non-profits have presented findings to professional organizations, government decision-makers, and news reporters and published it in books and articles. We hope to continue providing data for these teams to share with the public. We need the adult (age 19 or over) from your household who has the next birthday after January 1, 2020 to do the survey.

We have made the survey available online because it allows us to collect the information more quickly and to be more responsible with our research money. However, because some people don't use the internet and it is important that we hear from all households, we've also enclosed a paper copy and a postage-paid return envelope. To complete this survey online, please go to the link listed below and enter your unique identification number.

Survey Link: Unique Identification Number:

If you do not want to do the survey online, please complete and return the enclosed paper questionnaire.

More information about the survey can be found on the enclosed sheet.

Sincerely,

Lindsey Witt-Swanson Associate Director

Bureau of Sociological Research University of Nebraska-Lincoln

Lindey Witt-Swanson

907 Oldfather Hall / P.O. Box 880325 / Lincoln, NE 68588-0325 / (402)472-3672 / 1-800-480-4549 / bosr@unl.edu

cIDa





Why did this survey come to my house? We sent the survey to a small number of randomly chosen Nebraska addresses. Answers from these households will represent the entire state.

Who should do the survey? The adult age 19 or older in your household who has the next birthday after January 1, 2020. This helps the survey represent all Nebraskans.

What should this person do? Answer the questions either online using the provided link and unique identification number or by paper and return the survey in the return envelope. The survey takes around 15 minutes.

Who is asking these questions? Researchers at the UNL Sociology Department, UNL College of Journalism and Mass Communications, UNL School of Natural Resources, NET, 4-H Nebraska, and Nebraska Department of Health and Human Services have pooled their resources to do this survey. This uses limited resources more responsibly and reduces the number of surveys people are asked to do.

Has this study been approved by the University? Yes. The UNL Institutional Review Board approved the survey. (IRB# 20160816236FB).

Is this voluntary? Yes.

Will my answers be kept confidential? Yes. Your answers will be combined with other people's answers in all reports, papers, presentations, and other analyses so nobody can tell who gave which answers. No identifying information will be reported. Thus, there are no known risks to participating.

Who uses this information? The primary users are the researchers who came together to do the survey. We will also share the survey data and analyses with other researchers, state government employees, non-profit organizations, or media. Instructors use the data to teach students, and students use it for research.

Who do I contact if I have questions about the survey? The Bureau of Sociological Research (1-800-480-4549 or email bosr@unl.edu).

Who do I contact if I have questions about my rights as a research participant? The UNL Institutional Review Board. 402-472-6965.

What is the future research card? This card gives you the chance to be contacted for future research opportunities. You can complete this survey whether or not you decide to return the future research card.

907 Oldfather Hall / P.O. Box 880325 / Lincoln, NE 68588-0325 / (402)472-3672 / 1-800-480-4549 / bosn@unl.edu

### Condition 5

### First Mailing - Cover Letter and FAQ



BUREAU OF SOCIOLOGICAL RESEARCH

Department of Sociology 907 Oldfather Hall P.O. Box 880325 Lincoln, NE 68588-0325 (402) 472-3672 FAX (402) 472-4568 1-800-480-4549 Email: bosn@unl.edu

DATE

[City] Resident «Street» «Apt» «City», «STATE\_ABBR» «ZIP»-«ZIP4»

Dear [City] Resident,

I am writing to ask for your household's help with a survey called the Nebraska Annual Social Indicators Survey, also called the NASIS. The questions on this survey come from multiple researchers and cover a variety of topics. The researchers have pooled their limited resources to be able to do this survey. NASIS results are used by these and other researchers, non-profits, and state agencies. They are also used for student training and for student research papers.

This effort can only be successful with your help. We need the adult (age 19 or over) from your household who has the next birthday after January 1, 2020 to do the survey.

To access this survey online, please go to the link listed below and enter your unique identification number.

Survey Link: Unique Identification Number:

More information about the survey can be found on the enclosed sheet. We have enclosed a small gift of \$1 to thank you for helping with the survey.

Sincerely,

Lindsey Witt-Swanson Associate Director

Bureau of Sociological Research University of Nebraska-Lincoln

Linday Witt-Swancon

907 Oldfather Hall / P.O. Box 880325 / Lincoln, NE 68588-0325 / (402)472-3672 / 1-800-480-4549 / bosr@unl.edu





Why did this survey come to my house? We sent the survey to a small number of randomly chosen Nebraska addresses. Answers from these households will represent the entire state.

Who should do the survey? The adult age 19 or older in your household who has the next birthday after January 1, 2020. This helps the survey represent all Nebraskans.

What should this person do? Answer the questions online using the provided link and unique identification number. The survey takes around 15 minutes.

Who is asking these questions? Researchers at the UNL Sociology Department, UNL College of Journalism and Mass Communications, UNL School of Natural Resources, NET, 4-H Nebraska, and Nebraska Department of Health and Human Services have pooled their resources to do this survey. This uses limited resources more responsibly and reduces the number of surveys people are asked to do.

Has this study been approved by the University? Yes. The UNL Institutional Review Board approved the survey. (IRB# 20160816236FB).

Is this voluntary? Yes.

Will my answers be kept confidential? Yes. Your answers will be combined with other people's answers in all reports, papers, presentations, and other analyses so nobody can tell who gave which answers. No identifying information will be reported. Thus, there are no known risks to participating.

Who uses this information? The primary users are the researchers who came together to do the survey. We will also share the survey data and analyses with other researchers, state government employees, non-profit organizations, or media. Instructors use the data to teach students, and students use it for research.

Who do I contact if I have questions about the survey? The Bureau of Sociological Research (1-800-480-4549 or email bosr@unl.edu).

Who do I contact if I have questions about my rights as a research participant? The UNL Institutional Review Board. 402-472-6965.

What is the future research card? This card gives you the chance to be contacted for future research opportunities. You can complete this survey whether or not you decide to return the future research card.

907 Oldfather Hall / P.O. Box 880325 / Lincoln, NE 68588-0325 / (402)472-3672 / 1-800-480-4549 / bosr@unl.edu

### Reminder Postcard

### Front:



DEPARTMENT OF SOCIOLOGY Bureau of Sociological Research

907 Oldfather Hall P.O. Box 880325 Lincoln, NE 68588-0325

RETURN SERVICE REQUESTED

NON PROFIT US POSTAGE PAID UNL

### Back:

### DATE

Dear [City] Resident,

Last week we reached out to you to ask for your household's help with the NASIS. If you have already done it, thank you! If not, please do so. We really need your help. Remember to have the adult (age 19 or older) in your household with the next birthday after January 1, 2020 do the survey so the results will be valid.

To access the survey online, please go to the link listed below and enter your unique identification number:

### Survey Link: Unique Identification Number:

The survey will help researchers better understand the views, experiences, and needs of Nebraskans. Your participation is voluntary, but will help researchers and students a great deal. And your responses will be kept completely confidential.

Thank you for your time.

Lindsey Witt-Swanson Bureau of Sociological Research University of Nebraska-Lincoln



BUREAU OF SOCIOLOGICAL RESEARCH

Department of Sociology 907 Oldfather Hall P.O. Box 880325 Lincoln, NE 68588-0325 (402) 472-3672 FAX (402) 472-4568 1-800-480-4549 Email: bosr@unl.edu

DATE

«City» Resident «Addy1» «Addy2» «City», «STATE\_ABBR» «ZIP»-«ZIP4»

Dear [City] Resident,

A few weeks ago we asked your household to complete the 2020 Nebraska Annual Social Indicators Survey (NASIS). We have not yet received your household's completed survey.

The NASIS has been conducted since 1977. Results have been presented at scientific meetings, published in books and articles, and covered in the news. We hope to continue this tradition. The questions asked on this year's survey will contribute to research, education, and state government decisions. We need the adult (age 19 or over) from your household who has the next birthday after January 1, 2020 to do the survey.

We have made the survey available online because it allows us to collect the information more quickly and to be more responsible with our research money. However, because some people don't use the internet and it is important that we hear from all households, we've also enclosed a paper copy and a postage-paid return envelope. To complete this survey online, please go to the link listed below and enter your unique identification number.

Survey Link: Unique Identification Number:

If you do not want to do the survey online, please complete and return the enclosed paper questionnaire.

More information about the survey can be found on the enclosed sheet.

Sincerely,

Lindsey Witt-Swanson Associate Director

Bureau of Sociological Research University of Nebraska-Lincoln

Lindey Witt-Swanson

907 Oldfather Hall / P.O. Box 880325 / Lincoln, NE 68588-0325 / (402)472-3672 / 1-800-480-4549 / bosr@unl.edu

cID »





Why did this survey come to my house? We sent the survey to a small number of randomly chosen Nebraska addresses. Answers from these households will represent the entire state.

Who should do the survey? The adult age 19 or older in your household who has the next birthday after January 1, 2020. This helps the survey represent all Nebraskans.

What should this person do? Answer the questions either online using the provided link and unique identification number or by paper and return the survey in the return envelope. The survey takes around 15 minutes.

Who is asking these questions? Researchers at the UNL Sociology Department, UNL College of Journalism and Mass Communications, UNL School of Natural Resources, NET, 4-H Nebraska, and Nebraska Department of Health and Human Services have pooled their resources to do this survey. This uses limited resources more responsibly and reduces the number of surveys people are asked to do.

Has this study been approved by the University? Yes. The UNL Institutional Review Board approved the survey. (IRB# 20160816236FB).

Is this voluntary? Yes.

Will my answers be kept confidential? Yes. Your answers will be combined with other people's answers in all reports, papers, presentations, and other analyses so nobody can tell who gave which answers. No identifying information will be reported. Thus, there are no known risks to participating.

Who uses this information? The primary users are the researchers who came together to do the survey. We will also share the survey data and analyses with other researchers, state government employees, non-profit organizations, or media. Instructors use the data to teach students, and students use it for research.

Who do I contact if I have questions about the survey? The Bureau of Sociological Research (1-800-480-4549 or email bosr@unl.edu).

Who do I contact if I have questions about my rights as a research participant? The UNL Institutional Review Board, 402-472-6965.

What is the future research card? This card gives you the chance to be contacted for future research opportunities. You can complete this survey whether or not you decide to return the future research card

907 Oldfather Hall / P.O. Box 880325 / Lincoln, NE 68588-0325 / (402)472-3672 / 1-800-480-4549 / bosr@unl.edu



BUREAU OF SOCIOLOGICAL RESEARCH

Department of Sociology 907 Oldfather Hall P.O. Box 880325 Lincoln, NE 68588-0325 (402) 472-3672 FAX (402) 472-4568 1-800-480-4549 Email: bosn@unl.edu

DATE

«City» Resident «Addy1» «Addy2» «City», «STATE\_ABBR» «ZIP»-«ZIP4»

Dear [City] Resident,

About a month ago we asked your household for help with the 2020 Nebraska Annual Social Indicators Survey (NASIS). We have not yet received your household's completed survey and are writing again to ask for your help.

The NASIS has been conducted for 44 years. Researchers, state agencies, and non-profits have presented findings to professional organizations, government decision-makers, and news reporters and published it in books and articles. We hope to continue providing data for these teams to share with the public. We need the adult (age 19 or over) from your household who has the next birthday after January 1, 2020 to do the survey.

We have made the survey available online because it allows us to collect the information more quickly and to be more responsible with our research money. However, because some people don't use the internet and it is important that we hear from all households, we've also enclosed a paper copy and a postage-paid return envelope. To complete this survey online, please go to the link listed below and enter your unique identification number.

Survey Link: Unique Identification Number:

If you do not want to do the survey online, please complete and return the enclosed paper questionnaire.

More information about the survey can be found on the enclosed sheet.

Sincerely,

Lindsey Witt-Swanson Associate Director

Bureau of Sociological Research University of Nebraska-Lincoln

Lindey Witt-Swanson

907 Oldfather Hall / P.O. Box 880325 / Lincoln, NE 68588-0325 / (402)472-3672 / 1-800-480-4549 / bosr@unl.edu

cIDa





Why did this survey come to my house? We sent the survey to a small number of randomly chosen Nebraska addresses. Answers from these households will represent the entire state.

Who should do the survey? The adult age 19 or older in your household who has the next birthday after January 1, 2020. This helps the survey represent all Nebraskans.

What should this person do? Answer the questions either online using the provided link and unique identification number or by paper and return the survey in the return envelope. The survey takes around 15 minutes.

Who is asking these questions? Researchers at the UNL Sociology Department, UNL College of Journalism and Mass Communications, UNL School of Natural Resources, NET, 4-H Nebraska, and Nebraska Department of Health and Human Services have pooled their resources to do this survey. This uses limited resources more responsibly and reduces the number of surveys people are asked to do.

Has this study been approved by the University? Yes. The UNL Institutional Review Board approved the survey. (IRB# 20160816236FB).

Is this voluntary? Yes.

Will my answers be kept confidential? Yes. Your answers will be combined with other people's answers in all reports, papers, presentations, and other analyses so nobody can tell who gave which answers. No identifying information will be reported. Thus, there are no known risks to participating.

Who uses this information? The primary users are the researchers who came together to do the survey. We will also share the survey data and analyses with other researchers, state government employees, non-profit organizations, or media. Instructors use the data to teach students, and students use it for research.

Who do I contact if I have questions about the survey? The Bureau of Sociological Research (1-800-480-4549 or email bosr@unl.edu).

Who do I contact if I have questions about my rights as a research participant? The UNL Institutional Review Board. 402-472-6965.

What is the future research card? This card gives you the chance to be contacted for future research opportunities. You can complete this survey whether or not you decide to return the future research card.

907 Oldfather Hall / P.O. Box 880325 / Lincoln, NE 68588-0325 / (402)472-3672 / 1-800-480-4549 / bosn@unl.edu

# 2020 Winter NASIS

## Nebraska Annual Social Indicators Survey

Life In Nebraska	Outdoor Recreation
1. Overall, how satisfied or dissatisfied are you with living in Nebraska?  Very satisfied Somewhat satisfied Neutral Somewhat dissatisfied Very dissatisfied Very dissatisfied  2. All in all, do you think things in Nebraska are generally headed in the right direction or the wrong direction? Right direction Wrong direction Unsure  3. All in all, do you think things in the country as a whole are generally headed in the right direction or	8. Which of the following best describes your interest or involvement in fishing?  I have never heard of fishing I have heard of fishing, but never thought about going fishing I am curious about fishing, but never thought about going fishing I have fished with assistance or invitation from someone else, but have no interest in fishing again I have fished with assistance or invitation from someone else, and I want to go fishing again (and I would fish again if I had support) I fish regularly I fish regularly and am compelled to teach others to fish I used to fish, but no longer fish
the wrong direction?  Right direction  Wrong direction  Unsure	9. Have each of the following prevented you from fishing?  Yes No
4. Were you born in Nebraska, another state, or a	a. I have no interest in fishing
	•
foreign country?	b. I do not know how to fish
foreign country?  Nebraska	b. I do not know how to fish  c. I do not have anyone to take me
foreign country?  Nebraska  Another state	b. I do not know how to fish  c. I do not have anyone to take me fishing
foreign country?  Nebraska Another state Foreign country  5. Are you still living in the same residence as you	b. I do not know how to fish  c. I do not have anyone to take me
foreign country?  Nebraska  Another state Foreign country  5. Are you still living in the same residence as you were 2 years ago?	b. I do not know how to fish  c. I do not have anyone to take me fishing  d. I do not have a place to go fishing  e. I do not have the equipment for
foreign country?  Nebraska Another state Foreign country  5. Are you still living in the same residence as you were 2 years ago?  Yes	b. I do not know how to fish  c. I do not have anyone to take me fishing  d. I do not have a place to go fishing  e. I do not have the equipment for fishing
foreign country?  Nebraska  Another state Foreign country  5. Are you still living in the same residence as you were 2 years ago?	b. I do not know how to fish  c. I do not have anyone to take me fishing  d. I do not have a place to go fishing  e. I do not have the equipment for fishing  f. I do not have time to fish
foreign country?  Nebraska Another state Foreign country  5. Are you still living in the same residence as you were 2 years ago?  Yes	b. I do not know how to fish  c. I do not have anyone to take me fishing  d. I do not have a place to go fishing  e. I do not have the equipment for fishing  f. I do not have time to fish  g. I do not like to eat fish
foreign country?  Nebraska  Another state  Foreign country  5. Are you still living in the same residence as you were 2 years ago?  Yes  No	b. I do not know how to fish  c. I do not have anyone to take me fishing  d. I do not have a place to go fishing  e. I do not have the equipment for fishing  f. I do not have time to fish  g. I do not like to eat fish  h. It is boring

(,,	ease enter "0" if you did not.)		(PI	ease enter "0" if you did not.)	
a.	Fishing	Day(s)		Golf	Da
b.	Ice fishing	Day(s)	b.	Attending spectator sports (college, high school,	Da
c.	Hunting	Day(s)	C.	professional)  Coaching or watching kids	
d.	Shooting sports (trap, sporting clays, target)	Day(s)		who are participating in group activities	Da
e.	Camping (cabins, RV, tenting, back-packing)	Day(s)	d.	Participating in team sports (basketball, volleyball,	Da
f.	Wildlife viewing (bird, wildlife, photography)	Day(s)	٩	softball)  Recreational sports (frisbee	
g.	Bicycling (road, trail, mountain, stunt)	Day(s)		golf, tennis)	Da
h.	Adventure sports (skate		T.	Fitness (walking, running, weight lifting)	Da
	boarding, rock climbing, sky diving, scuba diving)	Day(s)	g.	Other, specify:	Da
i.	Paddle sports (kayak, paddleboard, tanking)	Day(s)			
j.	Pleasure boating (jet skiing, water skiing)	Day(s)	News	, Media, and Medicaid	
k.	Winter sports (sledding, skiing, ice skating)	Day(s)		w much do you trust or distrust the local	an
l.	Swimming	Day(s)	sta	tewide news reported by your local Nebi ws media (newspaper, radio station, tele	rasl
m.	Hiking	Day(s)		tion)?	
			~	Strongly trust	
On	how many days did you particip	oate in the		Somewhat trust	
fol	how many days did you particip lowing recreational activities du lease enter "0" if you did not.)		000	Neither trust nor distrust	
fol (Pl	lowing recreational activities du		Ö	Neither trust nor distrust	
fol (Pl a.	lowing recreational activities du lease enter "0" if you did not.)	ring 2019?	15. Ho	Neither trust nor distrust Somewhat distrust Strongly distrust w much do you trust or distrust the news	5
fol (Pl a. b.	lowing recreational activities du lease enter "0" if you did not.)  Photography  Gardening/horticulture  Sewing/quilting/knitting/	ring 2019?  Day(s)	15. Ho	Neither trust nor distrust Somewhat distrust Strongly distrust w much do you trust or distrust the newsported by national news media?	5
fol (Pl a. b. c.	lowing recreational activities dure dese enter "0" if you did not.)  Photography  Gardening/horticulture  Sewing/quilting/knitting/ scrapbooking  Woodworking/metal	Day(s) Day(s) Day(s)	15. Ho	Neither trust nor distrust Somewhat distrust Strongly distrust w much do you trust or distrust the news borted by national news media? Strongly trust Somewhat trust	5
fol (Pl a. b. c.	lowing recreational activities dure ase enter "0" if you did not.)  Photography  Gardening/horticulture  Sewing/quilting/knitting/ scrapbooking  Woodworking/metal working	Day(s) Day(s) Day(s) Day(s) Day(s)	15. Ho	Neither trust nor distrust Somewhat distrust Strongly distrust w much do you trust or distrust the news ported by national news media? Strongly trust Somewhat trust Neither trust nor distrust	5
fol (PI a. b. c. d.	lowing recreational activities dure ase enter "0" if you did not.)  Photography  Gardening/horticulture  Sewing/quilting/knitting/ scrapbooking  Woodworking/metal working  Art (painting, drawing, pottery, poetry)	Day(s) Day(s) Day(s)	15. Ho	Neither trust nor distrust Somewhat distrust Strongly distrust w much do you trust or distrust the news borted by national news media? Strongly trust Somewhat trust	5
fol (PI a. b. c. d.	lowing recreational activities dure ase enter "0" if you did not.)  Photography  Gardening/horticulture  Sewing/quilting/knitting/ scrapbooking  Woodworking/metal working  Art (painting, drawing,	Day(s) Day(s) Day(s) Day(s) Day(s)	15. Hor rep	Neither trust nor distrust Somewhat distrust Strongly distrust  w much do you trust or distrust the news borted by national news media? Strongly trust Somewhat trust Neither trust nor distrust Somewhat distrust Strongly distrust	
fol (Pl a. b. c. d. e.	lowing recreational activities dure ase enter "0" if you did not.)  Photography  Gardening/horticulture  Sewing/quilting/knitting/scrapbooking  Woodworking/metal working  Art (painting, drawing, pottery, poetry)  Cultural sites (museums, zoos, galleries)  Driving (motorcyling, classic	Day(s) Day(s) Day(s) Day(s) Day(s) Day(s)	15. Hor rep	Neither trust nor distrust Somewhat distrust Strongly distrust w much do you trust or distrust the news ported by national news media? Strongly trust Somewhat trust Neither trust nor distrust Somewhat distrust	
fol (PI a. b. c. d. e. f.	lowing recreational activities dure ase enter "0" if you did not.)  Photography  Gardening/horticulture  Sewing/quilting/knitting/scrapbooking  Woodworking/metal working  Art (painting, drawing, pottery, poetry)  Cultural sites (museums, zoos, galleries)  Driving (motorcyling, classic cars, touring)  Watching TV/surfing the	Day(s) Day(s) Day(s) Day(s) Day(s) Day(s) Day(s) Day(s)	15. Hor rep	Neither trust nor distrust Somewhat distrust Strongly distrust  w much do you trust or distrust the news ported by national news media? Strongly trust Somewhat trust Neither trust nor distrust Somewhat distrust Strongly distrust  w do you feel about the decision to expandicaid eligibility in Nebraska? Strongly support	
fol (PI a. b. c. d. e. f.	lowing recreational activities dure ase enter "0" if you did not.)  Photography  Gardening/horticulture  Sewing/quilting/knitting/ scrapbooking  Woodworking/metal working  Art (painting, drawing, pottery, poetry)  Cultural sites (museums, zoos, galleries)  Driving (motorcyling, classic cars, touring)	Day(s) Day(s) Day(s) Day(s) Day(s) Day(s) Day(s) Day(s) Day(s)	15. Hor rep	Neither trust nor distrust Somewhat distrust Strongly distrust  w much do you trust or distrust the news ported by national news media? Strongly trust Somewhat trust Neither trust nor distrust Somewhat distrust Strongly distrust  w do you feel about the decision to expandicaid eligibility in Nebraska?	

Early Childhood				sider your young wer the followin		r 5 years old
17. How satisfied or dissatisfied quality of child care and e area where you live?  Very satisfied Satisfied Neither satisfied nor Dissatisfied Very dissatisfied	ducation in the		family	pical week, how member read be every day 8 to 6 times Once or twice Not at all	ooks with your	child?
18. Are you raising a child eight that lives in this home?  ✓ Yes  ✓ No → Go to #35	nt years old or y	ounger	Ö	es No → Go to #24	during a tunica	al week for this
10. What is the age of your ve	ungost shild?			care and/or edu		ii week for this
19. What is the age of your yo	ungest ciniu:			- <del> </del>		r day
Year(s)			\$	_ <b>,</b>	and the	r week r month
20. Does this child have an ide	entified disabilit	y?			O per	monui
O Yes						
- · · · ·				de af sha fallanda		
24. How much do you spend o	A lot less on	A little less	ompared to ead	A little more	A lot more	I
	child care	on child	About the	on child care	on child	
	and	care and	same	and	care and	Not
	education	education	amount	education	education	applicable
a. Rent/house payment	$\sim$	0	$\sim$	Ö	$\sim$	
b. Utilities	0	0	0	0	~~	0
c. Food	<u> </u>	<u> </u>		×	$\sim$	
d. Car payment(s)	~	- 0	0	0	~	
e. Loans/student loans f. Medical expenses	×	~	×	×	×	
25. Have you received help fro		following supp	oorts so you co	uld afford early o	childhood care	and
education expenses for th	is child?				Vac	No
a. Unpaid employer leave	following this c	hild's histh			Yes	No
b. Paid employer leave for					ŏ	ŏ
c. Employer pays portion					ŏ	ŏ
d. Child care subsidy (Sta		rees, taltion			Ŏ	Ŏ
e. Child care tax-credit	,				0	Ö
<ol> <li>f. Flexible spending acco</li> </ol>					0	0
g. Paid time off when my					0	0
h. Child care provided for	free from a frie	nd or relative			0	0
26. During a typical week, who Our home with a pare In a friend or neighbo At home with a nanny Child care center/day Public school prescho Private preschool/pre Special education pre Kindergarten Elementary school (1st	nt or family mei r's home r or au pair care provider ol/pre-kindergai -kindergarten school classroor	mber	most time <u>du</u>	ing the daytime	hours?	

For the next questions, please consider the setting, outsi	de of the home, in which your child spe	nds the r	nost tii	me.
27. How would you rate this setting for providing these	aspects of your child's early care and e	ducation	?	
, , , ,	Poor Fair	Goo		xcellent
a. Nutrition environment	0 0	0		0
b. Teaching how to get along with others	0 0	0		0
c. Safety				8
d. Nutrition e. Physical activity		8		0
f. Discipline	ŏŏ	ŏ		ŏ
g. Teaching literacy: letters, sounds, and words	ŏŏ	Ŏ		Ŏ
h. Teaching mathematics: numbers, counting, and p	roblem-solving	O		Ö
28. How much do the adults in this setting (teachers, caregivers, administrators) value your family's culture and background?  Very much Quite a bit Some A little bit Not at all  29. How comfortable are you talking with your child's teacher/caregiver about your child's development and needs?  Very comfortable Quite a bit comfortable Somewhat comfortable A little bit comfortable Not at all comfortable Not at all comfortable	33. Which of these characteristic important for your child to be kindergarten? Please select most important.  Finishes tasks Can count to 20 or more Takes turns and shares Has good problem-solving Is able to use pencils and Is not disruptive of the Knows the English langured Is sensitive to other child Sits still and pays attent Knows most of the letter Can follow directions Identifies primarily color Communicates needs, we	e ready the 5 you e ng skills d paint b class lage dren's fe ion ers of the	for a consider orushes relings alphab	der
the quality of care and education that your child receives?	verbally in their home la		u ulou,	Billo
O Very satisfied	Writes own name			
O Satisfied	Read or pretends to rea	d storyb	ooks	
Neither satisfied nor dissatisfied     Dissatisfied     Very dissatisfied 31. Over the past three months, because of child care	<ol> <li>Did each of the following act your child started kindergart not attended kindergarten y "N/A."</li> </ol>	ten? <i>If yo</i>	our chil	d has
issues, have you experienced any of the following?		Yes	No	N/A
Yes No	a. My child and I visited a	0	0	0
a. Missed a full day of work	kindergarten classroom			
b. Been late for work c. Left work earlier than normal	b. A kindergarten teacher	0	0	0
d. Been distracted at work	visited my child's preschool classroom			
e. Turned down a job offer/promotion	c. There was a spring			
f. Reduced your work hours or quit	orientation about		_	_
32. From what sources do you get information about	kindergarten for children	0	0	0
services for your child?	and parents			
Yes No	d. We had an individual			
a. Pediatrician  b. Teacher/Child care provider	meeting with school staff (teachers, principals, etc.)	0	0	0
c. Family member	about kindergarten			
d. Friends and neighbors	e. We learned about			
e. Web searches O O	expectations for kindergarten readiness	0	0	0

Beha	vioral Health Tre	atment								
	ease describe the ava orders) service optio		al com Ye the lin trea			the tI are alth		No, there are no treatment providers	l ar certai availa trea	n not n about bility of tment tions
	Mental Health	0		0	0		0	0	(	0
	Disorders Substance Use			_						
	Disorders	0		0	0		0	0	(	0
c. (	Crisis Response for	0		0	0		0	0		_
	Behavioral Health			0						
	Youth Specific	0		0	0			0	/	
	Services for Behavioral Health								(	
ser	ve you ever used any vices for behavioral l urself or someone clo	health treatm		r	37.	beł	ou or a family meml navioral health treat the following as a pa	ment, would	d you ha	
		Yes	No	Don't know				Yes	No	Don't know
a.	Internet/yellow pag		0	O		a.	Covered in full by	162	IVO	KIIOW
	Community program	n or	0	0			private or group insurance	•	0	0
	Family or friend	0	0	0		b.	Covered in part by	_	_	_
d.	Medical or health ca provider	are O	0	0			private or group	0	0	0
e	Hospital	0	0	0			insurance	0	_	
f.	Law enforcement/p	olice O	Ö	Ö		C.	Medicaid	0	0	0
g.	Local Regional Beha Health Authority	vioral O	0	0		d.	Medicare	0	0	0
h.	Network of Care	0	0	0		e.	SSI/SSDI	0	0	0
i. j.	Nebraska Family He Other help or crisis	-	0	0		f.	Regional Behaviora Health Authority	0	0	0
	please specify:					g.	Child welfare	0	0	0
k.	Self-help/support gr Insurance carrier	roup O	0	0		h.	Veterans Administration	0	0	0
m.	Medicaid/Medicare Managed Care	0	0	0		i.	Other direct federa funding	0	0	0
n.	Organization Local behavioral hea		0			j.	Other direct state funding	0	0	0
	treatment provider, counselor		0			k.	Private self-pay	0	0	0
	School	0	0	0		I.	Indian Health		_	
_	Church member or		0	0			Services	0	0	0
q. r.	Tribal elder or offici Other, please specif	-	0	0		m.	Other, please specify:	0	0	0
										]

Community						
38. Hov	v important are each of the follo	wing to you? Extremely important	Very important	Moderately important	Slightly important	Not at all important
a.	Identifying as a member of your community	0	•	0	•	•
	Being different from members of your community	0	0	0	0	0
C.	Cooperating with members of your community	•	•	0	•	•
d.	Helping other members of your community	0	0	0	0	0
e.	Being independent rather than depending on other community members	•	•	•	•	•
39. Which is the biggest obstacle standing in your way of participating in natural resource efforts within your community?  Time  Knowledge of the subject Relationship with your community Resources  40. How strongly do you agree or disagree that each of the following statements helps build your community's						
	ntity?	Strongly	the following st	atements neips i	rana your comm	
						Strongly
		agree	Agree	Neutral	Disagree	Strongly disagree
a.	Its plants and animals		Agree	Neutral	Disagree	
	Its plants and animals Its culture	agree	Agree	Neutral	Disagree	
b.	Its culture	agree	Ö	0	0	
b. c.		agree	Ö	0	0	
b. c. d.	Its culture Its geographic setting	agree	Ö	0	0	
b. c. d. e.	Its culture Its geographic setting Its history Its businesses	agree	0	0 0	0	
b. c. d. e.	Its culture Its geographic setting Its history	agree	0	0 0	llenges?	
b. c. d. e. <b>41.</b> Do	Its culture Its geographic setting Its history Its businesses	agree	0	o o o ural resource cha	llenges?	disagree
b. c. d. e. 41. Do	Its culture Its geographic setting Its history Its businesses you try to help your community	agree	0	o o o ural resource cha	llenges?	disagree
b. c. d. e. 41. Do	Its culture Its geographic setting Its history Its businesses you try to help your community  Surface water quality	agree	0	o o o ural resource cha	llenges?	disagree
b. c. d. e. 41. Do	Its culture Its geographic setting Its history Its businesses you try to help your community  Surface water quality Surface water <u>quantity</u>	agree	0	o o o ural resource cha	llenges?	disagree
b. c. d. e. 41. Do a. b. c. d.	Its culture Its geographic setting Its history Its businesses you try to help your community Surface water quality Surface water <u>quantity</u> Soil erosion	agree	0	o o o ural resource cha	llenges?	disagree
b. c. d. e. 41. Do a. b. c. d.	Its culture Its geographic setting Its history Its businesses you try to help your community Surface water quality Surface water <u>quantity</u> Soil erosion Non-native species Game species	agree	0	o o o ural resource cha	llenges?	disagree
b. c. d. e. 41. Do a. b. c. d	Its culture Its geographic setting Its history Its businesses you try to help your community Surface water quality Surface water <u>quantity</u> Soil erosion Non-native species Endangered species	agree	0	o o o ural resource cha	llenges?	disagree
b. c. d. e. 41. Do a. b c. d e. f. g.	Its culture Its geographic setting Its history Its businesses you try to help your community Surface water quality Surface water <u>quantity</u> Soil erosion Non-native species Endangered species	agree	o o o o o o o o o o o o o o o o o o o	ural resource cha	Illenges?	disagree
b. c. d. e. 41. Do a. b c. d e. f. g.	Its culture Its geographic setting Its history Its businesses you try to help your community Surface water quality Surface water <u>quantity</u> Soil erosion Non-native species Game species Endangered species Noxious weeds should be responsible for managered	agree	o o o o o o o o o o o o o o o o o o o	ural resource cha Yes	Illenges?	disagree
b. c. d. e. 41. Do c. d e. f. g. 42. Who	Its culture Its geographic setting Its history Its businesses you try to help your community Surface water quality Surface water <u>quantity</u> Soil erosion Non-native species Game species Endangered species Noxious weeds should be responsible for managered	agree	e following nat	ural resource cha Yes	llenges?	disagree  O O O O O O O O O O O O O O O O O O
b. c. d. e. 41. Do c. d e. f. g. 42. Who	Its culture Its geographic setting Its history Its businesses you try to help your community Surface water quality Surface water quantity Soil erosion Non-native species Game species Endangered species Noxious weeds o should be responsible for manal	agree	e following nat	ural resource cha Yes	llenges?	disagree  O O O O O O O O O O O O O O O O O O
b. c. d. e. 41. Do c. d e. f. g. 42. Who	Its culture Its geographic setting Its history Its businesses you try to help your community I Surface water quality Surface water quantity Soil erosion Non-native species Game species Endangered species Noxious weeds o should be responsible for mana Ind Surface water quality Surface water quantity	agree	e following nat	ural resource cha Yes	llenges?	disagree  O O O O O O O O O O O O O O O O O O
b. c. d. e. 41. Do de	Its culture Its geographic setting Its history Its businesses you try to help your community I Surface water quality Surface water quantity Soil erosion Non-native species Game species Endangered species Noxious weeds o should be responsible for mana Ind Surface water quality Surface water quantity	agree	e following nat	ural resource cha Yes	llenges?	disagree  O O O O O O O O O O O O O O O O O O
b. c. d. e. 41. Do a a b c. d e f. g. 42. Who	Its culture Its geographic setting Its history Its businesses you try to help your community I Surface water quality Surface water quantity Soil erosion Non-native species Game species Endangered species Noxious weeds o should be responsible for mana Ind Surface water quality Surface water quality Surface water quantity Soil erosion	agree	e following nat	ural resource cha Yes	llenges?	disagree  O O O O O O O O O O O O O O O O O O
b. c. d. e. 41. Do a a b c. d e f. g. 42. Who	Its culture Its geographic setting Its history Its businesses you try to help your community if Surface water quality Surface water quantity Soil erosion Non-native species Game species Endangered species Noxious weeds o should be responsible for mana Ind Surface water quality Surface water quantity Surface water quantity Surface water guantity Soil erosion Non-native species Game species	agree	e following nat	ural resource cha Yes	llenges?	disagree
b. c. d. e. 41. Do de f. g. 42. Who	Its culture Its geographic setting Its history Its businesses you try to help your community if Surface water quality Surface water quantity Soil erosion Non-native species Game species Endangered species Noxious weeds o should be responsible for manal Ind Surface water quality Surface water quantity Surface water quantity Surface water guantity Soil erosion Non-native species Game species Game species Endangered species	agree	e following nat	ural resource cha Yes	llenges?	disagree

### Language in the U.S. 43. Please indicate your level of agreement or disagreement with each of the statements below. Neither Strongly agree nor Strongly disagree Disagree disagree agree Agree a. To be considered American, one should $\bigcirc$ $\bigcirc$ $\cap$ 0 $\circ$ speak English. b. I would support the government spending additional money to provide better 0 0 0 0 0 programs for linguistic-minority students in public schools. c. Parents of non- or limited-English-proficient students should be counseled to speak $\circ$ $\circ$ English with their children whenever possible. d. It is important the people in the US learn a language in addition to English. e. It is unreasonable to expect a regularclassroom teacher to teach a child who does 0 0 0 0 not speak English. f. The rapid learning of English should be a priority for non-English-proficient or limited-English-proficient students even if it means 0 0 0 they lose the ability to speak their native language. g. Local and state governments should require that all government business (including voting) be conducted only in English. h. Having a non- or limited-English-proficient student in the classroom is detrimental to 0 0 0 the learning of the other students. Regular-classroom teachers should be required to receive pre-service or in-service training to be prepared to meet the needs of linguistic minorities. Most non- and limited-English-proficient children are not motivated to learn English. k. At school, the learning of the English language by non- or limited-Englishproficient children should take precedence over learning subject matter. English should be the official language of the 0 0 0 0 United States. m. Non- and limited-English-proficient students 0 0 0 often use unjustified claims of discrimination 0 as an excuse for not doing well in school.

44. Do you have health insurance?  Yes No→Go to ### ### ### ### ### ### ### ### ###		
44. Bo you have health insurance?	Health Insurance	
Solution to the following a reason for why you do not have?  Solit-Purchased  Medicare  No insurance coverage physician assigned  f. Other, please specify:  Measurance  No medical bills that you thought would be covered by your health insurance?  Employer does not provide health insurance  Cannot afford dependent coverage  Other, please specify:   Wes → Go to #49  Medicare  Medicare  Medicare  No insurance coverage physician assigned  f. Other, please specify:   Solution  Measurance  No medical bills that you thought would be covered by your health insurance?  Employer does not provide health insurance  Cannot afford dependent coverage  Other, please specify:   Wes → Go to #56  No  Mat is the main reason that you did not get a physical exam in the past year?  No insurance coverage for preventive health care exams, like a colonoscopy or mammogram, in the past year?  No insurance does not cover golution that you have not had a preventive exam in the past year?  No insurance coverage for preventive exams  The health insurance?  No insurance does not cover routine physical exam in the past year?  No insurance coverage  No insurance coverage for preventive health care exams, like a colonoscopy or mammogram, in the past year?  No insurance coverage for preventive health or the past year?  No insurance coverage for preventive exams  The hea		
46. In the past year, have you made any medical claims that were denied by your health insurance?  Yes  No  17. In the past year, have you been surprised by any medical bills that you thought would be covered by your health insurance?  Yes  No  What is the main reason that you do not have health insurance?  Employer does not provide health insurance. Cannot afford to purchase health insurance. Cannot afford dependent coverage Other, please specify:  19. Do you get physical exams or health check-ups at least once a year?  Yes → 60 to #51  No  19. Do you get physical exams or health check-ups at least once a year?  No insurance coverage Other, please specify:  15. What is the main reason that you did not get a physical exam in the past year?  No insurance coverage Other, please specify:  15. Have you had any preventive health care exams, like a colonoscopy or mammogram, in the past 5 years?  No insurance coverage for preventive exams The co-pay is too expensive No time No doctor No time No doctor No time No doctor No time No doctor Somewhat concerned A little concerned		
Self-Purchased Medicare Medicaid Other, please specify:  46. In the past year, have you made any medical claims that were denied by your health insurance? Yes No No  47. In the past year, have you been surprised by any medical bills that you thought would be covered by your health insurance? Yes No No  48. What is the main reason that you do not have health insurance Cannot afford to purchase health insurance overage Other, please specify:  49. Do you get physical exams or health check-ups at least once a year? Yes → Go to #56 No  50. What is the main reason that you did not get a physical exam in the past year? No insurance coverage Insurance does not cover routine physical exams The co-pay is too expensive No time No doctor Not needed. I am healthy Other, please specify:  b. No insurance coverage for preventive exams The co-pay is too expensive No time No doctor Not needed. I am healthy Other, please specify:		
Self-Purchased Medicare Medicaid Other, please specify:  46. In the past year, have you made any medical claims that were denied by your health insurance? Yes No No  47. In the past year, have you been surprised by any medical bills that you thought would be covered by your health insurance? Yes No No  48. What is the main reason that you do not have health insurance Cannot afford to purchase health insurance overage Other, please specify:  49. Do you get physical exams or health check-ups at least once a year? Yes → Go to #56 No  50. What is the main reason that you did not get a physical exam in the past year? No insurance coverage Insurance does not cover routine physical exams The co-pay is too expensive No time No doctor Not needed. I am healthy Other, please specify:  b. No insurance coverage for preventive exams The co-pay is too expensive No time No doctor Not needed. I am healthy Other, please specify:	Employer provided	a. Never needed a doctor
Medicare  No No  Medicare Medicare  No In the past year, have you made any medical claims that were denied by your health insurance? Yes No  Mo  Mo  Medicare No In the past year, have you made any medical claims that were denied by your health insurance? Yes No  Mo  Medicare  No In the past year, have you been surprised by any medical bills that you thought would be covered by your health insurance? Yes No  Mo  Medicare No insurance? So No  Medicare  No insurance overage Insurance does not provide health insurance No insurance coverage Insurance does not cover routine physical exams The co-pay is too expensive No time No doctor Not needed. I am healthy Other, please specify:  My area  No insurance on the specify:  No Nor needed. I am healthy Other, please specify:  No Somewhat concerned A little concerned A little concerned		b. No insurance covered providers in
Other, please specify:  46. In the past year, have you made any medical claims that were denied by your health insurance?  Yes  No  47. In the past year, have you been surprised by any medical bills that you thought would be covered by your health insurance?  Yes  No  What is the main reason that you do not have health insurance?  Cannot afford to purchase health insurance  Yes → Go to #56  No  55. What is the main reason that you did not get a physical exam in the past year?  No insurance coverage  Insurance does not cover routine physical exams  The co-pay is too expensive  No time  No doctor  No time  No doctor  Not needed. I am healthy  Other, please specify:  4. No insurance  Do not like primary care physician assigned  f. Other, please specify:  53. Where do you go when you need to see a doctor about a non-emergency health problem or illness?  Regular physician  Emergency Room  Fergular Insurance  Cannot afford to purchase health insurance  No lime  No doctor  Cannot afford to purchase health insurance	O Medicare	. 0 0
46. In the past year, have you made any medical claims that were denied by your health insurance?  Yes  No  47. In the past year, have you been surprised by any medical bills that you thought would be covered by your health insurance?  Yes  No  48. What is the main reason that you do not have health insurance?  Employer does not provide health insurance.  Cannot afford to purchase health insurance.  Cannot afford dependent coverage.  Other, please specify:  49. Do you get physical exams or health check-ups at least once a year?  Yes → Go to #51  No  50. What is the main reason that you did not get a physical exam in the past year?  No insurance coverage  Insurance does not cover routine physical exams  The co-pay is too expensive  No time  No doctor  Not needed. I am healthy  Other, please specify:  e. Do not like primary care physical assigned  f. Other, please specify:  53. Where do you go when you need to see a doctor about a non-emergency health problem or illness?  Regular physician  Emergency Room  Urgent Care Clinic  Community Health Clinic  Other, please specify:  54. Have you had any preventive health care exams, like a colonoscopy or mammogram, in the past 5 years?  Yes → Go to #56  No  55. What is the main reason that you have not had a preventive exam in the past 5 years?  No insurance coverage of the health insurance coverage of the please specify:  Somewhat concerned are you with being able to afford healthcare in the next 5 years?  Very concerned  No time  No doctor  Not needed. I am healthy  Other, please specify:	○ Medicaid	c. No preferred providers in my area
46. In the past year, have you made any medical claims that were denied by your health insurance?  Yes No  47. In the past year, have you been surprised by any medical bills that you thought would be covered by your health insurance?  Yes Go to #49  48. What is the main reason that you do not have health insurance? Cannot afford to purchase health insurance Cannot afford dependent coverage Other, please specify:  Yes → Go to #51 No  50. What is the main reason that you did not get a physical exam in the past year? No insurance coverage Insurance does not cover routine physical exams The co-pay is too expensive No time No doctor Not needed. I am healthy Other, please specify:  Assigned f. Other, please specify:  S3. Where do you go when you need to see a doctor about a non-emergency health problem or illness? Regular physician Emergency Room Urgent Care Clinic Community Health Clinic Other, please specify:  S4. Have you had any preventive health care exams, like a colonoscopy or mammogram, in the past 5 years? Yes → Go to #56 No  S5. What is the main reason that you have not had a preventive exam in the past 5 years? No insurance coverage for preventive exams The health insurance coverage Other, please specify:  S6. How concerned are you with being able to afford healthcare in the next 5 years? Very concerned A little concerned A little concerned	Other, please specify:	
46. In the past year, have you made any medical claims that were denied by your health insurance?  Yes No  47. In the past year, have you been surprised by any medical bills that you thought would be covered by your health insurance?  Yes Go to #49  48. What is the main reason that you do not have health insurance? Cannot afford to purchase health insurance Cannot afford dependent coverage Other, please specify:  Yes → Go to #51 No  50. What is the main reason that you did not get a physical exam in the past year? No insurance coverage Insurance does not cover routine physical exams The co-pay is too expensive No time No doctor Not needed. I am healthy Other, please specify:  Assigned f. Other, please specify:  S3. Where do you go when you need to see a doctor about a non-emergency health problem or illness? Regular physician Emergency Room Urgent Care Clinic Community Health Clinic Other, please specify:  S4. Have you had any preventive health care exams, like a colonoscopy or mammogram, in the past 5 years? Yes → Go to #56 No  S5. What is the main reason that you have not had a preventive exam in the past 5 years? No insurance coverage for preventive exams The health insurance coverage Other, please specify:  S6. How concerned are you with being able to afford healthcare in the next 5 years? Very concerned A little concerned A little concerned		e. Do not like primary care physician
46. In the past year, have you made any medical claims that were denied by your health insurance?  Yes  No  47. In the past year, have you been surprised by any medical bills that you thought would be covered by your health insurance?  Yes  No  48. What is the main reason that you do not have health insurance?  Employer does not provide health insurance Cannot afford to purchase health insurance Cannot afford dependent coverage Other, please specify:  49. Do you get physical exams or health check-ups at least once a year?  Yes → Go to #51  No  50. What is the main reason that you did not get a physical exam in the past year?  No insurance coverage Insurance does not cover routine physical exams The co-pay is too expensive No time No doctor Not needed. I am healthy Other, please specify:  53. Where do you go when you need to see a doctor about a non-emergency health problem or illness? Regular physician Emergency Room Urgent Care Clinic Community Health Clinic Other, please specify:  54. Have you had any preventive health care exams, like a colonoscopy or mammogram, in the past 5 years?  Yes → Go to #56 No  55. What is the main reason that you have not had a preventive exam in the past 5 years? No insurance coverage for preventive exams The health insurance co-pay is too expensive No time No doctor Not needed. I am healthy Other, please specify:  56. How concerned are you with being able to afford healthcare in the next 5 years? Very concerned Somewhat concerned A little concerned		
claims that were denied by your health insurance?  Yes  No  47. In the past year, have you been surprised by any medical bills that you thought would be covered by your health insurance?  Yes  No  48. What is the main reason that you do not have health insurance?  Employer does not provide health insurance  Cannot afford to purchase health insurance  Cannot afford to purchase health insurance  Other, please specify:  49. Do you get physical exams or health check-ups at least once a year?  Yes → Go to #51  No  50. What is the main reason that you did not get a physical exam in the past year?  No insurance coverage  Insurance does not cover routine physical exams  The co-pay is too expensive  No time  No doctor  Not needed. I am healthy  Other, please specify:  53. Where do you go when you need to see a doctor about a non-emergency health problem or illness?  Regular physician  Emergency Room  Urgent Care Clinic  Community Health Clinic  Other, please specify:  54. Have you had any preventive health care exams, like a colonoscopy or mammogram, in the past 5 years?  Yes → Go to #56  No  55. What is the main reason that you have not had a preventive exam in the past 5 years?  No time  No doctor  Cannot afford to purchase health insurance  Cannot afford dependent coverage  Other, please specify:  656. How concerned are you with being able to afford healthcare in the next 5 years?  Very concerned  Somewhat concerned  A little concerned		f. Other, please specify:
Yes		
<ul> <li>No</li> <li>47. In the past year, have you been surprised by any medical bills that you thought would be covered by your health insurance?  Yes No  What is the main reason that you do not have health insurance?  Employer does not provide health insurance Cannot afford to purchase health insurance Cannot afford dependent coverage Other, please specify:  What is the main reason that you do not have health of the please specify:  What is the main reason that you do not have health insurance?  So you get physical exams or health check-ups at least once a year? Yes → Go to #51 No  No insurance coverage Insurance does not cover routine physical exams The co-pay is too expensive No time No doctor Not needed. I am healthy Other, please specify:  \$ 33. Where do you go when you need to see a doctor about a non-emergency health problem or illness? Regular physician Emergency Room Urgent Care Clinic Community Health Clinic Other, please specify:  \$ 44. Have you had any preventive health care exams, like a colonoscopy or mammogram, in the past 5 years? Yes → Go to #56 No  \$ 55. What is the main reason that you have not had a preventive exam in the past 5 years? No insurance coverage for preventive exams The health insurance co-pay is too expensive No time No doctor Cannot afford to purchase health insurance Cannot afford dependent coverage Other, please specify:  \$ 60. How concerned are you with being able to afford healthcare in the next 5 years? Very concerned S 60. How concerned A little concerned A little concerned A little concerned</li> </ul>		
47. In the past year, have you been surprised by any medical bills that you thought would be covered by your health insurance?  Yes No  48. What is the main reason that you do not have health insurance?  Employer does not provide health insurance Cannot afford to purchase health insurance Cannot afford dependent coverage Other, please specify:  49. Do you get physical exams or health check-ups at least once a year? Yes → Go to #51 No  50. What is the main reason that you did not get a physical exam in the past year? No insurance coverage Insurance does not cover routine physical exams The co-pay is too expensive No time No doctor Not needed. I am healthy Other, please specify:  about a non-emergency health problem or illness? Regular physician Emergency Room Urgent Care Clinic Community Health Clinic Other, please specify:  54. Have you had any preventive health care exams, like a colonoscopy or mammogram, in the past 5 years? No insurance coverage for preventive exams in the past 5 years? No insurance co-pay is too expensive No time No doctor Other, please specify:  55. What is the main reason that you have not had a preventive exam in the past 5 years? No insurance coverage of preventive exams or health insurance co-pay is too expensive of the health insurance co-pay is too expensive of the health insurance of the past 5 years?  Other, please specify:  56. How concerned are you with being able to afford healthcare in the next 5 years? Very concerned Somewhat concerned A little concerned	<u> </u>	F3. Where do you as when you need to one a deater
A7. In the past year, have you been surprised by any medical bills that you thought would be covered by your health insurance?  A8. What is the main reason that you do not have health insurance?  Employer does not provide health insurance Cannot afford to purchase health insurance Cannot afford dependent coverage Other, please specify:  49. Do you get physical exams or health check-ups at least once a year?  Yes → Go to #51 No  50. What is the main reason that you did not get a physical exam in the past year? No insurance coverage Insurance does not cover routine physical exams The co-pay is too expensive No time No doctor Not needed. I am healthy Other, please specify:  Regular physician Emergency Room Urgent Care Clinic Community Health Clinic Other, please specify:  54. Have you had any preventive health care exams, like a colonoscopy or mammogram, in the past 5 years? Yes → Go to #56 No  55. What is the main reason that you have not had a preventive exam in the past 5 years? No insurance coverage for preventive exams The health insurance coverage Other, please specify:  Somewhat concerned are you with being able to afford healthcare in the next 5 years? Very concerned Somewhat concerned A little concerned	∪ No	
medical bills that you thought would be covered by your health insurance?  Yes → Go to #49  48. What is the main reason that you do not have health insurance?  Employer does not provide health insurance Cannot afford to purchase health insurance Cannot afford dependent coverage Other, please specify:  49. Do you get physical exams or health check-ups at least once a year? Yes → Go to #51 No  50. What is the main reason that you did not get a physical exam in the past year? No insurance coverage Insurance does not cover routine physical exams The co-pay is too expensive No time No doctor Not meeded. I am healthy Other, please specify:  Emergency Room Urgent Care Clinic Community Health Clinic Other, please specify:  54. Have you had any preventive health care exams, like a colonoscopy or mammogram, in the past 5 years? Yes → Go to #56 No  55. What is the main reason that you have not had a preventive exam in the past 5 years? No insurance coverage for preventive exams The health insurance co-pay is too expensive Other, please specify:  56. How concerned are you with being able to afford healthcare in the next 5 years? Very concerned Somewhat concerned A little concerned	47. In the nast year, have you been surprised by any	
by your health insurance?  Yes No  What is the main reason that you do not have health insurance?  Cannot afford to purchase health insurance Cannot afford dependent coverage Other, please specify:  49. Do you get physical exams or health check-ups at least once a year?  Yes → Go to #51 No  No  50. What is the main reason that you did not get a physical exam in the past year? No insurance coverage Insurance does not cover routine physical exams The co-pay is too expensive No time No time No doctor Not needed. I am healthy Other, please specify:  Urgent Care Clinic Community Health Clinic Other, please specify:  54. Have you had any preventive health care exams, like a colonoscopy or mammogram, in the past 5 years? Yes → Go to #56 No  55. What is the main reason that you have not had a preventive exam in the past 5 years? No insurance coverage for preventive exams The health insurance co-pay is too expensive No doctor Cannot afford to purchase health insurance Cannot afford to purchase health insurance Cannot afford dependent coverage Other, please specify:  56. How concerned are you with being able to afford healthcare in the next 5 years? Very concerned Somewhat concerned A little concerned		
Community Health Clinic Other, please specify:  48. What is the main reason that you do not have health insurance? Employer does not provide health insurance Cannot afford to purchase health insurance Cannot afford dependent coverage Other, please specify:  49. Do you get physical exams or health check-ups at least once a year? Yes → Go to #51 No  50. What is the main reason that you did not get a physical exam in the past year? No insurance coverage Insurance does not cover routine physical exams The co-pay is too expensive No time No doctor Not meeded. I am healthy Other, please specify:  Community Health Clinic Other, please specify:  54. Have you had any preventive health care exams, like a colonoscopy or mammogram, in the past 5 years? Yes → Go to #56 No  55. What is the main reason that you have not had a preventive exam in the past 5 years? No insurance coverage for preventive exams Cannot afford to purchase health insurance Cannot afford dependent coverage Other, please specify:  56. How concerned are you with being able to afford healthcare in the next 5 years? Very concerned Somewhat concerned A little concerned		
<ul> <li>48. What is the main reason that you do not have health insurance?</li></ul>	Vec	
48. What is the main reason that you do not have health insurance?  Employer does not provide health insurance Cannot afford to purchase health insurance Cannot afford dependent coverage Other, please specify:  49. Do you get physical exams or health check-ups at least once a year? Yes → Go to #51 No  50. What is the main reason that you did not get a physical exam in the past year? No insurance coverage Insurance does not cover routine physical exams The co-pay is too expensive No time No doctor Not ime No doctor Not needed. I am healthy Other, please specify:  54. Have you had any preventive health care exams, like a colonoscopy or mammogram, in the past 5 years? Yes → Go to #56 No  55. What is the main reason that you have not had a preventive exam in the past 5 years? No insurance coverage for preventive exams The health insurance co-pay is too expensive No time No doctor Cannot afford to purchase health insurance Cannot afford dependent coverage Other, please specify:  56. How concerned are you with being able to afford healthcare in the next 5 years? Very concerned Somewhat concerned A little concerned	→ Go to #49	
health insurance?  Employer does not provide health insurance Cannot afford to purchase health insurance Cannot afford dependent coverage Other, please specify:  49. Do you get physical exams or health check-ups at least once a year?  Yes → Go to #51 No  50. What is the main reason that you did not get a physical exam in the past year?  No insurance coverage Insurance does not cover routine physical exams The co-pay is too expensive No time No doctor Not needed. I am healthy Other, please specify:  54. Have you had any preventive health care exams, like a colonoscopy or mammogram, in the past 5 years?  Yes → Go to #56 No  55. What is the main reason that you have not had a preventive exam in the past 5 years? No insurance coverage for preventive exams The health insurance co-pay is too expensive No doctor Cannot afford to purchase health insurance Cannot afford dependent coverage Other, please specify:  56. How concerned are you with being able to afford healthcare in the next 5 years? Very concerned Somewhat concerned A little concerned		Other, please specify.
<ul> <li>Employer does not provide health insurance</li> <li>Cannot afford to purchase health insurance</li> <li>Cannot afford dependent coverage</li> <li>Other, please specify:</li> <li>49. Do you get physical exams or health check-ups at least once a year?</li> <li>Yes → Go to #51</li> <li>No</li> <li>50. What is the main reason that you did not get a physical exam in the past year?</li> <li>No insurance coverage</li> <li>Insurance does not cover routine physical exams</li> <li>The co-pay is too expensive</li> <li>No time</li> <li>No doctor</li> <li>No insurance does not cover routine physical exams</li> <li>The co-pay is too expensive</li> <li>No time</li> <li>No doctor</li> <li>Cannot afford to purchase health insurance</li> <li>Cannot afford dependent coverage</li> <li>Other, please specify:</li> <li>56. How concerned are you with being able to afford healthcare in the next 5 years?</li> <li>Very concerned</li> <li>Somewhat concerned</li> <li>A little concerned</li> </ul>		
Cannot afford to purchase health insurance Cannot afford dependent coverage Other, please specify:  49. Do you get physical exams or health check-ups at least once a year? Yes → Go to #56 No  55. What is the main reason that you have not had a preventive exam in the past 5 years? No insurance coverage for preventive exams The health insurance co-pay is too expensive No time No doctor Cannot afford to purchase health insurance Cannot afford to purchase health insurance Cannot afford to purchase health insurance Cannot afford dependent coverage Other, please specify:  56. How concerned are you with being able to afford healthcare in the next 5 years? Very concerned Somewhat concerned A little concerned		54. Have you had any preventive health care exams.
Other, please specify:  Other, please specify:  49. Do you get physical exams or health check-ups at least once a year?  Yes → Go to #51  No  50. What is the main reason that you did not get a physical exam in the past year?  No insurance coverage  Insurance does not cover routine physical exams  The co-pay is too expensive  No time  No doctor  Not needed. I am healthy  Other, please specify:  years?  Yes → Go to #56  No  55. What is the main reason that you have not had a preventive exam in the past 5 years?  No insurance coverage for preventive exams  The health insurance co-pay is too expensive  No doctor  Cannot afford to purchase health insurance  Cannot afford dependent coverage  Other, please specify:  56. How concerned are you with being able to afford healthcare in the next 5 years?  Very concerned  Somewhat concerned  A little concerned		· · · · · · · · · · · · · · · · · · ·
Other, please specify:  49. Do you get physical exams or health check-ups at least once a year?  Yes → Go to #51  No  50. What is the main reason that you did not get a physical exam in the past year?  No insurance coverage  Insurance does not cover routine physical exams  The co-pay is too expensive  No time  No doctor  No time  A little concerned  A little concerned		
<ul> <li>No</li> <li>No</li> <li>No</li> <li>So. What is the main reason that you have not had a preventive exam in the past 5 years? <ul> <li>No insurance coverage for preventive exams</li> <li>The health insurance co-pay is too expensive</li> <li>No time</li> <li>No doctor</li> <li>No time</li> <li>No time</li> <li>No time</li> </ul> </li> <li>No insurance does not cover routine physical exams</li> <li>The co-pay is too expensive</li> <li>No time</li> <li>No doctor</li> <li>No time</li> <li>No doctor</li> <li>Other, please specify:</li> </ul> <li>56. How concerned are you with being able to afford healthcare in the next 5 years? <ul> <li>Very concerned</li> <li>Somewhat concerned</li> <li>A little concerned</li> </ul> </li>		O Yes → Go to #56
49. Do you get physical exams or health check-ups at least once a year?  Yes → Go to #51  No  No  What is the main reason that you did not get a physical exam in the past year?  No insurance coverage  Insurance does not cover routine physical exams  The co-pay is too expensive  No time  No doctor  No time  No doctor  No time  On time  Other, please specify:   56. How concerned are you with being able to afford healthcare in the next 5 years?  Very concerned  Somewhat concerned  A little concerned	O strict, prease specify.	O No
49. Do you get physical exams or health check-ups at least once a year?  Yes → Go to #51  No  No  What is the main reason that you did not get a physical exam in the past year?  No insurance coverage  Insurance does not cover routine physical exams  The co-pay is too expensive  No time  No doctor  No time  No doctor  No time  On time  Other, please specify:   56. How concerned are you with being able to afford healthcare in the next 5 years?  Very concerned  Somewhat concerned  A little concerned		es and all all all all all all all all all al
least once a year?  Yes → Go to #51  No  No time  No doctor  No insurance coverage for preventive exams  The health insurance co-pay is too expensive  No time  No doctor  No insurance coverage  Insurance does not cover routine physical exams  The co-pay is too expensive  No time  No doctor  No time  No doctor  No trime  No doctor  Not needed. I am healthy  Other, please specify:  No insurance coverage or preventive exams  The health insurance co-pay is too expensive  Cannot afford to purchase health insurance  Cannot afford dependent coverage  Other, please specify:  56. How concerned are you with being able to afford healthcare in the next 5 years?  Very concerned  Somewhat concerned  A little concerned	49. Do you get physical exams or health check-ups at	
Yes → Go to #51  No  No  No time  No doctor  Cannot afford to purchase health insurance  Cannot afford dependent coverage  Insurance does not cover routine physical exams  The co-pay is too expensive  No time  No doctor  No time  Other, please specify:  56. How concerned are you with being able to afford healthcare in the next 5 years?  Very concerned  Somewhat concerned  A little concerned		<ul> <li>No insurance coverage for preventive exams</li> </ul>
No No time  No doctor  So. What is the main reason that you did not get a physical exam in the past year?  No insurance coverage Insurance does not cover routine physical exams  The co-pay is too expensive No time No doctor No time No doctor Not ime Somewhat concerned Somewhat concerned A little concerned		The health insurance co-pay is too expensive
So. What is the main reason that you did not get a physical exam in the past year?  No insurance coverage Insurance does not cover routine physical exams The co-pay is too expensive No time No doctor No time No doctor Very concerned Somewhat concerned A little concerned	<u> </u>	O No time
physical exam in the past year?  No insurance coverage Insurance does not cover routine physical exams The co-pay is too expensive No time No doctor Not needed. I am healthy Other, please specify:  Cannot afford dependent coverage Other, please specify:  Somewhat concerned Other, please specify:  Cannot afford dependent coverage Other, please specify:  Somewhat concerned Other, please specify:  A little concerned		<u> </u>
No insurance coverage Insurance does not cover routine physical exams The co-pay is too expensive No time No doctor Not needed. I am healthy Other, please specify:  A little concerned	50. What is the main reason that you did not get a	
Insurance does not cover routine physical exams  The co-pay is too expensive No time No doctor Not needed. I am healthy Other, please specify:  The co-pay is too expensive No doctor No time A little concerned  A little concerned	physical exam in the past year?	
exams  The co-pay is too expensive No time No doctor Not needed. I am healthy Other, please specify:  56. How concerned are you with being able to afford healthcare in the next 5 years? Very concerned Somewhat concerned A little concerned	No insurance coverage	Other, please specify:
The co-pay is too expensive No time No doctor Not needed. I am healthy Other, please specify:  56. How concerned are you with being able to afford healthcare in the next 5 years? Very concerned Somewhat concerned A little concerned	Insurance does not cover routine physical	
No time No doctor Not needed. I am healthy Other, please specify:  No time healthcare in the next 5 years? Very concerned Somewhat concerned A little concerned	exams	
No time No doctor Not needed. I am healthy Other, please specify: healthcare in the next 5 years? Very concerned Somewhat concerned A little concerned	The co-pay is too expensive	56. How concerned are you with being able to afford
O No doctor Not needed. I am healthy Other, please specify:  O No doctor Very concerned Somewhat concerned A little concerned	O No time	
Other, please specify:  Other, please specify:  Somewhat concerned  A little concerned		
Other, please specify:  A little concerned	Not needed. I am healthy	<u> </u>
	Other, please specify:	
That at all concerned		
		O Not at all concerned

57. How concerned are you that young people today will be able to afford the healthcare they need as they grow older?  Very concerned Somewhat concerned A little concerned Not at all concerned	News, Media, and Medicaid  Nebraskans in November 2018 voted to expand Medicaid to provide healthcare to people ages 19 to 64 who have annual income up to \$16,753 for individuals or up to \$34,638 for a family of four. The federal government will pay 90 percent of the expansion cost. The expansion plan has two levels –
areas of Nebraska will not be able to get access to the healthcare they need in the next ten years?  Very concerned  Somewhat concerned  A little concerned  Not at all concerned	basic and prime. Basic will include physician and hospital services and certain prescription drugs. Prime will include basic as well as coverage for dental, vision and over-the-counter drugs. After the first year, prime recipients must work or look for work, or be in college or an apprenticeship, or volunteer for a public charity, or be a caretaker for a relative.
<ul> <li>59. Have you ever experienced any problems paying medical bills in the past year?</li> <li>Yes</li> <li>No</li> </ul>	65. After reading the background information, how do you feel about Nebraska Medicaid expansion?  Strongly support  Somewhat support
60. Should Medicare be expanded to cover anyone who is age 55 or older?  Yes No	Neither support nor oppose     Somewhat oppose     Strongly oppose
61. Should Medicare be available at standard rates to anyone who does not have employer covered health insurance?  Yes No	66. Please briefly describe the main reason why you feel the way you do about Nebraska Medicaid expansion?
62. Should employer and private healthcare insurance be replaced by a universal Medicare type insurance provided to everyone? Yes	About Your Household
○ No	67. Do you or some member of your household own your home outright, buying it, or renting?
63. Have you ever felt that a healthcare provider	Own outright
treated you unfairly or did not respect you when you sought treatment or advice?	Buying (paying a mortgage)
Yes	Renting     Provided as part of job/wages
O No → Go to #65	Other, please specify:
64. Do you feel each of the following was a reason for	
being treated unfairly or without respect by a	
healthcare provider? Yes No	68. Which of the following comes closest to the kind
a. Age	of housing unit you now live in?
b. Disability	O Detached single family house
c. Gender	Mobile home     Townhouse/Condominium
e. Religion	O Apartment/Duplex
f. Sexual Orientation	Other, please specify:
g. Other, please specify:	

69. What is your current marital or relationship	About Yourself
status?	About Yourself
O Married	75. Are you:
Married, living apart	O Male
Not married, but living with a partner	O Female
(cohabiting)	O
O Never married	
O Divorced	
O Widowed	76. What year were you born?
○ Separated	
70. How many children age 18 and younger live in	77. What is your zip code?
your household?	
your nouschold.	
Children (age 18 and younger)	78. Do you consider yourself to be Hispanic or
	Latino/a?
	○ Yes
71. Including yourself, how many adults age 19 and	○ No
older live in your household?	70 What are a second a second decrease of the half
Adults (age 19 and older)	<ol> <li>What race or races do you consider yourself to be? (Check all that apply)</li> </ol>
	White (Caucasian)
	Black or African American
72. Please indicate the category that describes your	
total family income in the last 12 months.	Asian
O Less than \$10,000	American Indian or Alaska Native
\$10,000 to less than \$20,000	Native Hawaiian or other Pacific Islander
\$20,000 to less than \$30,000	Other, please specify:
\$30,000 to less than \$40,000	
\$40,000 to less than \$50,000	
\$50,000 to less than \$75,000	80. What is the highest degree you have attained?
\$75,000 to less than \$100,000	O No diploma
\$100,000 to less than \$150,000	High School Diploma/GED
\$150,000 or more	Some college, but no degree
J , ,	Technical/Associate/Junior College (2 yr., LPN)
	Bachelor's Degree (4 yr., BA, BS, RN)
73. During the past 12 months, how much difficulty	Graduate Degree
have you had paying your bills?	(Masters, PhD, Law, Medicine)
A great deal of difficulty	
Quite a bit of difficulty	81. Do you think of yourself as:
O Some difficulty	O Heterosexual/straight
A little difficulty	Homosexual/gay or lesbian
No difficulty at all	○ Bisexual
	Something else
74. Overall, how satisfied or dissatisfied are you with	O Not sure
your current financial situation?	O NOC SUICE
Very satisfied	82. As far as you know, are any of your immediate
O Satisfied	family members, relatives, neighbors, co-workers,
Neither satisfied nor dissatisfied	or close friends gay, lesbian, or bisexual?
O Dissatisfied	O Yes
Very dissatisfied	○ No
O TELY GISSALISITED	

83. In general, what do you consider yourself politically?  Democrat Republican Independent	88. During the average week, how many hours do you usually work, NOT including the time you travel to and from work? (In the box below, write the total hours worked including any second jobs.)  Average total hours per week
Other, please specify:	
	89. How often do you attend religious services?
	Several times a week
84. In general, how would you describe your political	Once a week
views?	Nearly every week
O Very liberal	About once a month
C Liberal	Several times a year
O Middle-of-the-road	About once a year
O Conservative	Less than once a year
O Very conservative	O Never
Other, please specify:	
	90. In general, how much do your religious or spiritual
	beliefs influence your daily life?
85. Who did you vote for in the 2016 Presidential	O Very much
Election?	Quite a bit
Clinton	Some
O Trump	O A little
Other, please specify:	O None
	O Does not apply, not religious or spiritual
O Did not vote	Od Davis and davis and the ball nations
O Did not vote	91. Do you consider yourself to be Protestant, Catholic, Jewish, Muslim, or something else?
86. Do you typically work full-time, part-time, go to	O Protestant
school, keep house, or something else? (Check all	O Catholic
that apply)	) Jewish
Working full-time (35 hours or more)	O Muslim
Working part-time	O None (no religion)
Have a job, but not at work	Other, please specify:
(due to illness, vacation, or strike)	Strier, preuse speerry.
Unemployed, laid off, looking for work	
Retired	
In school	92. How many times in the past 12 months have you:
Keeping house Go to	a. Worked on a community project
Disabled #89	b. Attended any public meeting in
Other, specify:	which there was a discussion of
	town or school affairs
87. How satisfied or dissatisfied are you with your	c. Attended a political meeting or rally
iob?	d. Attended any club or organizational
O Very satisfied	meeting (not including meetings for
O Satisfied	work)
Neither satisfied nor dissatisfied	e. Volunteered
O Dissatisfied	f. Attended religious services (not
Very dissatisfied	including weddings and funerals)
	-

93. Would you say that your overall heal being is excellent, good, fair or poor?  Excellent Good Fair Poor	O Y	ou smoke cigare 'es No	ttes?		
95. During the past 4 weeks (28 days), he					
	All of the	Most of the	Some of the	A little of the	None of the
	time	time	time	time	time
a. So sad nothing could cheer	0	0	0	0	0
you up	0		0	0	0
b. Nervous	0	0	0	0	0
c. Restless or fidgety	0	0	0	0	0
d. Hopeless	0	0	0	0	0
e. That everything was an effort	0	0	0	0	0
f. Worthless	0	0	0	0	0
96. Please use the space below to provid	la anu aanun an <b>t</b>	a au faadhaali			
		ık you			
Please use the postage-paid r Questions or		tionnaire.			rn <b>yo</b> ur
	Bureau of Soc	iological Rese	earch		
	University of	Nebraska-Lin	ncoln		
90	07 Oldfather H	Iall   PO Box	880325		
	Lincoln, N	E 68588-032	5		
F	Phone: 1-800-	480-4549 (tol	l free)		
	E-mail: b	osr@unl.edu			

# <u>Web</u>

<del>, o.</del>	
Life In Nebraska	
Overall, how satisfied or dissatisfied are you with living in Nebraska?	
O Very satisfied O Somewhat satisfied	
O Neutral	
O Somewhat dissatisfied	
O Very dissatisfied	
All in all, do you think things in Nebraska are generally headed in the right direction or the wrong direction?	
O Right direction O Wrong direction	
O Unsure	
All in all, do you think things in the country as a whole are generally headed in the right direction or the wrong direction?	
O Right direction O Wrong direction	
O Unsure	
$\rightarrow$	

Were you born in Nebraska, another state, or a foreign country?
O Nebraska
O Another state O Foreign country
Are you still living in the same residence as you were 2 years ago?
O Yes
O No
Do you live in a farm, in open country but not on a farm, or in a town or city?
O Farm
O Open country, but not a farm
O Town or city
How many years have you lived in this Nebraska county? (Please enter "0" if less than 1 year.)
Year(s)
←

# Outdoor Recreation Which of the following best describes your interest or involvement in fishing? I have never heard of fishing I have heard of fishing, but never thought about going fishing I am curious about fishing, but never thought about going fishing I have fished with assistance or invitation from someone else, but have no interest in fishing again I have fished with assistance or invitation from someone else, and I want to go fishing again (and I would fish again if I had support) I fish regularly I fish regularly I tish regularly and am compelled to teach others to fish I used to fish, but no longer fish

	Yes	No
I have no interest in fishing	0	0
I do not know how to fish	0	0
I do not have anyone to take me fishing	0	0
I do not have a place to go fishing	0	0
I do not have the equipment for fishing	0	0
I do not have time to fish	0	0
I do not like to eat fish	0	0
It is boring	0	0
My family and friends do not fish	0	0
Other	0	0
←		
Vhat other factor(s) prevented yo	ou from fishing?	
Vould you be interested in fishing  O Yes  O No	g if provided the opportunity?	

Fishing	Day(s)	
Ice fishing	Day(s)	
Hunting	Day(s)	
Shooting sports (trap, sporting clays, target)	Day(s)	
Camping (cabins, RV, tenting, back-packing)	Day(s)	
Wildlife viewing (bird, wildlife, photography)	Day(s)	
Bicycling (road, trail, mountain, stunt)	Day(s)	
Adventure sports (skate boarding, rock climbing, sky diving, scuba diving)	Day(s)	
Paddle sports (kayak, paddleboard, tanking)	Day(s)	
Pleasure boating (jet skiing, water skiing)	Day(s)	
Winter sports (sledding, skiing, ice skating)	Day(s)	
Swimming	Day(s)	
Hiking	Day(s)	

On how many days did you parti 2019? (Please enter "0" if you di	cipate in the following recreational activities during d not.)	
Photography	Day(s)	
Gardening/horticulture	Day(s)	
Sewing/quilting/knitting/scrapbooking	Day(s)	
Woodworking/metal working	Day(s)	
Art (painting, drawing, pottery, poetry)	Day(s)	
Cultural sites (museums, zoos, galleries)	Day(s)	
Driving (motorcycling, classic cars, touring)	Day(s)	
Watching TV/surfing the Internet/computer games	Day(s)	
Foraging for wild fruits, edible plants, or mushrooms for personal consumption	Day(s)	
_		
<b>←</b>	$\rightarrow$	

On how many days d 2019? (Please enter	d you participate in the fol "0" if you did not.)	lowing recreational ad	ctivities during
Golf	Day(s)		
Attending spectator sports (college, high school, professional)	Day(s)		
Coaching or watching kids who are participating in group activities	Day(s)		
Participating in team sports (basketball, volleyball, softball)	Day(s)		
Recreational sports (frisbee golf, tennis)	Day(s)		
Fitness (walking, running weight lifting)	Day(s)		
Other	Day(s)		
←			<b>→</b>
What other recreation	nal activities did you partici	pate in during 2019?	
←			$\left[ \begin{array}{c} \rightarrow \end{array} \right]$

Nev	vs, Media, and Medicaid
How	much do you trust or distrust the local and statewide news reported by your local
Neb	raska news media (newspaper, radio station, television station)?
0	Strongly trust
0	Somewhat trust
0	Neither trust nor distrust
0	Somewhat distrust
0	Strongly distrust
How	much do you trust or distrust the news reported by national news media?
0	Strongly trust
0	Somewhat trust
0	Neither trust nor distrust
0	Somewhat distrust
0	Strongly distrust
How	do you feel about the decision to expand Medicaid eligibility in Nebraska?
0	Strongly support
0	Somewhat support
0	Neither support nor oppose
$\sim$	Somewhat oppose
	contentat oppose

Early Childhood
How satisfied or dissatisfied are you with the quality of child care and education in the city or area where you live?
O Very satisfied O Satisfied O Neither satisfied nor dissatisfied O Dissatisfied O Very dissatisfied
Are you raising a child eight years old or younger that lives in this home?
O Yes O No
$\qquad \qquad -$
What is the age of your youngest child?
Year(s)
Does this child have an identified disability?
O Yes O No
←

Please consider your youngest child under 5 years old as you answer the following questions.
In a typical week, how often do you or any other family member read books with your child?
O Every day O 3 to 6 times O Once or twice O Not at all
Does your child attend child care or school?
O Yes O No
←
How much do you pay during a typical week for this child's care and/or education?
O Per day \$
O Per week \$ O Per month \$
$\qquad \qquad \longleftarrow$

low much do you sp bllowing expenses?	end on chil	d care and	education	compared t	to each of t	he
	A lot less on child care and education	A little less on child care and education	About the same amount	A little more on child care and education	A lot more on child care and education	Not applicable
Rent/house payment	0	0	0	0	0	0
Utilities	0	0	0	0	0	0
Food	0	0	0	0	0	0
Car payment(s)	0	0	0	0	0	0
Loans/student loans	0	0	0	0	0	0
Medical expenses	0	0	0	0	0	0

	Yes	No
Unpaid employer leave following this child's birth	0	0
Paid employer leave following this child's birth	0	0
Employer pays portion/all of child care fees/tuition	0	0
Child care subsidy (State-funded)	0	0
Child care tax-credit	0	0
Flexible spending account (to help pay for child care fees/tuition)	0	0
Paid time off when my child is ill and I need to stay home	0	0
Child care provided for free from a friend or relative	0	0

Duri <u>hour</u>	ng a typical week, where does your child spend the most time <u>during the daytime</u> rs?
0	Our home with a parent or family member
0	In a friend or neighbor's home
0	At home with a nanny or au pair
0	Child care center/daycare provider
0	Public school preschool/pre-kindergarten
0	Private preschool/pre-kindergarten
0	Special education preschool classroom
0	Kindergarten
0	Elementary school (1st – 3rd grade)
0	After school care

For the next questions, please consider the setting, outside of the home, in which your child spends the most time. How would you rate this setting for providing these aspects of your child's early care and education? Poor Fair Good Excellent 0 0 0 0 Nutrition environment Teaching how to get 0 0 0 0 along with others 0 0 0 Safety 0 0 Nutrition Physical activity 0 Discipline Teaching literacy: 0 letters, sounds, and words Teaching mathematics: 0 0 0 0 numbers, counting, and problem-solving

How much do the adults in this setting (teachers, caregivers, administrators) value your family's culture and background?
O Very much O Quite a bit
O Some O A little bit O Not at all
How comfortable are you talking with your child's teacher/caregiver about your child's development and needs?
O Very comfortable O Quite a bit comfortable
O Somewhat comfortable
A little bit comfortable     Not at all comfortable
Overall, how satisfied or dissatisfied are you with the quality of care and education that your child receives?
O Very satisfied
O Satisfied O Neither satisfied nor dissatisfied
O Dissatisfied
O Very dissatisfied
<b>←</b>

	Yes	No
Missed a full day of work	0	0
Been late for work	0	0
Left work earlier than normal	0	0
Been distracted at work	0	0
Turned down a job offer/promotion	0	0
onen promotion		
Reduced your work hours or quit rom what sources do you g	O get information about serv	O ices for your child?
Reduced your work hours or quit	get information about serv	ices for your child?
Reduced your work hours or quit		
Reduced your work hours or quit rom what sources do you	get information about serv Yes	ices for your child?
Reduced your work hours or quit  rom what sources do you of  Pediatrician  Teacher/Child care	get information about serv Yes O	ices for your child?  No  O
Reduced your work hours or quit  rom what sources do you go  Pediatrician  Teacher/Child care provider	get information about serv  Yes  O	ices for your child?  No  O
Reduced your work hours or quit  rom what sources do you g  Pediatrician  Teacher/Child care provider  Family member	get information about serv  Yes  O	ices for your child?  No  O  O

Which of these characteristics are the most important for your child to be ready for kindergarten? Please select the 5 you consider most important.
☐ Finishes tasks
☐ Can count to 20 or more
☐ Takes turns and shares
☐ Has good problem-solving skills
☐ Is able to use pencils and paint brushes
☐ Is not disruptive of the class
☐ Knows the English language
☐ Is sensitive to other children's feelings
☐ Sits still and pays attention
☐ Knows most of the letters of the alphabet
☐ Can follow directions
☐ Identifies primarily colors and shapes
☐ Communicates needs, wants, and thoughts verbally in their home language
☐ Writes own name
Read or pretends to read storybooks
$\leftarrow$
<del>_</del>

Did each of the following a child has not attended kin		-	kindergarten? If your	
	Yes	No	N/A	
My child and I visited a kindergarten classroom	0	0	0	
A kindergarten teacher visited my child's preschool classroom	0	0	0	
There was a spring orientation about kindergarten for children and parents	0	0	0	
We had an individual meeting with school staff (teachers, principals, etc.) about kindergarten	0	0	0	
We learned about expectations for kindergarten readiness	0	0	0	
←			<b>→</b>	
←			$\phantom{aaaaaaaaaaaaaaaaaaaaaaaaaaaaaaaaaaa$	

## Behavioral Health Treatment

Please describe the availability of behavioral health (which includes mental health and/or substance use disorders) service options <u>in your local community</u> for each of the following.

	Yes, there are many treatment options	Yes, but there are limited treatment options	No, but I am aware of Telehealth options	No, but there are treatment options I could easily travel to	No, there are no treatment providers	certain about availability of treatment options
Mental Health Disorders	0	0	0	0	0	0
Substance Use Disorders	0	0	0	0	0	0
Crisis Response for Behavioral Health	0	0	0	0	0	0
Youth Specific Services for Behavioral Health	0	0	0	0	0	0

←

 $\rightarrow$ 

Have you ever used any of the following to find services for behavioral health treatment for yourself or someone close to you?

	Yes	No	Don't know
Internet/yellow pages	0	0	0
Community program or directory	0	0	0
Family or friend	0	0	0
Medical or health care provider	0	0	0
Hospital	0	0	0
Law enforcement/police	0	0	0
Local Regional Behavioral Health Authority	0	0	0
Network of Care	0	0	0
Nebraska Family Helpline	0	0	0
Other help or crisis line, please specify:	0	0	0
Self-help/support group	0	0	0
Insurance carrier	0	0	0
Medicaid/Medicare Managed Care Organization	0	0	0
Local behavioral health treatment provider/ counselor	0	0	0
School	0	0	0
Church member or clergy	0	0	0
Tribal elder or official	0	0	0
Other, please specify:	0	0	0

**←** 

If you or a family member were in need of behavioral health treatment, would you have any of the following as a payment option? Don't know Yes No Covered in full by 0 0 0 private or group insurance Covered in part by 0 private or group insurance Medicaid 0 Medicare SSI/SSDI Regional Behavioral 0 Health Authority Child welfare Veterans 0 Administration Other direct federal funding Other direct state funding Private self-pay O Indian Health Services 0 Other

					_
← ]					$\rightarrow$
Community					
,					
How important are ea	ch of the follo	wing to you?			
	Extremely important	Very important	Moderately important	Slightly important	Not at all important
Identifying as a member of your community	0	0	0	0	0
Being different from members of your community	0	0	0	0	0
Cooperating with members of your community	0	0	0	0	0
Helping other members of your community	0	0	0	0	0
Being independent rather than depending on other community members	0	0	0	0	0
Which is the biggest of efforts within your con		ding in your w	ay of participa	ating in natur	al resource

	Strongly agree	Agree	Neutral	Disagree	Strongly disagree
Its plants and animals	0	0	0	0	0
Its culture	0	0	0	0	0
Its geographic setting	0	0	0	0	0
Its history	0	0	0	0	0
lts businesses	0	0	0	0	0

		Yes		No	
Surface water quality		0		0	
Surface water <u>quantity</u>		0		0	
Soil erosion		0		0	
Non-native species		0		0	
Game species		0		0	
Endangered species		0		0	
Noxious weeds		0		0	
	nunity?			State	Federal
/ho should be respond	nunity? Individuals	Neighborhoods	Cities/Towns	State agencies	Federal agencies
at affect your comm	nunity?			State	Federal
at affect your comn Surface water quality	nunity? Individuals	Neighborhoods	Cities/Towns	State agencies	Federal agencies
at affect your comm Surface water quality Surface water	nunity? Individuals	Neighborhoods O	Cities/Towns	State agencies O	Federal agencies
at affect your comm Surface water quality Surface water quantity Soil erosion	Individuals O	Neighborhoods O	Cities/Towns O	State agencies O	Federal agencies O
at affect your commonstance water quality Surface water quantity Soil erosion Non-native species	Individuals O O	Neighborhoods O O	Cities/Towns O O	State agencies O O	Federal agencies O O
	Individuals O O	Neighborhoods O O	Cities/Towns O O O	State agencies O O O	Federal agencies O O O
at affect your commonstance water quality Surface water quantity Soil erosion Non-native species Game species	Individuals O O O O	Neighborhoods O O	Cities/Towns O O O	State agencies O O O O	Federal agencies O O O O

below.		nent of disa	greement with	reaction the	statements
	Strongly agree	Agree	Neither agree nor disagree	Disagree	Strongly disagree
To be considered American, one should speak English.	0	0	0	0	0
I would support the government spending additional money to provide better programs for linguistic-minority students in public schools.	0	0	0	0	0
Parents of non- or limited-English- proficient students should be counseled to speak English with their children whenever possible.	0	0	0	0	0
It is important the people in the US learn a language in addition to English.	0	0	0	0	0
It is unreasonable to expect a regular- classroom teacher to teach a child who does not speak English.	0	0	0	0	0

The rapid learning of English should be a priority for non-English-proficient or limited-English-proficient students even if it means they lose the ability to speak their native language.	0	0	0	0	0	
Local and state governments should require that all government business (including voting) be conducted only in English.	0	0	0	0	0	
Having a non- or limited-English- proficient student in the classroom is detrimental to the learning of the other students.	0	0	0	0	0	
Regular-classroom teachers should be required to receive pre-service or in- service training to be prepared to meet the needs of linguistic minorities.	0	0	0	0	0	
Most non- and limited- English-proficient children are not motivated to learn English.	0	0	0	0	0	

	At school, the learning of the English language by non- or limited-English-proficient children should take precedence over learning subject matter.	0	0	0	0	0
	English should be the official language of the United States.	0	0	0	0	0
1	Non- and limited- English-proficient students often use unjustified claims of discrimination as an excuse for not doing well in school.	0	0	0	0	<ul><li>○</li></ul>
	Health Insurance					
	Do you have health ins  O Yes O No	surance?				
	( ←					$\phantom{aaaaaaaaaaaaaaaaaaaaaaaaaaaaaaaaaaa$

What type of health insurance coverage do you have?
O Employer provided
O Self-Purchased
O Medicare
O Medicaid O Other, please specify:
Other, please specify.
In the past year, have you made any medical claims that were denied by your health insurance?
O Yes O No
$\leftarrow$
In the past year, have you been surprised by any medical bills that you thought would be covered by your health insurance?
be covered by your health insurance?
be covered by your health insurance?  O Yes
be covered by your health insurance?
be covered by your health insurance?  O Yes
be covered by your health insurance?  O Yes
be covered by your health insurance?  O Yes

What is the main reason that you do not have health insurance?
O Employer does not provide health insurance
O Cannot afford to purchase health insurance
O Cannot afford dependent coverage
O Other, please specify:
Do you get physical exams or health check-ups at least once a year?
O Yes
O Yes
O No
$\leftarrow$
_
What is the main reason that you did not get a physical exam in the past year?
O No insurance coverage
O Insurance does not cover routine physical exams
O The co-pay is too expensive
O No time
O No doctor
O Not needed. I am healthy
O Other, please specify:
←

O Yes		
O No		
		_
<b>←</b>		
Are each of the following a reprovider?	eason for why you do not l	have a routine health care
	Yes	No
Never needed a doctor	0	0
No insurance covered providers in my area	0	0
No preferred providers in my area	0	0
III IIIV alea	0	0
No insurance		
No insurance  Do not like primary care physician	0	0
No insurance  Do not like primary	0	0
No insurance  Do not like primary care physician assigned		

What other reason(s	you do not have a ro	outine health ca	are provider?	
Where do you go wh problem or illness?	en you need to see a	doctor about a	ı non-emergency	health
O Regular physician				
O Emergency Room				
O Urgent Care Clinic				
O Community Health	Clinic			
O Other, please speci	y:			
Have you had any pr in the past 5 years? O Yes O No	eventive health care	exams, like a c	olonoscopy or m	ammogram,
				_

O The health insurance co-pay is too expensive O No time O No doctor O Cannot afford to purchase health insurance O Cannot afford dependent coverage	Vhat is the main reason that you h	have not had a preventive exam in the past 5 years?
O No time O No doctor O Cannot afford to purchase health insurance O Cannot afford dependent coverage	O No insurance coverage for preventive	/e exams
O No doctor O Cannot afford to purchase health insurance O Cannot afford dependent coverage	O The health insurance co-pay is too e	expensive
O Cannot afford to purchase health insurance O Cannot afford dependent coverage	O No time	
O Cannot afford dependent coverage	O No doctor	
	O Cannot afford to purchase health ins	surance
O Other, please specify:	O Cannot afford dependent coverage	
	O Other, please specify:	

How concerned are you with being able to afford healthcare in the next 5 years?
O Very concerned
O Somewhat concerned
O A little concerned
O Not at all concerned
How concerned are you that young people today will be able to afford the healthcare
they need as they grow older?
O Very concerned
O Somewhat concerned
O A little concerned
O Not at all concerned
How concerned are you that people living in rural areas of Nebraska will not be able to
get access to the healthcare they need in the next ten years?
O Very concerned
O Somewhat concerned
O A little concerned
O Not at all concerned
Have you ever experienced any problems paying medical bills in the past year?
O Yes
O No
Should Medicare be expanded to cover anyone who is age 55 or older?
O Yes
O No
←

Should Medicare be available at standard rates to anyone who does not have employer covered health insurance?
O Yes O No
Should employer and private healthcare insurance be replaced by a universal Medicare type insurance provided to everyone?
O Yes O No
Have you ever felt that a healthcare provider treated you unfairly or did not respect you when you sought treatment or advice?
O Yes O No
$\leftarrow$

	Yes	No
Age	0	0
Disability	0	0
Gender	0	0
Race	0	0
Religion	0	0
Sexual Orientation	0	0
Other	0	0
← /hat other reason(s) did yoealthcare provider?	ou feel you were treated unfa	airly or without respect by a
,		

News, Media, and Medicaid
Nebraskans in November 2018 voted to expand Medicaid to provide healthcare to people ages 19 to 64 who have annual income up to \$16,753 for individuals or up to \$34,638 for a family of four. The federal government will pay 90 percent of the expansion cost. The expansion plan has two levels – basic and prime. Basic will include physician and hospital services and certain prescription drugs. Prime will include basic as well as coverage for dental, vision and over-the-counter drugs. After the first year, prime recipients must work or look for work, or be in college or an apprenticeship, or volunteer for a public charity, or be a caretaker for a relative.
After reading the background information, how do you feel about Nebraska Medicaid expansion?
O Strongly support O Somewhat support
O Neither support nor oppose
O Somewhat oppose
O Strongly oppose
Please briefly describe the main reason why you feel the way you do about Nebraska Medicaid expansion?
←

About Your Household
Do you or some member of your household own your home outright, buying it, or renting?
O Own outright
O Buying (paying a mortgage)
O Renting
O Provided as part of job/wages
O Other, please specify:
Which of the following comes closest to the kind of housing unit you now live in?
O Detached single family house
O Mobile home
O Townhouse/Condominium
O Apartment/Duplex
O Other, please specify:
What is your current marital or relationship status?
O Married
O Married, living apart
O Not married, but living with a partner (cohabiting)
O Never married
O Divorced
O Widowed
O Separated

How many children age 18 and younger live in younger	our household?
Children (age 18 and younger)	
Including yourself, how many adults age 19 and	older live in your household?
Adults (age 19 and older)	
←	$\rightarrow$

Please indicate the category that describes your total family income in the last 12 months.
<ul> <li>C Less than \$10,000</li> <li>C \$10,000 to less than \$20,000</li> <li>C \$20,000 to less than \$30,000</li> <li>C \$30,000 to less than \$40,000</li> <li>C \$40,000 to less than \$50,000</li> <li>C \$50,000 to less than \$75,000</li> <li>C \$75,000 to less than \$100,000</li> <li>C \$100,000 to less than \$150,000</li> <li>C \$150,000 or more</li> </ul>
O A great deal of difficulty O Quite a bit of difficulty O Some difficulty O A little difficulty O No difficulty
Overall, how satisfied or dissatisfied are you with your current financial situation?  O Very satisfied O Satisfied O Neither satisfied nor dissatisfied O Dissatisfied O Very dissatisfied

About Yourself
Are you:
O Male
O Female
What year were you born?
What is your zip code?
Do you consider yourself to be Hispanic or Latino/a?
O Yes
O No
What race or races do you consider yourself to be? (Check all that apply)
☐ White (Caucasian)
Black or African American
☐ Asian ☐ American Indian or Alaska Native
☐ Native Hawaiian or other Pacific Islander
Other, please specify:

O No diploma			
O High School Diploma/GED			
O Some college, but no degree			
O Technical/Associate/Junior Colle	ge (2 yr., LPN	l)	
O Bachelor's Degree (4 yr., BA, BS	5, RN)		
O Graduate Degree (Masters, PhD	, Law, Medicir	ne)	

Do you think of yourself as:
O Heterosexual/straight
O Homosexual/gay or lesbian
O Bisexual
O Something else
O Not sure
As far as you know, are any of your immediate family members, relatives, neighbors, co-workers, or close friends gay, lesbian, or bisexual?
O Yes
O No
In general, what do you consider yourself politically?
O Democrat
O Republican
O Independent
O Other, please specify:
In general, how would you describe your political views?
O Very liberal
O Liberal
O Middle-of-the-road
O Conservative
O Very conservative
O Other, please specify:

Who did you vote for in the 2016 Presidential Election?
O Clinton
O Trump
Other, please specify:
O Did not vote
$\leftarrow$
Do you typically work full-time, part-time, go to school, keep house, or something else?
(Check all that apply)
☐ Working full-time (35 hours or more)
☐ Working part-time
☐ Have a job, but not at work (due to illness, vacation, or strike)
☐ Unemployed, laid off, looking for work
Retired
☐ In school
☐ Keeping house
☐ Disabled
☐ Other, please specify:
$\leftarrow$
<u> </u>

How	satisfied or dissatisfied are you with your job?
0 \	'ery satisfied
0 5	satisfied
1 0	leither satisfied nor dissatisfied
0	Dissatisfied
0 /	'ery dissatisfied
Durin	g the average week, how many hours do you usually work, NOT including the
time	you travel to and from work? (In the box below, write the total hours worked
inclu	ling any second jobs.)
	Average total house per week
	Average total hours per week
How	Average total hours per week often do you attend religious services?
0 8	often do you attend religious services?
0 9	often do you attend religious services?
0 9	often do you attend religious services? Several times a week
0 s 0 c 0 h	often do you attend religious services? Several times a week Once a week Jearly every week
0 s 0 o 0 h 0 s	often do you attend religious services? several times a week once a week learly every week sbout once a month
0 S 0 O N 0 A 0 S 0 A	often do you attend religious services?  Eeveral times a week Once a week Bearly every week Shout once a month Several times a year

O Very much	
Quite a bit	
O Some	
O A little	
O None	
O Does not ap	oply, not religious or spiritual
o vou consid	er yourself to be Protestant, Catholic, Jewish, Muslim, or something
	er yourself to be Protestant, Catholic, Jewish, Muslim, or something
lse?	er yourself to be Protestant, Catholic, Jewish, Muslim, or something
else?  O Protestant	er yourself to be Protestant, Catholic, Jewish, Muslim, or something
O Protestant O Catholic	er yourself to be Protestant, Catholic, Jewish, Muslim, or something
Protestant Catholic Jewish	er yourself to be Protestant, Catholic, Jewish, Muslim, or something
O Protestant O Catholic O Jewish O Muslim	
O Protestant O Catholic O Jewish O Muslim O None (no re	ligion)
O Protestant O Catholic O Jewish O Muslim	ligion)
Protestant Catholic Jewish Muslim None (no re	ligion)
O Protestant O Catholic O Jewish O Muslim O None (no re	ligion)

How many times in the past 12 months have you:
Worked on a community project
Attended any public meeting in which there
was a discussion of town or school affairs
Attended a political meeting or rally
Attended any club or organizational meeting
(not including meetings
for work) Volunteered
Attended religious services (not including
weddings and funerals)
World one and that one are all brother and well bring in a constluct, and this are an
Would you say that your overall health and well-being is excellent, good, fair or poor?
O Excellent
O Good
O Fair
O P001
De como esta el constitución
Do you smoke cigarettes?
O Yes
O No

	All of the time	Most of the time	Some of the time	A little of the time	None of the time	
So sad nothing could theer you up	0	0	0	0	0	
Vervous	0	0	0	0	0	
Restless or fidgety	0	0	0	0	0	
Hopeless	0	0	0	0	0	
hat everything was in effort	0	0	0	0	0	
Vorthless	0	0	0	0	0	
					Ü	
ease use the space						

## Appendix C: NebrASKa Voices Enrollment Card

### Front:



### NebrASKa Voices Enrollment Card

We are offering an exciting opportunity to Nebraskans to make your voice heard through the NebrASKa Voices Panel. The attached FAQ document explains the panel in detail for your reference, but feel free to contact us as well with any questions or concerns.

Please use this card to let us know whether or not you would like to be a member of the NebrASKa Voices Panel. Return your completed card separately from your survey using the small, postage-paid envelope we have provided or by mailing it to:

Bureau of Sociological Research P.O. Box 880325 Lincoln, NE 68588-0325

If you have any questions, give us a call at 402-472-3672 or 1-800-480-4549 or email bosr@unl.edu.

## Back:

1.	Would you like to join the NebrASKa Voices Panel?						
	⊢O Yes						
	O No → Stop and return this card in the small envelope						
	$\downarrow$						
	Great! Please tell us a little about yourself, so we know how best to contact						
	you in the future. Be assured that your contact information will not be						
	disclosed or used for any purpose other than this panel.						
2.	What is your name?						
	First name: Last name:						
3.	What is your telephone number, including area code, which would be the best number for us to call?						
	Phone: () O N/A, no phone at this time						
4.	What is your email address?						
5.	What is the best way to contact you about future research studies?						
	O Mail						
	O Phone						
	O Email						



# Frequently Asked Questions (FAQs)

#### Q: Who can become a NebrASKa Voices Panel member?

Every year, the Bureau of Sociological Research (BOSR) at the University of Nebraska-Lincoln sends out the Nebraska Annual Social Indicators Survey (NASIS). This survey is sent to a representative sample of Nebraskans to learn about their opinion on a variety of topics and issues. The data collected help shape program and policy development in Nebraska. To ensure a random sample of Nebraskans, the adult aged 19 or older who has the next birthday after a designated date of the contacted household is invited to join the NebrASKa Voices Panel. BOSR does not currently accept spontaneous opt-in to the panel from individuals who are not contacted to take part in NASIS. This allows the panel to remain a random sample of Nebraskans.

#### Q: Why are my answers important to you?

Your answers are extremely important in helping University researchers and Nebraska policy makers make sound and informed decisions in key areas to improve the well-being of our people and communities. The impact of your participation can never be underestimated and we always would like to hear from you.

#### Q: How do I join your panel?

Simply return your completed card separately from your survey using the small, postage-paid envelope we have provided or by mailing it to:

Bureau of Sociological Research P.O. Box 880325 Lincoln, NE 68588-0325

#### Q: What are the benefits of joining and what should I expect as a member?

Panelists benefit by allowing their voices to be heard in research. BOSR will also keep panelists informed on results and outcomes of research in which the panel participated. Panelists are able to stay connected with the research taking place at the University of Nebraska through participation and communication.

After agreeing to join, panelists will receive a welcome letter to confirm their membership and a small token of our appreciation for joining the panel. BOSR will then connect with you at least twice a year to update contact information as needed and to keep you updated on the research that the panel has helped with.

You will be invited to participate in research projects as you are eligible. You can then choose whether or not you want to participate in any particular study. The panel is new, so we are not sure yet what the need will be for panel members to participate in research projects. As a result, we will start by allowing panelists to be eligible for up to three research opportunities a year. If demand is higher than what that cap will allow, we will reach out to you with any changes to this policy. We realize that your time is important, and will be respectful of that.

#### Q: If I join your panel, how often will I receive an invitation to participate in a survey?

BOSR will contact panel members who are eligible for certain studies. We will notify panel members by your preferred mode of communication whenever we can. Each panelist can be notified of up to three research opportunities a year. You can then choose whether or not you want to participate in any particular study.

«ID»

#### Q: In what kinds of studies might I be asked to participate?

Panelists may be asked to participate in studies from a variety of areas. In the past, panelists have been asked to participate in focus groups, complete surveys, and take part in research at the University's Center for Brain, Biology and Behavior (CB3).

BOSR only works with legitimate academic researchers, state and local government, and trustworthy local organizations. We will never try to sell you anything. In addition, BOSR will always strive to provide our panelists an appropriate user experience and will not field projects that in our professional opinion will result in a poor user experience for our panelists. Again, you always have the right to choose which studies you want or do not want to participate in.

#### Q: How long will these projects take me?

Each project is different. Some projects may take ten to fifteen minutes to complete. Others may include a onehour focus group, or require an hour at the Center for Brain, Biology and Behavior on campus. You will be told how long participation will take with each project we pass along to you. You can then use this information to determine whether or not you want to participate in each study.

#### Q: How will you protect my privacy and ensure confidentiality of my answers?

BOSR will never share your contact information with anyone outside of BOSR unless you have explicitly agreed to participate in an additional study where the researcher needs to communicate with you directly. Otherwise, BOSR will keep your contact information safely on our secure server.

BOSR will take all possible steps to protect your privacy. Your answers to any projects you participate in will be held in strict confidentiality and will be used only for research purposes. The results will be reported in aggregate form or as summary only, and will never be presented in a way that you can be identified individually.

#### Q: What if I do not want to answer your surveys or want to opt out of the panel in future?

Although your feedback is strongly encouraged and appreciated, participation in any of our future surveys is completely voluntary. If you change your mind, you may withdraw from the panel any time by simply informing us and we will remove you from the list. You can simply give us a call at 402-472-3672 or 1-800-480-4549 or email bosr@unl.edu. Our contact information can also be found on our website, bosr.unl.edu.

#### O: What is BOSR and what does it do?

BOSR is a university-affiliated, nonprofit academic survey organization directed by Dr. Jolene Smyth (jsmyth2@unl.edu) and Lindsey Witt-Swanson, Assistant Director (lwitt2@unl.edu) at the University of Nebraska-Lincoln. It was established in 1964 and has been helping researchers with their studies ever since.

As a university-affiliated, nonprofit academic survey organization, the Bureau of Sociological Research (BOSR) provides a range of research services for faculty, staff, administrators and students. BOSR actively works with UNL investigators on the design, implementation and completion of research projects. BOSR also provides research services for state, government and local organizations outside of the University. Information collected by BOSR is helpful for program evaluation, budgeting justifications, and planning purposes.

Our central administrative goal has always been to provide high quality research services to advance knowledge and to help improve social conditions. BOSR supports all aspects of social science research applications and strives to offer quality research services while adapting to new technologies.

# Appendix E: County Codes (All begin with "31")

001	Adams	077	Greeley	153	Sarpy
003	Antelope	079	Hall	155	Saunders
005	Arthur	081	Hamilton	157	Scotts Bluff
003	Banner	083	Harlan	159	Seward
009	Blaine	085	Hayes	161	Sheridan
011	Boone	087	Hitchcock	163	Sherman
013	Box Butte	089	Holt	165	Sioux
015	Boyd	003	Hooker	167	Stanton
017	Brown	093	Howard	169	Thayer
017	Buffalo	095	Jefferson	171	Thomas
019	Burt	093	Johnson	173	Thurston
021	Butler	099	Kearney	175	Valley
025	Cass	101	Keith	173	Washington
023	Cass	103	Keya Paha	179	Wayne
027	Chase	105	Kimball	181	Webster
029		103	Knox	183	Wheeler
031	Chevrone	107	Lancaster	185	York
	Cheyenne	111	Lincoln	100	TOIK
035	Clay Colfax	113			
037 039		115	Logan		
	Custor	117	Loup McPherson		
041 043	Custer Dakota	117	Madison		
			Merrick		
045	Dawes	121			
047	Dawson	123	Morrill		
049	Deuel	125	Nance		
051	Dixon	127	Nemaha		
053	Dodge	129	Nuckolls		
055	Douglas	131	Otoe		
057	Dundy	133	Pawnee		
059	Fillmore	135	Perkins		
061	Franklin	137	Phelps		
063	Frontier	139	Pierce		
065	Furnas	141	Platte		
067	Gage	143	Polk		
069	Garden	145	Red Willow		
071	Garfield	147	Richardson		
073	Gosper	149	Rock		
075	Grant	151	Saline		

Appendix F: 2020 Winter NASIS Variables and Descriptions

Variable	Description (Label)
ID	ID
NElive	Overall, how satisfied or dissatisfied are you with living in Nebraska?
NEdir	All in all, do you think things in Nebraska are generally headed in the right direction or the wrong direction?
USdir	All in all, do you think things in the country as a whole are generally headed in the right direction or the wrong direction?
born1	Were you born in Nebraska, another state, or a foreign country?
resi	Are you still living in the same residence as you were 2 years ago?
rurb	Do you live in a farm, in open country but not on a farm, or in a town or city?
live10m	How many years have you lived in this Nebraska county? (Please enter '0' if less than 1 year)
REC1	Which of the following best describes your interest or involvement in fishing?
REC2A	Have each of the following prevented you from fishing? I have no interest in fishing
REC2B	Have each of the following prevented you from fishing? I do not know how to fish
REC2C	Have each of the following prevented you from fishing? I do not have anyone to take me fishing
REC2D	Have each of the following prevented you from fishing? I do not have a place to go fishing
REC2E	Have each of the following prevented you from fishing? I do not have the equipment for fishing
REC2F	Have each of the following prevented you from fishing? I do not have time to fish
REC2G	Have each of the following prevented you from fishing? I do not like to eat fish
REC2H	Have each of the following prevented you from fishing? It is boring
REC2I	Have each of the following prevented you from fishing? My family and friends do not fish
REC2J	Have each of the following prevented you from fishing? Other, please specify:
REC2OTH	What other factor(s) prevented you from fishing?
REC3	Would you be interested in fishing if provided the opportunity?
REC4A	On how many days did you participate in the following recreational activities during 2019? (Please enter '0' if you did not): Fishing
REC4B	On how many days did you participate in the following recreational activities during 2019? (Please enter '0' if you did not): Ice fishing
REC4C	On how many days did you participate in the following recreational activities during 2019? (Please enter '0' if you did not): Hunting
REC4D	On how many days did you participate in the following recreational activities during 2019? (Please enter '0' if you did not): Shooting sports (trap, sporting clays, target)

REC4E	On how many days did you participate in the following recreational
	activities during 2019? (Please enter '0' if you did not): Camping (cabins,
	RV, tenting, back-packing)
REC4F	On how many days did you participate in the following recreational
	activities during 2019? (Please enter '0' if you did not): Wildlife viewing
	(bird, wildlife, photography)
REC4G	On how many days did you participate in the following recreational
	activities during 2019? (Please enter '0' if you did not): Bicycling (road,
	trail, mountain, stunt)
REC4H	On how many days did you participate in the following recreational
	activities during 2019? (Please enter '0' if you did not): Adventure sports
	(skate boarding, rock climbing, sky diving, scuba diving)
REC4I	On how many days did you participate in the following recreational
112011	activities during 2019? (Please enter '0' if you did not): Paddlesports
	(kayak, paddleboard, tanking)
REC4J	On how many days did you participate in the following recreational
INCO-5	activities during 2019? (Please enter '0' if you did not): Pleasure boating
	(jet skiing, water skiing)
REC4K	On how many days did you participate in the following recreational
REC4N	activities during 2019? (Please enter '0' if you did not): Winter sports
DECAL	(sledding, skiing, ice skating)
REC4L	On how many days did you participate in the following recreational
DE0 414	activities during 2019? (Please enter '0' if you did not): Swimming
REC4M	On how many days did you participate in the following recreational
	activities during 2019? (Please enter '0' if you did not): Hiking
REC5A	On how many days did you participate in the following recreational
	activities during 2019? (Please enter '0' if you did not): Photography
REC5B	On how many days did you participate in the following recreational
	activities during 2019? (Please enter '0' if you did not):
	Gardening/horticulture
REC5C	On how many days did you participate in the following recreational
	activities during 2019? (Please enter '0' if you did not):
	Sewing/quilting/knitting/scrapbooking
REC5D	On how many days did you participate in the following recreational
	activities during 2019? (Please enter '0' if you did not):
	Woodworking/metal working
REC5E	On how many days did you participate in the following recreational
	activities during 2019? (Please enter '0' if you did not): Art (painting,
	drawing, pottery, poetry)
REC5F	On how many days did you participate in the following recreational
	activities during 2019? (Please enter '0' if you did not): Cultural sites
	(museums, zoos, galleries)
REC5G	On how many days did you participate in the following recreational
	activities during 2019? (Please enter '0' if you did not): Driving
	(motorcycling, classic cars, touring)
REC5H	On how many days did you participate in the following recreational
	activities during 2019? (Please enter '0' if you did not): Watching
	TV/surfing the Internet/computer games
	1 - v/caming the internet computer games

	On how many days did you participate in the following recreational activities during 2019? (Please enter '0' if you did not): Foraging for wild
fı	ruits, edible plants, or mushrooms for personal consumption
	On how many days did you participate in the following recreatoinal
	activities during 2019? (Please enter '0' if you did not): Golf
	On how many days did you participate in the following recreatoinal
	activities during 2019? (Please enter '0' if you did not): Attending spectator
	sports (college, high school, professional)
	On how many days did you participate in the following recreational
	activities during 2019? (Please enter '0' if you did not): Coaching or
	vatching kids who are participating in group activities  On how many days did you participate in the following recreatoinal
	activities during 2019? (Please enter '0' if you did not): Participating in
	eam sports (basketball, volleyball, softball)
	On how many days did you participate in the following recreatoinal
	activities during 2019? (Please enter '0' if you did not): Recreational sports
	frisbee golf, teenis)
REC6F	On how many days did you participate in the following recreatoinal
	activities during 2019? (Please enter '0' if you did not): Fitness (walking,
	unning, weight lifting)
	On how many days did you participate in the following recreatoinal
	activities during 2019? (Please enter '0' if you did not): Other, specify:
	What other recreational activities did you participate in during 2019?
	How much do you trust or distrust the local and statewide news reported
	by your local Nebraska news media (newspaper, radio station, television
	station)?
	How much do you trust or distrust the news reported by national news
	nedia? How do you feel about the decision to expand Medicaid eligibility in
	Nebraska?
	How satisfied or dissatisfied are you with the quality of child care and
	education in the city or area where you live?
	Are you raising a child eight years old or younger that lives in this home?
	What is the age of your youngest child?
	Does this child have an identified disability?
	n a typical week, how often do you or any other family member read
	books with your child?
	Does your child attend child care or school?
	How much do you pay during a typical week for this child's care and/or
	education?
	How much do you pay during a typical week for this child's care and/or
	education?
	How much do you spend on a child care and education compared to each
	of the following expenses? Rent/house payment
	How much do you spend on a child care and education compared to each
	of the following expenses? Utilities

CHILD8C	How much do you spend on a child care and education compared to each of the following expenses? Food
CHILD8D	How much do you spend on a child care and education compared to each of the following expenses? Car payment(s)
CHILD8E	How much do you spend on a child care and education compared to each of the following expenses? Loans/student loans
CHILD8F	How much do you spend on a child care and education compared to each
	of the following expenses? Medical expenses
CHILD9A	Have you received help from each of the following supports so you could afford early childhood care and education expenses for this child? Unpaid employer leave following this child's birth
CHILD9B	Have you received help from each of the following supports so you could
OTHEBOB	afford early childhood care and education expenses for this child? Paid employer leave following this child's birth
CHILD9C	Have you received help from each of the following supports so you could
01112500	afford early childhood care and education expenses for this child? Employer pays portion/all of child care fees/tuition
CHILD9D	Have you received help from each of the following supports so you could
00	afford early childhood care and education expenses for this child? Child
	care subsidy (State-funded)
CHILD9E	Have you received help from each of the following supports so you could
	afford early childhood care and education expenses for this child? Child
	care tax-credit
CHILD9F	Have you received help from each of the following supports so you could
	afford early childhood care and education expenses for this child? Flexible
	spending account (to help pay for child care fees/tuition)
CHILD9G	Have you received help from each of the following supports so you could
	afford early childhood care and education expenses for this child? Paid
	time off when my child is ill and I need to stay home
CHILD9H	Have you received help from each of the following supports so you could afford early childhood care and education expenses for this child? Child
CLIII D40	care provided for free from a friend or relative
CHILD10	During a typical week, where does your child spend the most time during the daytime hours?
CHILD11A	How would you rate this setting for providing these aspects of your child's early care and education? Nutrition environment
CHILD11B	How would you rate this setting for providing these aspects of your child's early care and education? Teaching how to get along with others
CHILD11C	How would you rate this setting for providing these aspects of your child's
011125110	early care and education? Safety
CHILD11D	How would you rate this setting for providing these aspects of your child's
	early care and education? Nutrition
CHILD11E	How would you rate this setting for providing these aspects of your child's
	early care and education? Physical activity
CHILD11F	How would you rate this setting for providing these aspects of your child's
	early care and education? Discipline
CHILD11G	How would you rate this setting for providing these aspects of your child's
	early care and education? Teaching literacy: letters, sounds and words

CHILD11H How would you rate this setting for providing these	
early care and education? Teaching mathematics:	
problem-solving	Trainbers, counting, and
CHILD12 How much do the adults in this setting (teachers, or	caregivers
administrators) value your family's culture and bac	
CHILD13 How comfortable are you talking with your child's t	
your child's development and needs?	leachen earegiver about
CHILD14 Overall, how satisfied are you with the quality of ca	are and education that
your child receives?	are and cadeation that
CHILD15A Over the past three months, because of child care	issues, have you
experienced any of the following? Missed a full da	
CHILD15B Over the past three months, because of child care	
experienced any of the following? Been late for wo	
CHILD15C Over the past three months, because of child care	
experienced any of the following? Left work earlier	
CHILD15D Over the past three months, because of child care	
experienced any of the following? Been distracted	at work
CHILD15E Over the past three months, because of child care	issues, have you
experienced any of the following? Turned down a	job offer/promotion
CHILD15F Over the past three months, because of child care	issues, have you
experienced any of the following? Reduced your w	
CHILD16A From what sources do you get information about s	services for your child?
Pediatrician	
CHILD16B From what sources do you get information about s	services for your child?
Teacher/Child care provider	
CHILD16C From what sources do you get information about s	services for your child?
Family member	
CHILD16D From what sources do you get information about s	services for your child?
Friends and neighbors	
CHILD16E From what sources do you get information about s	services for your child?
Web searches	anning for your shild?
CHILD16F From what sources do you get information about s School	services for your child?
CHILD17A Which of these characteristics are the most import	tant for your child to be
ready for kindergarten? Please select the 5 you co	
Finishes tasks	p =
CHILD17B Which of these characteristics are the most import	tant for your child to be
ready for kindergarten? Please select the 5 you co	
Can count to 20 or more	•
CHILD17C Which of these characteristics are the most import	tant for your child to be
ready for kindergarten? Please select the 5 you co	
Takes turns and shares	·
CHILD17D Which of these characteristics are the most import	tant for your child to be
ready for kindergarten? Please select the 5 you co	onsider most important.
Has good problem-solving skills	
CHILD17E Which of these characteristics are the most import	
ready for kindergarten? Please select the 5 you co	onsider most important.
Is able to use pencils and paint brushes	

OLIII DAZE	NAME in a fill and a boundaries in a most in a section and for a second in the second
CHILD17F	Which of these characteristics are the most important for your child to be
	ready for kindergarten? Please select the 5 you consider most important.
	Is not disruptive of the class
CHILD17G	Which of these characteristics are the most important for your child to be
	ready for kindergarten? Please select the 5 you consider most important.
	Knows the English language
CHILD17H	Which of these characteristics are the most important for your child to be
	ready for kindergarten? Please select the 5 you consider most important.
	Is sensitive to other children's feelings
CHILD17I	Which of these characteristics are the most important for your child to be
	ready for kindergarten? Please select the 5 you consider most important.
	Sits still and pays attention
CHILD17J	Which of these characteristics are the most important for your child to be
	ready for kindergarten? Please select the 5 you consider most important.
	Knows most of the letters of the alphabet
CHILD17K	Which of these characteristics are the most important for your child to be
OTTLEBITAL	ready for kindergarten? Please select the 5 you consider most important.
	Can follow directions
CHILD17L	Which of these characteristics are the most important for your child to be
CHILDI7L	
	ready for kindergarten? Please select the 5 you consider most important.
CHILD17M	Identifies primarily colors and shapes
CHILDT/M	Which of these characteristics are the most important for your child to be
	ready for kindergarten? Please select the 5 you consider most important.
	Communicates needs, wants, and thoughts verbally in their home
	language
CHILD17N	Which of these characteristics are the most important for your child to be
	ready for kindergarten? Please select the 5 you consider most important.
	Writes own name
CHILD17O	Which of these characteristics are the most important for your child to be
	ready for kindergarten? Please select the 5 you consider most important.
	Read or pretends to read storybooks
CHILD18A	Did each of the following activities occur before your child started
	kindergarten? If your child has not attended kindergarten yet, please
	select 'N/A'. My child and I visited a kindergarten classrom
CHILD18B	Did each of the following activities occur before your child started
	kindergarten? If your child has not attended kindergarten yet, please
	select 'N/A'. A kindergarten teacher visited my child's preschool classroom
CHILD18C	Did each of the following activities occur before your child started
	kindergarten? If your child has not attended kindergarten yet, please
	select 'N/A'. There was a spring orientation about kindergarten for children
	and parents
CHILD18D	Did each of the following activities occur before your child started
	kindergarten? If your child has not attended kindergarten yet, please
	select 'N/A'. We had an individual meeting with school staff (teachers,
	principals, etc.) about kindergarten
CHII D40E	
CHILD18E	Did each of the following activities occur before your child started
	kindergarten? If your child has not attended kindergarten yet, please
1	select 'N/A'. We learned about expectations for kindergarten readiness

B_health1A	Please describe the availability of behavioral health (which includes mental health and/or substance use disorders) service options in your
B_health1B	local community for each of the following. Mental health Disorders  Please describe the availability of behavioral health (which includes mental health and/or substance use disorders) service options in your local community for each of the following. Substance Use Disorders
B_health1C	Please describe the availability of behavioral health (which includes mental health and/or substance use disorders) service options in your local community for each of the following. Crisis Response for Behavioral Health
B_health1D	Please describe the availability of behavioral health (which includes mental health and/or substance use disorders) service options in your local community for each of the following. Youth Specific Services for Behavioral Health
B_health8A_20	Have you ever used any of the following to find services for behavioral health treatment for yourself or someone close to you? Internet/yellow pages
B_health8B_20	Have you ever used any of the following to find services for behavioral health treatment for yourself or someone close to you? Community program or directory
B_health8C_20	Have you ever used any of the following to find services for behavioral health treatment for yourself or someone close to you? Family or friend
B_health8D_20	Have you ever used any of the following to find services for behavioral health treatment for yourself or someone close to you? Medical or health care provider
B_health8E_20	Have you ever used any of the following to find services for behavioral health treatment for yourself or someone close to you? Hospital
B_health8F_20	Have you ever used any of the following to find services for behavioral health treatment for yourself or someone close to you? Law enforcement/police
B_health8G_20	Have you ever used any of the following to find services for behavioral health treatment for yourself or someone close to you? Local Regional Behavioral Health Authority
B_health8H_20	Have you ever used any of the following to find services for behavioral health treatment for yourself or someone close to you? Network of Care
B_health8I_20	Have you ever used any of the following to find services for behavioral health treatment for yourself or someone close to you? Nebraska Family Helpline
B_health8J_20	Have you ever used any of the following to find services for behavioral health treatment for yourself or someone close to you? Other help or crisis line, please specify:
B_health8JOTH _20	Have you ever used any of the following to find services for behavioral health treatment for yourself or someone close to you? Other, please specify:
B_health8K_20	Have you ever used any of the following to find services for behavioral health treatment for yourself or someone close to you? Self-help/support group

B_health8L_20	Have you ever used any of the following to find services for behavioral health treatment for yourself or someone close to you? Insurance carrier
B_health8M_20	Have you ever used any of the following to find services for behavioral
	health treatment for yourself or someone close to you? Medicaid/Medicare
	Managed Care Organization
D hoolthON 20	
B_health8N_20	Have you ever used any of the following to find services for behavioral
	health treatment for yourself or someone close to you? Local behavioral
	health treatment provider/counselor
B_health8O_20	Have you ever used any of the following to find services for behavioral
	health treatment for yourself or someone close to you? School
B_health8P_20	Have you ever used any of the following to find services for behavioral
<u></u>	health treatment for yourself or someone close to you? Church member or
D 1 11 00 00	clergy
B_health8Q_20	Have you ever used any of the following to find services for behavioral
	health treatment for yourself or someone close to you? Tribal elder or
	official
B_health8R_20	Have you ever used any of the following to find services for behavioral
	health treatment for yourself or someone close to you? Other, please
	specify:
D hoolthopOTU	Have you ever used any of the following to find services for behavioral
B_health8ROTH	
_20	health treatment for yourself or someone close to you? Other, please
	specify:
B_health7A_20	If your or a family member were in need of behavioral health treatment,
	would you have any of the following as a payment option? Covered in full
	by private or group insurance
B_health7B_20	If your or a family member were in need of behavioral health treatment,
B_110411111 B_20	would you have any of the following as a payment option? Covered in part
D 1 1/1 70 00	by private or group insurance
B_health7C_20	If your or a family member were in need of behavioral health treatment,
	would you have any of the following as a payment option? Medicaid
B_health7D_20	If your or a family member were in need of behavioral health treatment,
	would you have any of the following as a payment option? Medicare
B_health7E_20	If your or a family member were in need of behavioral health treatment,
D_110411111	would you have any of the following as a payment option? SSI/SSDI
D hoolth7E 00	
B_health7F_20	If your or a family member were in need of behavioral health treatment,
	would you have any of the following as a payment option? Regional
	Behavioral Health Authority
B_health7G_20	If your or a family member were in need of behavioral health treatment,
	would you have any of the following as a payment option? Child welfare
B health7H 20	If your or a family member were in need of behavioral health treatment,
	would you have any of the following as a payment option? Veterans
	Administration
D hackby 00	
B_health7I_20	If your or a family member were in need of behavioral health treatment,
	would you have any of the following as a payment option? Other direct
	funeral funding
B_health7J_20	If your or a family member were in need of behavioral health treatment,
	would you have any of the following as a payment option? Other direct
	state funding
1	State randing

B_health7K_20	If your or a family member were in need of behavioral health treatment, would you have any of the following as a payment option? Private self-pay
B_health7L_20	If your or a family member were in need of behavioral health treatment, would you have any of the following as a payment option? Indian Health
D 1 11 -14 00	Services
B_health7M_20	If your or a family member were in need of behavioral health treatment, would you have any of the following as a payment option? Other, please specify:
B_health7OTH_ 20	If your or a family member were in need of behavioral health treatment, would you have any of the following as a payment option? Other, please specify:
COMM1A	How important are each of the following to you? Identifying as a member of your community
COMM1B	How important are each of the following to you? Being different from members of your community
COMM1C	How important are each of the following to you? Cooperating with members of your community
COMM1D	How important are each of the following to you? Helping other members of your community
COMM1E	How important are each of the following to you? Being independent rather than depending on other community members
COMM2	Which is the biggest obstacle standing in your way of participating in natural resource efforts within your community?
СОММЗА	How strongly do you agree or disagree that each of the following statements helps build your community's identity? Its plants and animals
СОММЗВ	How strongly do you agree or disagree that each of the following statements helps build your community's identity? Its culture
СОММЗС	How strongly do you agree or disagree that each of the following statements helps build your community's identity? Its geographic setting
COMM3D	How strongly do you agree or disagree that each of the following statements helps build your community's identity? Its history
СОММЗЕ	How strongly do you agree or disagree that each of the following statements helps build your community's identity? Its business
COMM4A	Do you try to help your community by combating the following natural resource challenges? Surface water quality
COMM4B	Do you try to help your community by combating the following natural resource challenges? Surface water quantity
COMM4C	Do you try to help your community by combating the following natural resource challenges? Soil erosion
COMM4D	Do you try to help your community by combating the following natural resource challenges? Non-native species
COMM4E	Do you try to help your community by combating the following natural resource challenges? Game species
COMM4F	Do you try to help your community by combating the following natural resource challenges? Endangered species
COMM4G	Do you try to help your community by combating the following natural resource challenges? Noxious weeds

COMM5A	Who should be responsible for managing the following natural resource challenges that affect your community? Surface water quality
COMM5B	Who should be responsible for managing the following natural resource
COMMOD	challenges that affect your community? Surface water quantity
COMM5C	Who should be responsible for managing the following natural resource
	challenges that affect your community? Soil erosion
COMM5D	Who should be responsible for managing the following natural resource
	challenges that affect your community? Non-native species
COMM5E	Who should be responsible for managing the following natural resource
	challenges that affect your community? Game species
COMM5F	Who should be responsible for managing the following natural resource
	challenges that affect your community? Endangered species
COMM5G	Who should be responsible for managing the following natural resource
	challenges that affect your community? Noxious weeds
LANGUAGE1	Please indicate your level of agreement or disagreement with each of the
	statements below. To be considered American, one should speak English.
LANGUAGE2	Please indicate your level of agreement or disagreement with each of the
	statements below. I would support the government spending additional
	money to provide better programs for linguistic-minority students in public
	schools.
LANGUAGE3	Please indicate your level of agreement or disagreement with each of the
	statements below. Parents of non- or limited-English-proficient students
	should be counseled to speak English with their children whenever
	possible.
LANGUAGE4	Please indicate your level of agreement or disagreement with each of the
	statements below. It is important the people in the US learn a language in
	addition to English.
LANGUAGE5	Please indicate your level of agreement or disagreement with each of the
	statements below. It is unreasonable to expect a regular- classroom
	teacher to teach a child who does not speak English.
LANGUAGE6	The rapid learning of English should be a priority for non-English-proficient
	or limited-English-proficient students even if it means they lose the ability
	to speak their native language.
LANGUAGE7	Please indicate your level of agreement or disagreement with each of the
	statements below. Local and state governments should require that all
	government business (including voting) be conducted only in English.
LANGUAGE8	Please indicate your level of agreement or disagreement with each of the
	statements below. Having a non- or limited-English-proficient student in
	the classroom is detrimental to the learning of the other students.
LANGUAGE9	Please indicate your level of agreement or disagreement with each of the
	statements below. Regular-classroom teachers should be required to
	receive pre-service or in-service training to be prepared to meet the needs
	of linguistic minorities.
LANGUAGE10	Please indicate your level of agreement or disagreement with each of the
	statements below. Most non- and limited-English proficient children are
	not motivated to learn English.
LANGUAGE11	Please indicate your level of agreement or disagreement with each of the
	statements below. At school, the learning of the English language by non-

	or limited-English-proficient children should take precedence over learning subject matter.
LANGUAGE12	Please indicate your level of agreement or disagreement with each of the statements below. English should be the official language of the United States.
LANGUAGE13	Please indicate your level of agreement or disagreement with each of the statements below. Non- and limited-English-proficient students often use unjustified claims of discrimination as an excuse for not doing well in school.
HEALTH1	Do you have health insurance
HEALTH2	What type of health insurance coverage do you have?
HEALTH2OTH	What type of health insurance coverage do you have? Other, please specify:
HEALTH3	In the past year, have you made any medical claims that were denied by your health insurance?
HEALTH4	In the past year, have you been surprised by any medical bills that you thought would be covered by your health insurance?
HEALTH5	What is the main reason that you do not have health insurance?
HEALTH5OTH	What is the main reason that you do not have health insurance? Other, please specify:
HEALTH6	Do you get physical exams or health check-ups at least once a year?
HEALTH7	What is the main reason that you did not get a physical exam in the past year? Other, please specify:
HEALTH7OTH	What is the main reason that you did not get a physical exam in the past year? - Other, please specify: - Text
HEALTH8	Do you have a family doctor or routine health care provider?
HEALTH9A	Are each of the following a reason for why you do not have a routine health care provider? Never needed a doctor
HEALTH9B	Are each of the following a reason for why you do not have a routine health care provider? No insurance covered providers in my area
HEALTH9C	Are each of the following a reason for why you do not have a routine health care provider? No preferred providers in my area
HEALTH9D	Are each of the following a reason for why you do not have a routine health care provider? No insurance
HEALTH9E	Are each of the following a reason for why you do not have a routine health care provider? Do not like primary care physician assigned
HEALTH9F	Are each of the following a reason for why you do not have a routine health care provider? Other, please specify:
HEALTH9OTH	Are each of the following a reason for why you do not have a routine health care provider? Other, please specify:
HEALTH10	Where do you go when you need to see a doctor about a non-emergency health problem or illness?
HEALTH10OTH	Where do you go when you need to see a doctor about a non-emergency health problem or illness? Other, please specify:
HEALTH11	Have you had any preventive health care exams, like a colonoscopy or mammogram, in the past 5 years?

HEALTH12	What is the main reason that you have not had a preventive exam in the
	past 5 years?
HEALTH12OTH	What is the main reason that you have not had a preventive exam in the past 5 years? Other, please specify:
HEALTH13	How concerned are you with being able to afford healthcare in the next 5 years?
HEALTH14	How concerned are you that young people today will be able to afford the
	healthcare they need as they grow older?
HEALTH15	How concerned are you that people living in rural areas of Nebraska will
	not be able to get access to the healthcare they need in the next ten years?
HEALTH16	Have you ever experienced any problems paying medical bills in the past
	year?
HEALTH17	Should Medicare be expanded to cover anyone who is age 55 or older?
HEALTH18	Should Medicare be available at standard rates to anyone who does not
	have employer covered health insurance?
HEALTH19	Should employer and private healthcare insurance be replaced by a
	universal Medicare type insurance provided to everyone?
HEALTH20	Have you ever felt that a healthcare provider treated you unfairly or did not
	respect you when you sought treatment or advice?
HEALTH21A	Do you feel each of the following was a reason for being treated unfairly or
	without respect by a healthcare provider? Age
HEALTH21B	Do you feel each of the following was a reason for being treated unfairly or without respect by a healthcare provider? Disability
HEALTH21C	
HEALTHZIC	Do you feel each of the following was a reason for being treated unfairly or without respect by a healthcare provider? Gender
HEALTH21D	Do you feel each of the following was a reason for being treated unfairly or
	without respect by a healthcare provider? Race
HEALTH21E	Do you feel each of the following was a reason for being treated unfairly or
	without respect by a healthcare provider? Religion
HEALTH21F	Do you feel each of the following was a reason for being treated unfairly or
	without respect by a healthcare provider? Sexual Orientation
HEALTH21G	Do you feel each of the following was a reason for being treated unfairly or
LIE AL TUO (OTLL	without respect by a healthcare provider? Other, please specify:
HEALTH21OTH	Do you feel each of the following was a reason for being treated unfairly or without respect by a healthcare provider? Other, please specify:
NEWS4	After reading the background information, how do you feel about
INEVV 54	Nebraska Medicaid expansion?
NEWS5	Please briefly describe the main reason why you feel the way you do
	about Nebraska Medicaid expansion?
ohom	Do you or some member of your household own your home outright,
	buying it, or renting?
ohom_ot	Do you or some member of your household own your home outright,
	buying it, or renting? Other, please specify:
home	Which of the following comes closest to the kind of housing unit you now
	live in?
home_ot	Which of the following comes closest to the kind of housing unit you now
	live in? Other, please specify:

marr	What is your current marital or relationship status?					
kids_18	How many children age 18 and younger live in your household?					
adults	Including yourself, how many adults age 19 and older live in your household?					
income_18	Please indicate the category that describes your total family income in the last 12 months.					
fs5	During the past 12 months, how much difficulty have you had paying your bills?					
fina	Overall, how satisfied or dissatisfied are you with your current financial situation?					
sexr_18	Are you:					
sexr_18_ot	Are you: Other, please specify:					
agyr	What year were you born?					
rzipcod	What is your zip code?					
hisp1	Do you consider yourself to be Hispanic or Latino/a?					
race_1	What race or races do you consider yourself to be? (Check all that apply) White (Caucasian)					
race_2	What race or races do you consider yourself to be? (Check all that apply) Black or African American					
race_3	What race or races do you consider yourself to be? (Check all that apply) Asian					
race_4	What race or races do you consider yourself to be? (Check all that apply) American Indian or Alaska Native					
race_5	What race or races do you consider yourself to be? (Check all that apply) Native Hawaiian or other Pacific Islander					
race_6	What race or races do you consider yourself to be? (Check all that apply) Other, please specify:					
race_ot	What race or races do you consider yourself to be? (Check all that apply) Other, please specify:					
degr	What is the highest degree you have attained?					
sexorien	Do you think of yourself as:					
lgbfriend	As far as you know, are any of your immediate family members, relatives, neighbors, co-workers, or close friends gay, lesbian, or bisexual?					
part	In general, what do you consider yourself politically?					
part_ot	In general, what do you consider yourself politically? Other, please specify:					
poli	In general, how would you describe your political views?					
poli_ot	In general, how would you describe your political views? Other, please specify:					
vote16	Who did you vote for in the 2016 Presidential Election?					
vote16_ot	Who did you vote for in the 2016 Presidential Election? Other, please specify:					
empl1_13	Do you typically work full-time, part-time, go to school, keep house, or something else? (Check all that apply): Working full-time (35 hours or more)					

empl2_13	Do you typically work full-time, part-time, go to school, keep house, or something else? (Check all that apply): Working part-time
empl3_13	Do you typically work full-time, part-time, go to school, keep house, or
. –	something else? (Check all that apply): Have a job, but not at work (due to
	illness, vacation, or strike)
empl4_13	Do you typically work full-time, part-time, go to school, keep house, or
ompri_10	something else? (Check all that apply): Unemployed, laid off, looking for
	work
empl5_13	Do you typically work full-time, part-time, go to school, keep house, or
emplo_13	
ama m IC 40	something else? (Check all that apply): Retired
empl6_13	Do you typically work full-time, part-time, go to school, keep house, or
I= 40	something else? (Check all that apply): In school
empl7_13	Do you typically work full-time, part-time, go to school, keep house, or
	something else? (Check all that apply): Keeping house
empl8_13	Do you typically work full-time, part-time, go to school, keep house, or
	something else? (Check all that apply): Disabled
empl9_13	Do you typically work full-time, part-time, go to school, keep house, or
	something else? (Check all that apply): Other, please specify:
empl_ot_13	Do you typically work full-time, part-time, go to school, keep house, or
-	something else? (Check all that apply): Other, please specify:
jsat	How satisfied or dissatisfied are you with your job?
whrs	During the average week, how many hours do you usually work, NOT
	including the time you travel to and from work? (In the box below, write the
	total hours worked including any second jobs)
ratt	How often do you attend religious services?
relginflu	In general, how much do your religious or spiritual beliefs influence your
	daily life?
relgaffil	Do you consider yourself to be Protestant, Catholic, Jewish, Muslim, or
	something else?
relgaffil_ot	Do you consider yourself to be Protestant, Catholic, Jewish, Muslim, or
	something else? Other, please specify:
IMG7_A	How many times in the past 12 months have you: Worked on a community
_	project
IMG7_B	How many times in the past 12 months have you: Attended any public
	meeting in which there was a discussion of town or school affairs
IMG7_C	How many times in the past 12 months have you: Attended a political
	meeting or rally
IMG7_D	How many times in the past 12 months have you: Attended any club or
ם_ זיטוטיו	
IMG7_E	organizational meeting (not including meetings for work)  How many times in the past 12 months have you: Volunteered
	·
IMG7_F	How many times in the past 12 months have you: Attended religious services (not including weddings and funerals)
scwell	Would you say that your overall health and well-being is excellent, good,
	fair or poor?
smoke	Do you smoke cigarettes?
sad_18	•
	1) liring the past 4 weeks (28 days), how much of the time did you teel. So
344_10	During the past 4 weeks (28 days), how much of the time did you feel: So sad nothing could cheer you up?

nerve_18	During the past 4 weeks (28 days), how much of the time did you feel: Nervous?
rest_18	During the past 4 weeks (28 days), how much of the time did you feel: Restless or fidgety?
hope_18	During the past 4 weeks (28 days), how much of the time did you feel: Hopeless?
effort_18	During the past 4 weeks (28 days), how much of the time did you feel: That everything was an effort?
worth_18	During the past 4 weeks (28 days), how much of the time did you feel: Worthless?
Comments	Please use the space below to provide any comments or feedback
EMPL	[recoded single category as in phone NASIS] Respondent's current employment status
Marr10m	Current marital or relationship status
home1	Which of the following comes closest to the kind of housing unit you now live in
ohom1	Do you or some member of your household own your home outright, buying it, or renting
fina1	Overall, how satisfied are you with your current financial situation
racecat	Race/ethnic category
Mode	Mode of response
ZIP	Zip code from sample file
FIPS	County
CONDITION	Experimental condition
AGE	Age
reg	NE DHHS regions
Hwat	age_grp
reg_wt	sex
NRwt	Final weight
WtNRHH	[USED FOR WEIGHTING] Within Household Selection Probability
age_grp	[USED FOR WEIGHTING] Region for weighting
sex	[USED FOR WEIGHTING] Nonresponse weight
age_grpHD	[USED FOR WEIGHTING] Combined sampling and nonresponse weight
sexHD	Age group
post_cat	Sex recoded into binary
SemiFinalWt	[USED FOR WEIGHTING] Age group after imputation
Rescale	[USED FOR WEIGHTING] Sex after imputation
Pwate	[USED FOR WEIGHTING] Poststratification weights
L	

# **Appendix G: Estimate of Sampling Error**

The 2020 Winter NASIS sample is a simple random sample of households in the state. Because the data were weighted to account for within household selection and population characteristics, the estimates of the sampling error are not straightforward. Table 4 presents margins of sampling error for some of the most likely sample sizes *not* taking the design effect from weighting into account. Exact margins of error for alternative specifications of sample size and reported percentages can be easily computed by using the following formula for the 95% confidence level:

Margin of error = 1.96 \* square root (p(1-p)/n)
p = the expected proportion selecting the answer
n = number of responses

Table 4. Approximate Margins of Error of Percentages by Selected Sample Size NOT Accounting for Design Effect (Expressed In Percentages)\*

	Full	75%	50%	33.3%	25%	10%
	Sample*	Sample	Sample	Sample	Sample	Sample
Reported Percentage	n=1584	n=1188	n=792	n=528	n=396	n=158
50	2.46%	2.84%	3.48%	4.26%	4.92%	7.80%
40 or 60	2.41%	2.79%	3.41%	4.18%	4.83%	7.64%
30 or 70	2.26%	2.61%	3.19%	3.91%	4.51%	7.15%
20 or 80	1.97%	2.27%	2.79%	3.41%	3.94%	6.24%
10 or 90	1.48%	1.71%	2.09%	2.56%	2.95%	4.68%
5 or 95	1.07%	1.24%	1.52%	1.86%	2.15%	3.40%

When accounting for design effects due to weighting, the adjusted sampling error will be increased as is shown when comparing Table 4 to Table 5 where the design effect is incorporated:

Margin of error = square root (deff) \* 1.96 \* square root (p(1-p)/n)

deff = design effects

p = the expected proportion selecting the answer

n = number of responses

Table 5. Approximate Margins of Error of Percentages by Selected Sample Size NOT Accounting for Design Effect (Expressed In Percentages)\*

	Full	75%	50%	33.3%	25%	10%
	Sample*	Sample	Sample	Sample	Sample	Sample
Reported Percentage	n=1584	n=1188	n=792	n=528	n=396	n=158
50	3.16%	3.65%	4.47%	5.47%	6.32%	10.00%
40 or 60	3.10%	3.57%	4.38%	5.36%	6.19%	9.80%
30 or 70	2.90%	3.34%	4.09%	5.01%	5.79%	9.17%
20 or 80	2.53%	2.92%	3.57%	4.38%	5.05%	8.00%
10 or 90	1.90%	2.19%	2.68%	3.28%	3.79%	6.00%
5 or 95	1.38%	1.59%	1.95%	2.38%	2.75%	4.36%

<sup>\* 95%</sup> confidence interval states that in 95 out of 100 samples drawn using the same sample size and design, the interval will contain the population value.

# **Appendix H: AAPOR Transparency Initiative Immediate Disclosure Items**

1. Who sponsored the research study.

#### Introduction

2. Who conducted the research study.

#### Introduction

3. If who conducted the study is different from the sponsor, the original sources of funding will also be disclosed.

#### Introduction

4. The exact wording and presentation of questions and response options whose results are reported. This includes preceding interviewer or respondent instructions and any preceding questions that might reasonably be expected to influence responses to the reported results.

### Appendix B

5. A definition of the population under study and its geographic location.

# Introduction/Sampling Design

6. Dates of data collection.

### **Data Collection Process**

7. A description of the sampling frame(s) and its coverage of the target population, including mention of any segment of the target population that is not covered by the design. This many include, for example, exclusion of Alaska and Hawaii in U.S. surveys; exclusion of specific provinces or rural areas in international surveys; and exclusion of non-panel members in panel surveys. If possible the estimated size of non-covered segments will be provided. If a size estimate cannot be provided, this will be explained. If no frame or list was utilized, this will be indicated.

### Sampling Design

8. The name of the sample supplier, if the sampling frame and/or the sample itself was provided by a third party.

#### Sampling Design

9. The methods used to recruit the panel or participants, if the sample was drawn from a pre-recruited panel or pool of respondents.

#### Not applicable to project

10. A description of the sample design, giving a clear indication of the method by which the respondents were selected, recruited, intercepted or otherwise contacted or encountered, along with any eligibility requirements and/or oversampling. If quotas were used, the variables defining the quotas will be reported. If a within-household selection procedure was used, this will be described. The description of the sampling frame and sample design will include sufficient detail to determine whether the respondents were selected using probability or non-probability methods.

### **Sampling Design**

11. Method(s) and mode(s) used to administer the survey (e.g., CATI, CAPI, ACASI, IVR, mail survey, web survey) and the language(s) offered.

#### Mode Selection/Data Collection Process

12. Sample sizes (by sampling frame if more than on was used) and a discussion of the precision of the findings. For probability samples, the estimates of sampling error will be reported, and the discussion will state whether or not the reported margins of sampling error or statistical analyses have been adjusted for the design effect due to weighting, clustering, or other factors. Disclosure requirements for non-probability samples are different because the precision of estimates from such samples is a model-based measure (rather than the average deviation from the population value over all possible samples). Reports of non-probability samples will only provide measures of precision if they are accompanied by a detailed description of how the underlying model was specified, its assumptions validated and the measure(s) calculated. To avoid confusion, it is best to avoid using the term "margin of error" or "margin of sampling error" in conjunction with non-probability samples.

# Sampling Design/Design Effects/Estimate of Sampling Error

13. A description of how the weights were calculated, including the variables used and the sources of weighting parameters, if weighted estimates are reported.

# **NASIS Sample Weights**

14. If the results reported are based on multiple samples or multiple modes, the preceding items will be disclosed for each.

# Not applicable to project

15. Contact for obtaining more information about the study.

Questions